

Government Gazette

OF

WESTERN AUSTRALIA

(Published by Authority at 3.30 p.m.)

(REGISTERED AT THE GENERAL POST OFFICE, PERTH, FOR TRANSMISSION BY POST AS A NEWSPAPER)

No. 102]

PERTH: WEDNESDAY, 22nd OCTOBER

[1969

Crown Law Department, Perth, 19th September, 1969.

THE undermentioned By-laws made under the provisions of the Local Government Act, 1960, and amended from time to time up to and including the 1st April, 1969, are reprinted as so amended pursuant to the Reprinting of Regulations Act, 1954 by authority of the Minister for Justice.

W. J. ROBINSON, Under Secretary for Law.

LOCAL GOVERNMENT ACT, 1960.

UNIFORM BUILDING BY-LAWS, 1965.

Published in the Government Gazette on the 15th October, 1965, and incorporating the amendments thereto published in the Government Gazette on the 11th March, 1966; the 18th January, 1967; the 14th June, 1967; the 23rd August, 1967; the 3rd October, 1967; the 26th February, 1968; the 19th March, 1968; the 7th May, 1968; the 13th August, 1968; the 9th December, 1968 and the 6th February, 1969; and reprinted pursuant to the Reprinting of Regulations Act, 1954.



Reprinted pursuant to the Reprinting of Regulations Act, 1954 by authority of the Minister for Justice, dated 18th September, 1969.

LOCAL GOVERNMENT ACT, 1960.

UNIFORM BUILDING BY-LAWS; 1965.

PART 1.

PRELIMINARY.

Division I.—Citation, Arrangement and Definitions.

Citation.

101. These by-laws may be cited as the Uniform Building By-laws, 1965.

Arrangement.

- 102. These by-laws are divided into Parts as follows:-
 - Part 1-Preliminary,
 - Division I.—Citation, Arrangement and Definitions.
 - Division II.—Administration.
 - Division III.—Applications for, and Granting of, Building Licenses.
 - Part 2—Site Requirements.
 - Part 3-Classification of Buildings by Occupancy.
 - Part 4—Types of Construction.
 - Part 5-Restriction on Building Height and Floor Areas.
 - Part 6—Fire Resisting Construction.
 - Part 7-Location and Fire Protection of Openings.
 - Part 8-Means of Egress and Internal Movement.
 - Part 9—Uniting of Buildings and Subdivision of Buildings by Fire Resisting Construction.
 - Part 10—Fire Protection Requirements for Class IX Occupancy.
 - Part 11-Room Sizes and Heights.
 - Part 12—Light and Ventilation.
 - Division I.—Special Requirements for Buildings of Certain Classes.
 - Division II.— General Provisions for Lighting and Ventilation.
 - Division III.—Mechanical Ventilation.
 - Division IV.—Light Courts.
 - Part 13-Projection beyond Street Alignment,
 - Part 14-Materials, Stresses and Load Factors.
 - Division 1.—Materials.
 - Division II.—Permissible Working Stresses.
 - Part 15-Dead and Live Loads.
 - Part 16-Precautions during Building Operations.
 - Part 17-Healthiness and Drainage of Site.
 - Part 18-Excavations and Retaining Walls.
 - Part 19-Foundations and Footings.
 - Part 20-Walls, Parapets and Partitions.
 - Division I.—General Provisions.
 - Division II.—Base Structures and Structural Members.
 - Division III.—External Bearing and Party Walls.
 - Division IV.—External Non-Bearing Walls.

Division V.—Cross Walls, Fire Walls and Internal Bearing Walls.

Division VI.—Internal Non-Bearing Walls, Partition Walls and Partitions.

Division VII.—Parapets.

Division VIII.—Damp Courses.

Division IX.—Existing Walls and Buildings.

Part 21-Floors.

Part 22-Roofs and Roof Structures.

Part 23—Chimneys, Fireplaces, Flue Pipes, etc.

Division I.—General Provisions.

Division II.—Chimneys Not Used for Trade Purposes.

Division III.—Factory Chimneys and Chimneys Used for Commercial Purposes.

Part 24-Structural Concrete and Steelwork.

Division I.—General Provisions.

Division II.—Reinforced Brick Masonry.

Division III.—Tests.

Part 25-Timber Frame Construction.

Part 26—Reinforced Concrete and Masonry Veneer Construction.

Part 27-Awnings and Sunblinds.

Part 28—Special Occupancy Requirements and Outbuildings.

Division I.—Special Occupancy Requirements.

Division II.—Outbuildings.

Part 29-Sanitation.

Part 30-Services and Equipment.

Part 31—Restoration of Buildings and Alteration to Existing Buildings.

Part 32-Ruinous and Dangerous Buildings.

Part 33-Enforcement and Penalties.

Appendix.

Schedule-Forms 1-9.

Definitions.

103. In these uniform building by-laws unless inconsistent with the context or subject matter, or some other meaning is clearly intended—

"adjoining occupier" means the occupier, or one of the occupiers, of land, buildings, storeys, or rooms adjoining those of the building owner;

"adjoining owner" means the owner, or one of the owners, of land, buildings, storeys, or rooms adjoining those of the building owner;

"advertising device" includes any sign, signboard, awning, blind, illuminated sign, hoarding, poster, or other means of advertisement:

"alteration" includes addition and extension and "alter" has a corresponding interpretation;

"approved" means approved by the Council;

"arcade" means a right-of-way or passage, whether open to the sky or not, on to which shops open on one or both sides;

"area" applied to a building means the superficies of a horizontal section thereof made at the point of its greatest surface inclusive of the external walls and of such portions of the party walls as belong to the building;

"attic" means any fioor area built wholly or partly in the roof of a building and an attic shall not be regarded as a storey if it is wholly contained within a roof pitched at the level of the ceiling of the storey next below the attic;

By-law 103.

Amended by G.G. 11/3/66, p. 693;
G.G. 14/6/67, p. 1597;
G.G. 26/2/68, p. 563;
G.G. 19/3/68, p. 763;
G.G. 7/5/68, p. 1309;
G.G. 9/12/68, p. 3585-6;
G.G. 6/2/69, p. 453.

- "base structure" means the structure below the level of the lowest floor which transmits the loads of the building to the footings;
- "builder" means the person employed to erect or construct any building or structure, or to demolish, alter or execute any work on a building or structure already erected, and includes the owner or occupier of the land upon which any such building or structure is or is intended to be erected or constructed, or other person for whom, or by whose order or under whose direction and control such alteration or work was done or is intended to be done, as the case may be;
- "building" means any structure or appurtenance thereto whether temporary or permanent and includes wall, water supply, and drainage;
- "business district" means an area or district set aside for business or commercial purposes under a zoning scheme of a municipality;
- "Chief Fire Officer" means Chief Officer as defined in section 4 of the Fire Brigades Act, 1942;
- "Council" means the municipal council in whose district a building is constructed or proposed to be constructed;
- "coverage" in relation to the proportion of a site that may be occupied by buildings, means the total area covered by all buildings on the land, when measured from the outer surface of their walls, plus the area of any projections beyond the walls, including overhanging eaves but, insofar only as they project more than 3 ft. horizontally from the wall;
- "cubical extent" applied to the measurements of a building means the space contained within the external surfaces of its walls and the upper surface of the floor of its lowest storey and the topmost ceiling or the level of the top of the roof plate when there is no ceiling;
- "dangerous material" means any substance liable to sudden explosion, inflammation or ignition, whether so liable inherently or by reason of contact with another material or other materials and the expression includes any corrosive substance;
- "dead load" of a building means the actual weight of all permanent structural and finishing work, including partition walls contained within the building;
- "duplex house" means a building comprising two dwellings, each being complete and self contained, the building being so designed as to give an external appearance of a single dwelling;
- "dwelling" means any building or portion of a building which is used or is intended, adapted, or designed for use for living purposes and is a self-contained unit;
- "fire doors," "fire windows" and "fire shutters" mean respectively, doors, windows and shutters constructed in conformity with Part 6 of these by-laws;
- "fire resistance rating" means the minimum period of time during which an element of a structure may be expected to function satisfactorily while subjected to the standard fire test provided for by by-law 601 of these by-laws;
- "flat" means that portion of a building used or intended, adapted or designed for use as a separate tenement in a building containing two or more such tenements;
- "floor area" means the aggregate superficial area of so many horizontal sections of a building as there are floors or storeys in that building and the horizontal section of each floor shall be made at the point of its greatest surface dimensions, inclusive of external walls and of such portions of the party walls as belong to the building and also of all verandah and balcony floors, covered ways and light courts;

- "footing" means the construction by which the weight of the building or structure is transferred to the foundations;
- "foundations" means the ground upon which the footing of a building or structure is constructed;
- "frontage" means the boundary line between a site and the street upon which that site abuts, and when the site abuts on more than one street, then the boundary line between the site and the street to which any building that may be erected thereon fronts. (For measurement of width of frontage see by-law 201 of these by-laws);
- "general residential zone" means that portion of a municipal district that has been declared as such by a Council acting pursuant to by-law 215 of these by-laws;
- "habitable room" includes every room in which any person sleeps, eats or carries on his usual domestic business or social vocations or avocations, but does not include laundries, bathrooms, water closet compartments, serving and storage pantries and closets, boiler rooms, cellars, corridors and similar spaces used neither frequently nor during extended periods;

"height"—

- (a) in relation to a building means the measurement taken from the permanent footpath level immediately in front of the centre of the face of the building to the level of the top of the eaves, parapet or flat roof whichever is the highest;
 - In the case of buildings of Classes I, IA and II Occupancy, the height shall be measured from the mean level of the ground immediately in front of the building;
- (b) in relation to a building when defined in terms of number of storeys means the number of storeys above the permanent footpath level, or, where there is a basement, above the basement;
- (c) in relation to storeys means the measurement taken from one floor to the floor above or in the case of the topmost storey, the measurement from floor to ceiling, but if there is no ceiling, the height shall be measured from the floor to the underside of the roof tie or, if there is no tie, to the level of half the vertical height of the rafters or other support of the roof;
- (d) in relation to a room means the measurement taken from the floor to the ceiling, or where there is no ceiling to the underside of the rafters measured at the lowest level of such rafter, or of the floor joists of the floor next above, except in the case of a building of Class I, IA, II, III or IV Occupancy, where the term means the measurement to the soffit of the lowest beam or other projection below the ceiling level;
- "high hazard occupancy" means any occupancy in which there are goods or materials liable to burn with extreme rapidity or from which poisonous fumes or explosions are likely to arise or occur in the event of fire;
- "incombustible" in relation to material means material which neither burns nor gives off inflammable vapours in sufficient quantities to ignite at a pilot flame when heated in the manner specified in the British Standard Specification being Item 40 of the Appendix;
- "inflammable liquid" means liquid petroleum, kerosene and any oll, liquid, spirit or similar liquid which will flash or emit an inflammable vapour at or below a temperature of 150 degrees Fahrenheit, Abel Close Test;
- "length of wall" in relation to requirements for wall thickness means the distance of any wall between the nearer faces of cross walls, external walls, or party walls bonded into such walls and constructed in accordance with these by-laws;

- "live load" means any load other than dead load and includes wind load:
- "masonry" means stone, brick, terra cotta block, solid or hollow concrete block or other similar building unit or a combination of any two or more of them laid up unit by unit and set in mortar:
- "metropolitan region" has the same meaning as it has in, and for the purposes of, the Town Planning and Development Act, 1928;
- "mezzanine floor" mean an intermediate floor constructed in any storey, in accordance with by-law 2107 of these by-laws;

"new building" includes-

- (a) any building erected after the date of commencement of these by-laws;
- (b) any building which has been taken down entirely or for more than one-half of its cubical extent, and has been re-erected or commenced to be re-erected, wholly or partially, whether on the same site or elsewhere, after the commencement of these by-laws; and
- (c) any space between walls or between buildings which is roofed or commenced to be roofed, after the commencement of these by-laws;
- "owner" includes any person in possession or receipt either of the whole or any part of the rents or profits of any land or tenement or in the occupation of any land or tenement otherwise than as a tenant from year to year, or for any less term, or as a tenant at will;
- "parapet" means that portion of any wall which is carried up above the line of junction with a roof or gutter;
- "partition" means a temporary or easily removable structure made of panelwork, wood framing, covered with metal, wood or plaster sheets or other similar material used for the subdivision of spaces within a building;
- "party structure" means any partition wall or floor required to have a fire resistance rating and used for the purpose of separating storeys or rooms in separate occupancies;

"plot ratio" means-

- (a) in the case of buildings of Classes I and IA Occupancy, the ratio of the gross total of floor areas to the area of land within the site boundaries, where the floor areas are measured from the outer faces of external walls or from the outer face of any portion of the building that projects beyond those walls, and include passages and amenities but not lifts, stairs, open patios, open terraces, open verandahs not wider than 8 ft. or areas used exclusively for the parking of wheeled vehicles;
- (aa) in the case of buildings of Class II Occupancy, the ratio of the gross total of floor areas to the area of land within the site boundaries, where the floor areas are measured from the outer faces of external walls or from the outer face of any portion of the building that projects beyond those walls, and include passages, amenities and access ways but not lifts, stairs, areas used exclusively for the parking of wheeled vehicles, either within the building or below the surface of the ground, finished with a flat roof of reinforced concrete, or open balconies, of not more than 6 ft. in depth, of which the longest, open side has no enclosure other than a balustrade of 3 ft. 6 in. in height and to which there is no access other than by way of the tenancy of which it forms an exclusive part;

- (b) in the case of buildings of Classes IV, V, VI, VII, VIII and IX Occupancy the ratio of the gross total of floor areas to the area of the land within the site boundaries, excluding lifts, toilets and amenities, stairs, external wall thicknesses, plant rooms and the gross area of any floor space in basements or ground floor areas used for the parking of wheeled vehicles including access to and from that space within the building; and
- (c) in the case of buildings of Class III Occupancy the plot ratio set out in paragraph (a) in cases where the building is being erected in a residential or residential flat area and the plot ratio set out in paragraph (b) in any other case;
- "pylon" means a sign supported on one or more piers or columns but not attached to a building;
- "qualified engineer" means a corporate member of the Institution of Engineers, Australia, or a corporate member of any other civil or structural institution or combination of them recognised by the Institution of Engineers, Australia, or any other engineer who possesses equivalent academic and professional qualifications;
- "reinforced concrete" means the concrete containing reinforcement embedded in such a manner that the two materials act together in resisting forces and complying with the requirements of by-law 1413 of these by-laws;
- "repair" means the reconstruction or renewal of any part of an existing building for the purpose of its maintenance but does not include alteration;
- "roadway" in relation to any street, road or way, means the whole space open for traffic, whether carriage traffic and foot traffic, or carriage or foot traffic only;
- "S.A.A. code or specification" means any specified code or specification issued by the Standards Association of Australia and mentioned in the Appendix;
- "set back line" means the line fixed by a by-law of the Council, under the authority of paragraph (26a) of section 433 of the Act, or by a town planning scheme, made under the Town Planning and Development Act, 1928, as the nearest point to a building line at which buildings, generally, or buildings of a specified class, may be built;
- "shop front" means such portion of the structure of a shop on the ground storey which abuts or faces a street, way, or arcade and includes the frame, glass doors and door frame, ingo and ingo floors, facing to piers or pilasters, fascia wall, between head of shop front frame and underneath of verandah or lintel over openings, and any signs or trade marks incorporated in the design of the shop front:
- "site" in relation to a building, includes the curtilage to or area of land around that building;
- "sprinklered building" means a building in which a sprinkler system has been installed as provided by by-law 3012 of these by-laws and "unsprinklered building" has the reverse meaning;
- "sprinkler system" means an automatic sprinkler installation conforming to the requirements of the Fire and Accident Underwriters' Association of Western Australia, covered by Item 23 of the Appendix;
- "square" in relation to the measurement of any area, means one hundred square feet;
- "storey" means the space or distance or portion of a building included between the underside of a concrete or fire-resisting floor or the floor joists of any other floor and

the underside of the concrete or fire-resiting floor or floor joists next above it, or the underside of the tie beam, or collar tie, or half the vertical height of the rafters above, as the case may be, but a gallery or mezzanine floor is not deemed to divide a wall or building into storeys;

- "ground storey" means that storey closest to the ground level in which the height of the celling above the level of the adjoining ground is greater than the distance from the level of that adjoining ground to the floor measured at the centre of the building frontage; but, for the purposes of Parts 2 and 30 of these by-laws, the expression does not include an unenclosed space beneath a building of Class II Occupancy, being a space that does not exceed 6 ft. 8 in. in height, under beams, and that is used as a parking area or to afford access to the building and for no other purpose;
- "basement or basement storey" means any storey of a building which is under the ground storey;
- "first storey" means that storey of a building which is next above the ground storey, the successive storeys above the first storey being the second storey, the third storey and so on to the topmost storey;
- "topmost storey" means the uppermost storey whether constructed partly in the roof or not;
- "street alignment" means the line of demarcation between any street or way or part thereof and any land abutting thereon;
- "the Act" means the Local Government Act, 1960; and the several words mentioned in section three of the Health Act, 1911, shall have the same meaning as is attached to them by that section;
- "the Appendix" means the Appendix to these by-laws;
- "the Surveyor" means building surveyor as defined by the Act;
- "'U' factor" means the number of British Thermal Units (B.T.Us.) per square foot, per hour, transmitted per degree Fahrenheit difference of temperature;

"Walls"-

- (a) "bearing wall" means a wall which supports any load in addition to its own weight;
- (b) "Cross wall" means an internal wall dividing party or external walls into distinct lengths;
- (c) "external wall" means an outer wall or vertical enclosure of a building not being a party wall;
- (d) "fire wall" means a wall which subdivides a building to resist the spread of fire;
- (e) "non-bearing wall" means a wall which supports no load other than its own weight;
- (f) "panel wall" means a non-bearing wall in frame construction built between columns or piers and wholly supported at each storey;
- (g) "partition wall" means an internal vertical structure used solely for the purpose of subdividing any storey of a building into sections and which supports no load other than its own weight;
- (h) "party wall" means a wall forming part of a building and used or constructed to be used in any part of its height or length for the separation of adjoining buildings;
- (i) "retaining wall" means a wall used to resist the lateral displacement of any material.

Division II.—Administration.

- 104. Fees.—The scale of fees, more particularly specified in Part 33 of these by-laws, are the fees to be paid by a builder in respect of any orders, licenses, matters and things required or permitted by the Council or by these by-laws.
- 105. Notices to Other Authorities.—(1) Every builder who intends to erect, construct or alter any building shall prior to the commencement of any work give notice of that intention to any authority, such as the Town Planning Board, the Licensing Court, the Water Supply, Sewerage and Drainage Department, the Public Works Department, the Western Australian Fire Brigades Board, the Public Health Department, the Factories and Shops Department and the power and light authority for the district, which may have power over the proposed building operations.
- (2) The Surveyor may refuse to issue a Building License under the provisions of Division III of this Part of these by-laws unless or until satisfied that the provisions of sub-bylaw (1) of this by-law have been complied with and that the approval of such of the authorities therein mentioned as may apply to the particular case has been obtained or may issue a Building License subject to compliance with the requirements of those authorities.
- 106. Powers of Surveyor to Enter and Inspect.—The Surveyor may at all reasonable times after receipt of the notice mentioned in by-law 113 of these by-laws, or upon learning of the commencement of building operations in his district and until thirty days after his receipt of notice of completion of the building operations, enter and inspect any site, building, erection, structure or work for the purpose of ascertaining whether the builder is complying or has complied with, or whether those building operations are exempt from, the provisions of these by-laws.
- 107. Service of Notices.—Any notice that in pursuance of these by-laws is to be given by the Council, the Surveyor or other officer of the Council—
 - (a) is deemed to be properly given if left on or affixed to the land, building, structure or premises to which the notice relates or at the place of residence or business of the person to whom that notice is to be given or if sent by registered letter directed to the address of residence or business of that person.
 - (b) is deemed to have been given or received when left as aforesaid, or when it would have reached its destination in due course of post; and
 - (c) may be signed by the Clerk or by the Surveyor.

By-law 108. Amended by G.G. 13/8/68, p. 2365.

- 108. Exemptions.—The following buildings and work are exempt from the provisions of these by-laws, that is to say—
 - (a) any building which is exempted by Statute;
 - (b) temporary offices and sheds used by builders, on or about the site of any building being erected, repaired, altered or reinstated, or used by contractors in carrying out works for any public body or corporation on or about the site of the work and used exclusively for the purpose of that building or work; but that exemption shall, however, continue only during the time occupied in completing the building or work, and in any case shall not exceed a period of six months, except by special permission of the Council;
 - (c) any building the plans of which were approved by the Surveyor prior to the date of these by-laws coming into operation if that building is completed in accordance with and subject to the provisions of any by-laws in force at the time of that approval;

- (d) minor repairs not involving-
 - (i) replacement, addition or alteration of structural members; and
 - (ii) the cutting or building up of any opening in any wall; and
- (e) a cabin or chalet outside the metropolitan region within the meaning of that region in the Town Planning and Development Act, 1928, to which the Local Government Model By-laws (Holiday Cabins and Chalets) No. 18. applies but only to the extent to which the by-laws mentioned modify those by-laws modify these by-laws.
- 109. Loading Notice Plate.—(1) On completion of any building of Class VI, VII, or VIII Occupancy, constructed pursuant to a permit granted under these by-laws, and before the occupation of any portion of that building, the owner shall affix in such conspicuous places on the walls thereof, as the Council may direct, not less than 3 ft. above the floor, permanently attached plates having ineffaceable characters in the following form, showing the safe live load for which the floor has been designed.

FORM-LOADING NOTICE.

SAFE FLOOR LOAD.

Pounds per Square Foot Uniformly Distributed.

- (2) The minimum height of letters on a Loading Notice Plate shall be 1 inch in the upper two lines and 1/2 inch in the remaining
- 110. Change of Class.—Any builder or building owner who contemplates changing or converting a building of one class into a building of another class, or using a building of one class as a building of another class, whether in that change any building operations are intended or not, shall first give notice in writing to the Surveyor of his intention, and shall subject to the provisions of Part 31 of these by-laws (Restoration of Buildings and Alteration to Existing Buildings) comply with all conditions prescribed for the other class contemplated.
- 111. Certificate of Occupancy.—(1) Before a building license is issued for any building of Class I, IA or II Occupancy the building owner shall lodge with the Surveyor a certificate of occupancy in one of the forms 2-6 set out in the schedule to these by-laws, and the p. 3592. certificate of occupancy shall be signed by the building owner.
- A building owner shall not, without the prior approval of the Council in writing, permit or allow a building to be occupied otherwise than in accordance with the certificate of occupancy lodged with the surveyor pursuant to sub-bylaw (1) of this by-law prior to the issue of the building license for the building, irrespective of whether that building owner was the person who lodged that certificate of occupancy.
- 112. Plans of Buildings may be Inspected with the Owner's Consent.—The owner or mortgagee of any building or any person authorised in writing by the owner or mortgagee shall be permitted to inspect the plans of that building during office hours.

Division III.—Applications for and Granting of Building Licenses.

Application.—Every builder intending to erect or construct any building or alter, add to, repair or underpin, demolish or remove any building shall before commencing to erect, construct, alter, add to, repair or underpin, demolish or remove that building, make written application to the Council at the Office of the Surveyor for approval by means of Form 1 in the schedule to these by-laws, and deposit with the Surveyor all necessary drawings, specifications, and other information as required by by-law 114 of these by-laws; and the approval of the Council shall be indicated by the issue of a license, as set out in form 7 or 8 in the schedule to these by-laws.

By-law 114, Amended by G.G. 18/1/67, p. 77.

- 114. Drawings, etc., to be Submitted.—(1) Every builder making application for a building license shall deposit with the Surveyor—
 - (a) two complete sets of drawings (to a scale of not less than 1 in. to every 8 ft.) showing a plan of every storey, at least two elevations of external fronts and one or more sections, transverse or longitudinal, showing the heights of the storeys, depths of foundations, underpinning, levels of the ground, the construction of the walls, floors and roofs, all clearly figured and dimensioned thereon in feet and inches together with any other information that the Surveyor may require;
 - (b) a block and drainage plan (to a scale of not less than 1 in. to every 40 ft.) showing street names, lot number and title reference of the proposed site with the north point; the size and shape of the block of land on which it is proposed to erect, alter or add to the building, alteration or additions, the dimensioned position of proposed new and existing buildings on the site; the relative levels of the site with respect to the street or way adjoining; the position and size of any existing sewers and existing stormwater drains, and the position of street trees, if any, between the site and the roadway;
 - (c) two copies of specifications describing materials to be used in the construction and where not indicated on the drawings, the sizes thereof together with all other information not shown on the drawings, which is necessary to show that the building will, if constructed in accordance with the specifications comply with the provisions of these by-laws;
 - (d) when required by the Surveyor, a complete set of detailed calculations of the stresses and detailed drawings covering the structural members:
 - (e) a statement in writing, in accordance with Form 1A in the schedule to these by-laws, signed by the building owner setting out the purpose for which the building and lands are intended to be used, and, if particular parts of the building and lands are intended to be used, as distinct from other parts, and for purposes different from those for which another part is intended to be used, setting forth the purpose or purposes for which each part is to be used; and
 - (f) an estimate of the cost of the proposed construction and when so required by the Surveyor the name, and address of the registered architect or qualified engineer, or both under whose supervision the construction is to be carried out.
- (2) The drawings referred to in sub-bylaw (1) of this by-law shall be in ink on drawing paper or tracing cloth, or shall be approved duplicate prints and shall not in any case be less in size than 16 in. long by 13 in. wide.
- (3) Any new work shall be clearly delineated on the drawings as distinct from existing work, by means of colouring or other suitable means
- 115. Information to Accompany Permit to Pull Down or Remove.
 —Every application for a permit to demolish or remove a building shall be accompanied by particulars of the location of the building and such other information as the Council may require and, in

the case of an application for a permit to remove a building for re-erection within the boundary of a district of a municipality by—

- (a) complete plans and specifications of the building, including all proposed alterations and additions as would be required by these by-laws in the case of a new building; and
- (b) a statement showing the purposes for which-
 - (i) the building has been used; and
 - (ii) the building is proposed to be used.
- 116. Copies for Record.—One copy of any drawing, plan, statement, specification or calculation shall remain in the office of the Building Surveyor as a permanent record.
- 117. Commencement of Work.—A builder shall not commence to erect, construct, alter, add to or underpin, demolish or remove any building until the Surveyor has signified his approval to the drawings and specifications of that building by stamping the drawings and specifications with the official stamp showing the number of the application and the date of his approval and by subscribing his signature, and until the builder has obtained a license or special license in the Form 7 or 8 in the schedule to these by-laws and has paid the prescribed fees assessed by the Surveyor.
- 118. Examination of Drawings, etc.—(1) The Surveyor shall examine all drawings, and specifications deposited with him, but if any such drawings or specifications are, in the Surveyor's opinion, not in conformity with the requirements of Division III of this Part of these by-laws or not clear or not easily legible, or do not contain sufficient information, he may, within 14 days of their deposit with him, return them to the builder for amendment, and in that case the drawings and specifications shall be considered as not having been deposited with the Surveyor until re-submitted by the builder.
- (2) When the Surveyor signifies his disapproval of any drawings or specifications, notice of the disapproval shall be given in writing to the builder and the reasons for the disapproval shall be stated in the notice.
- 119. Issue of License.—(1) When the Council has given its approval to and the Surveyor has stamped and signed the drawings and specifications, and after the payment by the builder of the prescribed fees, a license in the form of Form 7 in the Schedule to these by-laws shall be issued by the Surveyor.
- (2) The license referred to in sub-bylaw (1) of this by-law is void if the work covered by the license (of the building) is not substantially commenced within one year of the date of issue of the license; but at any time after the expiry of one year the approval of the Council to the drawings and specifications previously approved for such building may, if in conformity with the building by-laws, be again obtained with or without the payment of any further fees and the lodging of such further drawings and specifications as the Council may at its discretion require.
- 120. Departure from Drawings.—No variation from or alteration of approved plans and specifications shall be made by any builder without the consent of the Surveyor in writing having been first obtained, and any alteration or departure from the approved drawings and specifications shall, on the consent of the Surveyor therefor being notified, be drawn, described, and endorsed on and in the drawings and specifications.
- 121. Preliminary Plans and Provisional Approvals.—(1) Notwithstanding anything contained in this Part any person having paid the fees prescribed in Part 33 of these by-laws may submit to the Surveyor preliminary plans and specifications of any building proposed to be constructed, accompanied by the written consent of the owner of the site of the proposed building to the lodging of those plans and specifications for examination and report as to whether such proposal is capable of being executed in conformity with these by-laws.

By-law 121. Amended by G.G. 18/1/67, p. 77-8.

- (2) Without limiting the operation of sub-bylaw (1) of this by-law a person may apply to the Council for its provisional approval of a proposed building, by lodging, with his application, preliminary plans, elevations and sections of the proposed building, together with such concise specifications or descriptions as the Council may require to satisfy itself as to the nature of the building and its intended use.
- (3) The Council may, after considering the report of the Surveyor on an application made pursuant to sub-bylaw (2) of this by-law, give its provisional approval for the construction of the proposed building, if, when constructed, it would conform to these by-laws as they then exist; and the provisional approval shall remain in force, where the cost of the proposed building exceeds \$100,000, for a period of 12 months and, in every other case, for a period of six months, from the date on which it is given.
- (4) A provisional approval given pursuant to this by-law has the effect, notwithstanding any provision of these by-laws, other than of by-law 119, to the contrary, of enabling the person to whom it is given, during the period that it is in force, to procure the issue of a license for the commencement of work on the proposed building, if the final plans and specifications are in conformity with the provisional approval.
- 122. Buildings Constructed Contrary to these By-laws.—Where any building, work or structure is constructed in breach of any provision of these by-laws, the Council may give notice to the owner or builder requiring him, within a period specified therein, to bring that building, work or structure into conformity with the provisions of these by-laws and the approved plans and specifications, and should the owner or builder fail to comply with the requirements of that notice within the time specified, or show good and sufficient reason for not so doing, the Council may order the building work or structure to be demolished, or removed, within a specified period.

By-law 123. Added by G.G. 14/6/67, p. 1598.

- 123. Buildings Left Incomplete.—(1) Where a license that has been issued under the provisions of sub-bylaw (1) of by-law 119 of these by-laws becomes void under the provisions of sub-bylaw (2) of that by-law or where a building has been partly erected and left incomplete, the Council may, at any time after a period of twenty-four months from the date of issue of the license, give notice to the owner or builder of the uncompleted building requiring him, within a period specified in the notice, to show cause why the building should not be demolished and removed.
- (2) If, within the period specified, the owner or builder fails to comply with the requirements of that notice, or fails to show good or sufficient cause why the building should not be demolished and removed, the Council or any person authorised by the Council, may demolish and remove the building.

PART 2.

SITE REQUIREMENTS.

By-law 201. Amended by G.G. 6/2/69, p. 454.

- 201. Interpretations.—(1) In and for the purposes of these by-
 - (a) the width of the frontage of any land is deemed to be the distance measured in a horizontal plane at right angles to one of the boundaries of the side of the land from its intersection with the alignment of the street to the opposite boundary of the land or a prolongation of the boundary and in the event of the side boundaries of the land not being parallel, the average of the distances so measured is the width of the frontage;

- (b) where a corner of an allotment at the junction or intersection of any streets has been truncated-
 - (i) the width of the frontage shall be measured from a point at the intersection of the prolongations of the side and front boundaries of the allotment; and
 - (ii) the area shall be calculated as if the land thereby excised were portion of the allotment;

and

- (c) wherever a minimum distance is provided by these by-laws, that distance shall be measured horizontally from the boundary to the outermost projection from the exterior wall; but where a chimney back, not more than 5ft. 6in. in width is projection than 5ft. 6in. in width is projecting, the extent of the projection shall be determined by the horizontal distance by which the projection exceeds 14 in.
- (2) In and for the purposes of this Part of these by-laws, the length of a wall means its total length measured as if it were continuous in one plane, irrespective of any projection or set back between the exterior faces of outside walls of the building, but—
 - (a) the length of a portion of the wall containing windows of habitable rooms may be measured independently from the portion of the wall not containing those windows; and
 - (b) a setback with a minimum width of 6ft, and depth of 5 ft. or more from the face of the wall, allows the wall on either side of the setback to be measured independently.
- 202. Distance from Street Alignments in Residential Districts .-(1) A person shall not erect or construct a building or an addition to any building, in a residential district, so that the building or the addition to a building-

By-law 202. Amended by G.G. 26/2/68, p. 563.

- (a) is between the street alignment of the site and the building line fixed by the Council, by by-law, for that particular street or that part of the street; or
- (b) is, where a building line has not been fixed by the Council, within 25ft. of the street alignment that it is to face or is, where the site has a frontage to more than one street, within 25 ft. or such lesser distance as the Council may fix, of the other street alignment or alignments.
- (2) A building line when fixed by the Council, by by-law, shall be clearly marked upon a plan, together with the street alignment, or shall be clearly described in the resolution of the Council pursuant to which the by-law is made; and that plan or resolution shall be open for examination or perusal by the public, free of charge, during the business hours of the Council.
- (3) A swimming pool is not a building for the purposes of this by-law, if no part of it is more than 2 ft. above the natural surface surrounding it.
- (4) Where the Council is satisfied that a substantial natural impediment on the site renders it impracticable to erect or construct a building or an addition to a building in a position that conforms to the provisions of sub-bylaw (1) of this by-law and that, not-withstanding those provisions, it is reasonable in the circumstances that the erection or construction should be permitted, the Council may authorise the erection or construction of the building or addition in a position on the site that is nearer to the street alignment than is provided by that sub-bylaw.
- General Site Restrictions applying to Buildings of Class I, By-law 203. IA, II or III Occupancy—(1) A person shall not construct or erect
 - r III Occupancy—(1) A person shall not construct or erect— Amended by G.G. 9/12/68, any building of Class I, IA, II or III Occupancy on any site p. 3586. whereon there exists, or there is in the course of erection, or it is proposed to erect, any other building of any of

those classes, unless the site is then subdivided into a separate site or sites satisfying the provisions of the Town Planning and Development Act, 1928, and of this Part, with regard to any existing and any intended building, or unless the Council approves of the erection of an additional building on an application that provides for the demolition of an existing building;

- (b) any building of any kind on any space or part of any space existing between a building of Class I, IA, II, or III Occupancy and the frontage of its site unless—
 - (i) the building to be erected is an addition to or an extension of the existing building; or
 - (ii) the land or part of the land contained in the space between the existing building and the frontage of its site is comprised in a certificate of title other than that relating to the land on which the existing building is erected;
- (c) any building of Class I, IA or III Occupancy so that any part of the building is closer than two feet six inches to a site boundary; or
- (d) any outbuilding which does not comply with the provisions of Part 28 of these by-laws.
- (2) The provisions of paragraph (a) of sub-by-law (1) of this by-law do not apply to land outside—
 - (a) the Metropolitan Region, as constituted by the Town Planing Act. 1928;
 - (b) the municipal district of a town; or
 - (c) the boundaries of a townsite.
- (3) **Dispersed Buildings.**—The restriction imposed by paragraph (a) of sub-by-law (1) of this by-law does not apply to any building on an area which the Council has set aside, under a Town Planning Scheme or Zoning By-law, as a special area for—
 - (a) motels or buildings of a similar nature; or
 - (b) buildings of a recreational and holiday facility nature.
- (4) Notwithstanding the provisions of sub-bylaws (1) and (2) of this by-law, a person may erect, two dwellings of Class I Occupancy, on a site within the Metropolitan Region, as constituted by the Town Planning Act, 1928, if—
 - (a) the area of the site is not less than $2\frac{1}{2}$ acres;
 - (b) both dwellings will be erected in a position that complies with all other provisions of these by-laws relating to site requirements in respect of separate sites; and
 - (c) the Council is of the opinion that, in the circumstances of each case, the erection of two dwellings on the site should be permitted.
- By-law 204. Amended by G.G. 26/2/68, p. 563; G.G. 9/12/68, p. 3586-7, G.G. 6/2/69, p. 454.
- 204. Site Restrictions for Buildings of Class I and IA Occupancy.
 —(1) A person shall not erect a building of Class I or IA Occupancy—
 - (a) on any site having an area, in the case of a single occupancy dwelling, of less than 6,000 square feet or a frontage of less than 49 ft. 6 in., and, in the case of a dwelling of Class IA Occupancy, an area of less than 9,801 square feet or a frontage of less than 66 ft., except as provided by by-law 209 (3) of these by-laws;
 - (b) so that a wall of the building is less than 25 ft. from the rear boundary of the site or,
 - (i) in the case of a single storey building, so that a wall is less than 3 ft. from any other boundary, except a street boundary, or less than the distance prescribed by by-law 2510 of these by-laws, where the

- wall does not exceed 50 ft. in length, or, where the wall exceeds that length, less than 3 ft. plus 1 ft. for every 10 ft. or part thereof by which the wall exceeds 50 ft.; or
- (ii) in the case of a building comprising two or more storeys, so that a wall is less than 8 ft. from any other boundary, except a street boundary; or
- (iii) in the case of a building of which a portion is onestoreyed and a portion is two-storeyed, so that the respective portions conform to subparagraph (i) or (ii) of this paragraph, which ever applies, and so that no wall of the two-storeyed portion is within 8 ft. of a boundary other than a street boundary;
- (c) having outbuildings which do not comply with by-law 2510 and Part 28 of these by-laws;
- (d) that, together with any buildings appurtenant thereto, is of a total gross area that—
 - (i) in the case of a dwelling of one storey, exceeds a plot ratio of .33 ($\frac{1}{3}$);
 - (ii) in the case of a dwelling of two or more storeys, exceeds a plot ratio of .4;
 - (iii) in any case, exceeds a site coverage of .4; or
 - (iv) in any case, exceeds a maximum coverage prescribed under the provisions of sub-bylaw (4) of by-law 502 of these by-laws;
- (e) in such a position as to prevent reasonable access, to the rear of the dwelling, by a drive-way of at least eight feet in width, unless provision is made in the building itself, for a garage; or
- (f) without providing space, behind the building line, for the parking or standing of one motor vehicle or, in the case of a dwelling of Class IA Occupancy, one motor vehicle for each unit, either in the form of a garage or carport complying with these by-laws or of any other space.
- (2) For the purposes of this by-law, the area occupied by a building includes any areas occupied by out-buildings, but not unroofed terraces.
- (3) Notwithstanding the provisions of sub-bylaw (1) of this bylaw— $\,$
 - (a) a dwelling of Class I Occupancy may be erected on any site of which the subdivision whereby the site was created has been approved by the Town Planning Board under the provisions of the Town Planning and Development Act, 1928 (as amended), or by the Minister on appeal to him under section 26 of that Act; and
 - (b) where an area has been zoned by the local authority as an area for the provision of accommodation for pensioners, a dwelling of Class IA Occupancy may be erected on a site, in that area, of not less than 6,000 sq. ft.; but that duplex house shall be used for the accommodation of pensioners only and then, for not more than two in any one dwelling comprised in the duplex house; or
 - (c) where a dwelling of Class I Occupancy is to be erected on a site that has a frontage to each of two intersecting streets, then, if the dwelling is to be so sited that—
 - (i) the prolongation of its front, in either direction, will meet the boundary of one of those streets; and
 - (ii) not less than 1500 sq. ft. of open space will be provided at its rear,

the Council may permit the construction of a wall of the dwelling within 25 ft. of a rear boundary of the site.

- 205. Site Requirements for Buildings of Class II—Residential Flat Buildings.—(1) A person erecting a building of Class II Occupancy shall erect it so that—
 - (a) in the case of a building having its respective walls parallel to the side and rear boundaries of a site, the distance of any wall or any appurtenances other than eaves from its nearest boundary is not less than that prescribed in the Table to this by-law for buildings of the number of storeys indicated in each case;

TABLE 205 (A).

	Number	of Sto	reys		ice from indary
				Feet	Inches
1 to 3				 10	0
4	l			 13	4
£	.			 16	8
€	3			 20	0
ŗ	7			 23	4
8	3			 26	8
9			••••	 30	0
10)		• • • • •	 33	4
over 10)		•	 35	0

- (b) in the case of a building having any wall or any appurtenances other than eaves not parallel to the boundary of the site nearest to it,
 - (i) the average distance of the wall from that boundary is not less than; or
 - (ii) the centre point of a straight line drawn from the foremost to the rearmost point of the building on that nearest site is not less than; or
 - (iii) no portion of the building projects beyond the line mentioned in subparagraph (ii) of this paragraph or is (with a minimum of 10 ft.) less than half,

the distance prescribed by paragraph (a) of this by-law, from that boundary;

- (c) except where adequate mechanical drying apparatus is provided to the satisfaction of the surveyor there is a drying area of at least 400 sq. ft, located at the side or rear of the building, for each laundry in the building;
- (d) any external walls facing each other and containing windows to habitable rooms are not less than 20 ft. apart;
- (e) the width of any court or area, having a depth of more than 20 ft. and walls fronting from its opposite sides, is at least equal to its depth;
- (f) any window of a habitable room does not face into an enclosed court;
- (g) no part of the building is within 25 ft. of any street alignment;
- (h) spaces are provided to the satisfaction of the Council for the exclusive use of the occupiers, behind the building line or setback line or (if none) at least 25 ft. from the street alignment, for the parking or standing of motor vehicles, on the basis of 13 vehicles per flat; and
- (i) sufficient open space is provided for vehicles to be turned about, on the site, without the necessity of their entering the street when being driven in reverse.
- (2) The Council may prescribe frontages for flats, but a residential flat building shall not be erected on a site with a frontage of less than 66 ft.

(3) The Council may by by-laws prescribe plot ratios and site coverage not exceeding those set out in the following Table, and in the case of single person flats may so prescribe densities not exceeding 120 per acre.

TABLE 205 (B).

Percentage	of				
Site Covera	ge				Plot Ratio
33					1
$27\frac{1}{2}$			•	• • • •	1.1
25					1.2
20		• • • •			1.25
$16\frac{1}{2}$			••••	• • • •	1.33

In the case of single person flats the plot ratio indicated above shall not apply where the number of flats involved does not exceed 120 to the acre.

206. Site Restrictions Applying to Buildings of Class III.—Residential Buildings—(1) Where the zoning by-laws of a Council permit the erection of buildings of Class III Occupancy in residential flat areas, those buildings shall comply with the provisions of by-law 205. the erection of buildings of Class III Occupancy in residential flat areas, those buildings shall comply with the provisions of by-law 205 of these by-laws.

- (2) Any residential club or hotel in a business or other area zoned for commercial or similar purposes shall be constructed so that it occupies not more than 66 per cent. of the total area of the site, which has a frontage to one street, 75 per cent. where there is a frontage to two streets, and 80 per cent. where there is a frontage to three streets.
- (3) Notwithstanding the provisions of sub-bylaw (2) of this bylaw, the whole of the site may be occupied by the ground floor or by the ground floor and first floor of a building such as is mentioned in that sub-bylaw, if-
 - (a) no part of that or those floors is used for sleeping accommodation;
 - (b) adequate natural or artificial means of ventilation approved by the Surveyor is provided in conformity with Part 12 of these by-laws; and
 - (c) the occupation of the site in that manner is not contrary to the provisions of any zoning by-laws or contrary to any lawful requirement of a local authority.
- 207. Site Restrictions Applying to Buildings of Class IV Occupancy.—Dwelling attached to a Building of Another Class.—Any building of Class IV Occupancy shall have constructed therewith for the use of the occupants a space open to the air and without roof, which-
 - (a) shall have an area of not less than 450 square feet:
 - (b) may be provided in the form of a flat roof higher than that of the floor of the ground storey; and
 - (c) shall be of a dimension of not less than 10 ft. in any direction.
- 208. Restrictions for Buildings of Class VI Occupancy (Shops).—
 (1) A person shall not erect any building of Class VI Occupancy on a site, unless-
 - (a) the area of the site is, subject to sub-bylaw (2) of this by-law, not less than 2,000 square feet; and
 - (b) the frontage of the site is not less than 16 feet 6 inches.
- (2) Notwithstanding the provisions of paragraph (a) of sub-bylaw (1) of this by-law, where the area of a site has been decreased by the widening of a street, to provide a set-back, or where the site. being contained in an area approved for shops, abuts a street that

is wider than those outside the shopping area, the Council may permit the erection of a building of Class VI Occupancy on a site of such area less than 2,000 square feet, but not less than 1,500 square feet, as the Council determines, after consultation with the Commissioner of Public Health, as being sufficient to enable the site to be adequately drained.

- 209. Site Restrictions for Buildings of Class I and VI Occupancy (Shops and Private Dwellings Combined).—(1) Subject to sub-bylaw (3) of this by-law a person shall not eject any shop and dwelling house combined unless—
 - (a) the area of the site is not less than 6,000 square feet; and
 - (b) the width of the frontage of the site is not less than 49 ft.6 in
- $\dot{}$ (2) A shop shall not be built or erected in front of any dwelling unless—
 - (a) the shop or in the case of two or more shops about to be built or erected, one of those shops is connected to the dwelling so that when completed the whole will form one building and be in one occupation;
 - (b) the dwelling has a clear uninterrupted frontage of not less than 15 ft. but the Council may permit the dwelling to be located on the first floor over the shops with an unobstructed frontage and a separate fire isolated staircase for the dwelling leading to the street; and
 - (c) any lock-up shop is isolated from the combined shop and dwelling and from any other lock-up shop by horizontal and vertical party structures.
 - (3) A Council may permit-
 - (a) a building of Class I Occupancy (Private dwellings) or a shop or a shop and dwelling combined but not a duplex house to be erected on a site smaller in area than in this by-law prescribed, if the site comprises the whole of any lot shown on a plan of subdivision approved by the appropriate authority, prior to the coming into operation of these by-laws; or
 - (b) a building of Class I or II Occupancy, or a shop and dwelling combined to be erected on a site not less than 4,000 square feet in area which has been reduced below the area prescribed by this by-law by severance due to resumption by the Council for street widening or other purposes.
- (4) A shop having a dwelling attached shall be provided with an open space as required for a private dwelling of Class I Occupancy.
- 210. Buildings of Class V, VI, VII and VIII Occupancy.—A Council may permit the ground fioor of buildings of Class V, VI, VII or VIII Occupancy to occupy the whole of a site, if lighting is provided in accordance with these by-laws and adequate natural or artificial means of ventilation is provided to the approval of the Council.

By-law 211. Amended by G.G. 9/12/68, p. 3587.

- 211. Special Restrictions on Buildings adjoining those of Class I, IA, II or III Occupancy.—A person shall not erect a building of any occupancy, on land abutting that on which a building of Class I, IA, II or III Occupancy is, or may at any time be, erected, unless it is set back at least 25 ft. from the street alignment and at least 3 ft. from the side boundary of that land; but this by-law does not apply where both the land and the abutting land are situated within a district other than a residential district.
- 212. Rear Access.—Every building of Class VI Occupancy (Shop), or a shop and dwelling combined, or Classes VII or VIII shall be provided with means of access for the removal of rubbish and servicing to every separate tenement, shop, warehouse, or factory within the building and the means of servicing shall be provided in

such a manner that every separate tenement or occupancy can be serviced without passing through the front entrance thereof or through any other shop or tenement, or in the case of arcades, through the arcade or street entrance.

- 213. Site Requirements for General Residential Zones. (1) In this by-law—
 - "GR Duplex" means a building comprising two complete and self-contained dwellings;
 - "GR Quadruplex" means a building comprising four complete and self-contained dwellings.
- (2) Nothing in this by-law operates so as to prevent the erection, occupany or use of a single family detached unit on a lot created by a subdivision approved under the Town Planning and Development Act, 1928, prior to the definition and classification of the general residential zone in which the lot is comprised.
- (3) Notwithstanding anything to the contrary in this Part but subject to this by-law, a person shall not construct or erect a building on a lot in a general residential zone, except in conformity with Tables 213A, 213B or 213C to this by-law, as the class of the general residential zone may require.

(See pages 22, 23 and 24 for Tables.)

(4) Subject to the particular provisions of the Table 213A, 213B or 213C, the following provisions apply to all residential buildings, in every general residential zone.

(A) Lot coverage by buildings.

A residential building or buildings shall not occupy a greater percentage of a lot than is shown in the following table:—

On lots subject to a maximum plot ratio of—	Maximum percentage of lot which may be covered by buildings—
up to and including 0.7 from 0.7 up to and including 0.9 from 0.9 up to and including 1.1 over 1.1	% 35 20 16≩ 15

(B) Distances between buildings on the same lot.

Where more than one building is erected on a lot, all standards shall be observed, as though the development were a single structure. In addition, the minimum distance between any two buildings shall be 30 feet or the minimum distance required under the formula set out below, whichever is the greater.

The formula regulating the minimum distance between any two buildings (referred to as 'Building A' and 'Building B') is as follows:—

$$D = L^A + L^B + 2 (H^A + H^B),$$

where

- D is the required minimum horizontal distance between any wall of Building A and any wall of Building B or the vertical prolongation of either.
- L^A is the total length of Building A.

 The total length of Building A is the length of that portion or portions of a wall or walls of Building A from which, when viewed from directly above, lines drawn perpendicular to Building A will intersect any wall of Building B.

(By-law 213 Continued on page 25.)

By-law 213. Added by G.G. 11/3/66, pp. 693-698. Amended by G.G. 9/12/68, p. 3587.

K2 K2

TABLE 213A
GENERAL RESIDENTIAL ZONE—CLASS 4 (GR-4)

						_							
Minimum Lot Area	Sq. Ft.	Effe	mum ctive utage		m No. ong Units		Maximum Plot Ratio	Minimum No. of Car Spaces		Minim	num Setbacks	from Bo	ındaries
Perches		Links	Feet	,D).U.		P.R.	1	F	ront	Side(s	s)	Rear
27	7,350 · 75	90	59·4	1 (Single- tached	-family (unit)	de-	0.30	2 per D.U	25	feet	Minimum 8 f side and the other c a garage porated in of the st 5 ft. on e	of ft. on or, where is incorthe side ructure,	25 feet
40 ({ acre)	10,890	100	66.0	2 (GR. I	Ouplex)	•	0.30	,,		,,	10 feet per each side		,,
60	16,335	125	82.5	4 (GR. Q	Jua druple	ex)	0.30	,,	30	feet	10 feet per each side	storey	,,
80	21,780	150	$99 \cdot 0$	Multiple			0.30	5 D.U. or less—8 space	es	,,	,, ,,	,,	30 feet
$(\frac{1}{2} \text{ acre})$ 100 120	27,225 32,670	$\frac{175}{200}$	$115 \cdot 5 \\ 132 \cdot 0$	"	••••	••	P.R. increases 0.000625 for each Perch increase in	6-20 D.U.—1.5 spac for each D.U.	es 	,, ,,	,, ,,	"	"
(3 acre) 160 (1 acre)	43,560	250	165.0	,,	****		Lot Area between 80 Perches and	Over 20 D.U.—spaces plus 1.5	5	,,	,, ,,	,,	,,
400 (21 acres)	108,900	300	198.0	,,			400 Perches 0.50	spaces for each D. in excess of 20	٠.	,,	,, ,,	,,	,,

Where comprehensive architectural plans and designs of houses, such as are commonly known as "patio houses," are submitted for a minimum group of 4 dwelling units, the Council has, with the consent of the Town Planning Board, a discretion to modify standards as follows:—

andring an	icos, one comme							
12	3,267	60	39.6 1 (single-family patio	0.35	1 per D.U	20 feet	Nil between patio	20 feet
			house)		*		houses	
							10 feet at ends of	
	1	<u> </u>		1			each row	

Where comprehensive architectural plans and designs are submitted for multi-unit development with a lot area exceeding $2\frac{1}{2}$ acres, the Minister may, after considering reports from the Council and the Town Planning Board, modify any standard, other than the plot ratio, if he is satisfied that the modifications are both socially and aesthetically desirable.

Where comprehensive subdivision plans and development designs are submitted for precincts or neighbourhoods with a minimum area of 20 acres, the Minister may, after considering reports from the Council and the Town Planning Board, modify any standard, if he is satisfied that the modifications are both socially and aesthetically desirable.

TABLE 213B
GENERAL RESIDENTIAL ZONE—CLASS 5 (GR-5)

Minimum Lot Area	Sq. Ft.	Effe	mum ctive ntage		um No ling Un		Maximum Plot Ratio	Minimum No. of Car Spaces	Minim	um Setl	acks	from Bo	ındaries
Perches		Links	Feet		D.U.		P.R.	or oar opaces	Front		Side(s	s)	Rear
18	4,900 · 5	80	52.8	tache	e-family 1 unit)		0.35	2 per D.U	25 feet	5 feet p	er sto	rey each	25 feet
36	9,801	100	66.0	2 (G.R.	Duplex	c)	0.35	,,	,,	,,	,,	,,	,,
60	16,335	125	$82 \cdot 5$	4 (G.R.	Quadru	plex)	0.35	,,	30 feet	,,	,,	,,	
80	21,780	150	$99 \cdot 0$	Multiple			0.35	5 D.U. or less—8	,,	,,	"	,,	30 feet
(½ acre) 100 120 (¾ acre)	27,225 32,670	175 200	$115.5 \\ 132.0$,,			P.R. increases 0.00375 for each Perch increase in	spaces 5-20 D.U.—1 · 5 spaces	"	"	"	"	"
160 (1 acre)	43,560	200	132.0	,,			Lot Area between 80 Perches and 360	for each D.U.	,,	,,	,,	,,	,,
$\frac{240}{(1\frac{1}{2} \text{ acres})}$	65,340	200	$132 \cdot 0$,,		••••	Perches	Over 20 D.U.—30	,,	***	,,	,,	,,
320 (2 acres)	87,120	200	132.0	,,				spaces plus 1.25 spaces for each D.U.	,,	***	,,	,,	**
360 (2½ acres)	98,010	200	132.0	,,	••••		1.4	in excess of 20	,,	,,	,,	,,	,,

Where comprehensive architectural plans and designs of houses, such as are commonly known as "row houses," are submitted for a minimum group of 4 dwelling units, the Council has, with the consent of the Town Planning Board, a discretion to modify standards as follows:—

9	2,450 · 25	50	33·0 1 (Single-family row house)	0.50	l per D.U	20 feet	Nil between row 20 feet houses; 5 feet at ends of each row
	1			1			

Where comprehensive architectural plans and designs are submitted for multi-unit development with a lot area exceeding 2½ acres, the Minister may, after considering reports from the Council and the Town Planning Board, modify any standard, other than plot ratio, if he is satisfied that the modifications are both socially and aesthetically desirable.

Where comprehensive subdivision plans and development designs for precincts or neighbourhoods are submitted for a minimum area of 10 acres, the Minister may, after considering reports from the Council and the Town Planning Board, modify any standard, if he is satisfied that the modifications are both socially and aesthetically desirable.

TABLE 213C GENERAL RESIDENTIAL ZONE—CLASS 6 (GR-6)

Minimum Lot Area	Sq. Ft.	Effe	mum ctive itage		um No. ing Uni		Maximum Plot Ratio	Minimum No. of Car Spaces	Minim	um Setb	acks	from Bou	ındaries
Perches		Links	Feet		D.U.		P.R.	of Car Spaces	Front	\$	Side(s)	Rear
18	4,900 · 5	80	52·8		e-family l unit)	de-	0.35	2 per D.U	20 feet	5 feet pe	er stor	ey each	20 feet
28	7,623	90	$59 \cdot 4$	2 (G.R.)	0.35	,,	,,	,,	,,	,,	,,
36	9,801	95	$62 \cdot 7$	4 (G.R.			0.35	,,	25 feet	,,	,,	,,	
40	10,890	100	66.0	Multiple			0.35	5 D.U. or less—8	30 feet	5 feet pe			25 feet
(‡ acre)	,					••••		spaces 5-20 D.U.—1·5 spaces	•	side,	up to	a maxi- 0 feet	
60	16,335	125	$82 \cdot 5$,,	••••		P. R. increases	for each D.U.	,,	,,	,,	,,	,,
80	21,780	150	99.0	,,	••••		0.00625 for each		,,	,,	,,	,,	,,
$(\frac{1}{2} \text{ acre})$,			, ,			Perch increase in	20-50 D.U.—30 spaces	,,	, ,	,,	,,	
100	27,225	175	115.5	,,	••••	••••	Lot Area between	plus 1.25 spaces for	,,	,,	,,	,,	,,
120 (3 acre)	32,670	200	132.0	,,	••••	••••	40 Perches and 320 Perches	each D.U. in excess of 20	,,	,,	,,	,,	,,
280 (13 acres)	76,230	200	$132 \cdot 0$,,	••••	••••		Over 50 D.U.—68	,,	,,	,,	,,	,,
320 (2 acres)	87,120	200	132.0	,,	••••	••••	2 · 1	spaces plus 1 space for each D.U. in	,,	,,	,,	,,	,,
,								excess of 50					

Where comprehensive architectural plans and designs of houses, such as are commonly known as "town houses," are submitted for a minimum group of 4 dwelling units, the Council has, with the consent of the Town Planning Board, a discretion to modify standards as follows:—

U	•	•		,		•			
6	1,633 · 5		19·8 (Single-family town house)	0.	0	l per D.U	 20 feet	Nil	20 feet

Where comprehensive architectural plans and designs are submitted for multi-unit development with a lot area exceeding 2 acres, the Minister may, after considering reports from the Council and the Town Planning Board, modify any standard, other than plot ratio, if he is satisfied that the modifications are both socially and aesthetically desirable.

- L^B is the total length of Building B.

 The total length of Building B is the length of that portion or portions of a wall or walls of Building B from which, when viewed from directly above, lines drawn perpendicular to Building B will intersect any wall of Building A.
- H^A is the height of Building A. The height of Building A is the height above natural ground level of any portion or portions of a wall or walls along the length of Building A. Natural ground level is the mean level of the ground immediately adjoining the portion or portions of the wall or walls along the total length of the building.
- H^B is the height of Building B. The height of Building B is the height above natural ground level of any portion or portions of a wall or walls along the length of Building B. Natural ground level is the mean level of the ground immediately adjoining the portion or portions of the wall or walls, along the total length of the building.

The minimum required distance between two buildings as derived from the formula set out above may be reduced by 15 per cent. if—

- (a) any one of the two buildings has a height of two storeys or less and the other has a height of six storeys or more; and
- (b) the difference in the height of the two buildings is 60 feet or more.

(C) Setbacks for lots with multiple street frontages.

Setbacks from all effective street frontages shall conform to the standards for front boundaries, except in the case of a lot at a corner of intersecting streets, where the minimum setback from not more than one secondary street is reduced to one-half the minimum setback from the effective frontage to the primary street or streets.

(D) Size, location and design of car parking, natural planting and pedestrian spaces on lots.

The minimum dimensions of every required car parking space shall be 18 feet, by 8 feet, excluding all access drives.

A minimum of fifty per centum of the area of every lot shall be designed, developed and maintained as natural planting and pedestrian space (access driveways between street alignment and setback line may be included in the 50 per cent. of the area maintained as natural planting).

When considering any development application, the Council shall have regard to, and may impose conditions on, the details of locating and designing the required car parking spaces, natural planting and pedestrian spaces on the lot. In particular, the Council shall take into account, and may impose conditions concerning—

- (i) the proportion of car spaces to be roofed or covered;
- (ii) the proportion of car spaces to be below natural ground level;
- (iii) the means of access to each car space and the adequacy of any vehicular manoeuvring area;
- (iv) the location of the car spaces on the site and their effect on the amenity of adjoining development, including the potential effect, if those spaces should later be roofed or covered:
- (v) the extent to which car spaces are located within required building set-back areas;

- (vi) the locations of proposed public footpath, vehicular crossings, of private footpaths within the lot, and the effect on both pedestrian and vehicular traffic movement and safety;
- (vii) the suitability and adequacy of proposed screening or natural planting; and
- (viii) the suitability and adequacy of elevated structural decks for development and service as a proportion of the required area for natural planting and pedestrian space.

By-law 214. Added by G.G. 11/3/66, p. 698-9.

- 214. Powers Reserved to Minister. (1) Notwithstanding the provisions of by-law 213 of these by-laws, where the Minister determines that the public interest is better served by not requiring strict adherence to the standards imposed by that by-law, he may, on the recommendation of the Council or of the Town Planning Board, in a particular case, vary a provision relating to a general residential zone.
- (2) The Minister shall cause a notice of his intention to vary a provision under sub-bylaw (1) of this by-law to be published in the Government Gazette and a newspaper circulating in the general residential zone, notifying persons interested that they may, by notice in writing to an address stipulated, object to the variation, within a period of 28 days from the date of the last publication of the notice.
- (3) The Minister may, after considering any objections he may receive to the variation of a provision under sub-bylaw (1) of this by-law.—
 - (a) proceed to vary the provision, in the manner notified;
 - (b) proceed to vary the provision, subject to modifications of the manner notified; or
 - (c) elect not to proceed with the variation;

and notice of the Minister's decision shall be published in the Government Gazette and be sent to every person who objected to the variation.

By-law 215. Added by G.G. 6/2/69, p. 454.

- 215. Declaration of general residential zones.—A Council may declare a portion of its municipal district to be a general residential zone, if that portion—
 - (a) is within the metropolitan region and has been classified by the Council as Class 4 (G.R.4), Class 5 (G.R.5) or Class 6 (G.R.6) under a Town Planning Scheme prepared or adopted by the Council and approved by the Minister for Town Planning or under an amendment to that scheme duly prepared or adopted and approved under the Town Planning and Development Act, 1928, subsequent to the 30th October, 1963;
 - (b) is within the metropolitan region and is defined as a general residential zone and so classified by the Metropolitan Region Planning Authority under the Metropolitan Region Town Planning Scheme Act, 1959; or
 - (c) is outside the metropolitan region and
 - (i) is within a townsite, or other area specified in the declaration and is classified by the Council as a Class 4 (G.R.4); or
 - (ii) is classified by the Council as Class 5 (G.R.5) or Class 6 (G.R.6) under a Town Planning Scheme prepared or adopted by it and approved by the Minister for Town Planning or under an amendment to that scheme so prepared or adopted and approved under the Town Planning and Development Act, 1928, subsequent to the 30th October, 1963.

PART 3.

CLASSIFICATION OF BUILDINGS BY OCCUPANCY.

By-law 301.

In and for the purposes of these by-laws, buildings or parts dings now existing or hereafter erected, altered or enlarged p. 3587 of buildings now existing or hereafter erected, altered or enlarged shall be classified as follows:-

- (a) Class I—Private Dwelling.—A private dwelling, being any building designed or used or intended or adapted for use in single tenancy but not a duplex house or flat.
- Class IA—Duplex.—A duplex dwelling, being a building, in a single residential zone, comprising two complete and self-contained dwellings so designed as to give an external appearance of a single dwelling.
- -Residential Flat Building.--A building, being a dwelling, other than a duplex house, con-structed or adapted for use as two or more tenancies.
- (c) Class III—Residential Building.—A residential building, being any building or portion of a building other than of Class I, IA, II or IV occupancy, used or intended, adapted or designed to be used for human habitation and includes a residential club, lodging and boarding houses, residential hotel, and residential portion of premises licensed under a Publican's General License or a Limited Hotel License.
- (d) Class IV—Dwelling Attached to a Building of Another Class. —A dwelling attached to a building of another class.

 —A dwelling attached to a building of another class, being that portion of a combined shop and dwelling, office and dwelling, warehouse and dwelling, or factory and dwelling, designed as a residence for occupiers of the shop, office, warehouse, or factory, and includes that portion of any building designed as a residence for the caretaker of that building.
- (e) Class V—Office Building.—An office building, being any building or portion of a building used for professional or commercial purposes (other than as a shop, warehouse, or factory) and includes a bank, broadcasting studio, office, professional chambers, stock exchange, and the office section or sections in buildings of all classes of occupancy.
- (f) Class VI-Shop.-A shop, being any building or portion of shop.—A shop, being any standing of portion of a building required by the provisions of the Factories and Shops Act, 1963, to be registered as a shop, and also any tearoom, eating house, hotel bar, market, saleroom, motor repair shop, service station and petrol selling station.
- Class VII—Warehouse.—A warehouse, being any building or portion of a building used for the bulk storage or the display or sale of goods or any combination of them other than a shop and includes a fire station, public garage (other than a garage used solely for repair), hangar, showroom and storage building or any other building required to be registered as a warehouse.
- (h) Class VIII—Factory.—A factory being any building or portion of a building in which goods or materials are manufactured or converted, or not being a warehouse or shop, are stored or sold or any other building required by the provisions of the Factories and Shops Act, 1963, to be registered as a factory.
- (i) Class IX-Public Building.-A public building, being-
 - (a) any church, chapel, and place of public worship;
 - (b) any public or assembly or dance hall, library, art gallery and museum, concert hall, exhibition hall, skating rink, bowling alley, stadium, circus or grandstand;
 - (c) any theatre, opera house and any building constructed or adapted for the exhibition of photographic or projected pictures, either moving or still;

- (d) any hospital, sanatorium, convalescent home, orphanage, and other similar charitable institution, baby health centre, creche and other similar welfare institution;
- (e) any school, college and similar educational institution;
- (f) any other building, structure, gallery, enclosure, or platform whatsoever in or upon which numbers of persons are usually or occasionally assembled.

(j) Class X-Outbuilding.

- 302. Buildings Not Specifically Classified.—A building or portion of a building which is not included in by-law 301 of these by-laws shall for the purpose of these by-laws be classified by the Council as belonging to that class of occupancy, being one of the classes mentioned in by-law 301 of these by-laws, which it most nearly resembles.
- 303. Use Incidental to any Occupancy.—Where a relatively small portion of a building is used for a purpose other than a purpose endorsed on the Certificate of Occupancy, but merely incidental to the class or classes of occupancy endorsed on the Certificate of Occupancy, that portion may, if the use does not involve a material increase in hazard to the remainder of the building, be regarded as being of the same class of occupancy as the occupancy to which that use is incidental.

PART 4.

TYPES OF CONSTRUCTION.

- 401. Types of Construction.—(1) In and for the purposes of these by-laws, buildings are classified into types of construction, based upon their resistance to fire, type 1 being deemed the most fire resistant and type 5 being the least fire resistant type of construction, that is to say—
 - Type 1. Framed fire resisting construction, which includes light weight fire resisting construction;
 - Type 2. Bearing wall protected construction;
 - Type 3. Ordinary construction;
 - Type 4. Unprotected metal construction;
 - Type 5. Wood frame construction.
- (2) Type 1—Framed Fire Resisting Construction.—Framed fire resisting construction means that type of construction in which the imposed loads are carried on columns and beams or on reinforced concrete walls, where those columns and beams or walls are used for shaft enclosures around stairs, lifts or other vertical openings and in which structural members are of incombustible materials having an ultimate fire resistance of not less than, in the case of—
 - (a) columns (including reinforced concrete walls acting as columns) internal structural members carrying walls, fire walls and party walls—4 hours;
 - (b) exterior panel walls, floors, beams, girders, trusses, roofs (except in the case of roofs, as qualified by by-law 2203 of these by-laws) and non-bearing shaft enclosures, around stairs, lifts and other vertical openings—3 hours; and
 - (c) panel walls on street frontages and walls set back not less than 10 feet from the boundary of any land in other occupation, if those walls are separated at each floor level, either by a horizontal floor projection of 2 feet beyond the wall alignment or a vertical wall of not less than 3 feet in height having a fire resistance rating in the case of buildings of classes VI, VII and VIII Occupancy of not less than 3 hours; and in the case of buildings of classes II, III, IV and V Occupancy not less than 2 hours—2 hours.

- (3) Light weight fire resisting construction means that type of construction referred to in sub-bylaw (2) of this by-law protected in accordance with the requirements for light weight construction set out in Table 604B and in accordance with provisions 6 and 7 relating to Table 604C of these by-laws and is limited to buildings of Class II, III, IV and V Occupancy.
- (4) Type 2—Bearing Wall Protected Construction.—Bearing wall protected construction means that type of construction of which the walls are of masonry or reinforced concrete and structural members are of incombustible materials, having an ultimate fire resistance of not less than, in the case of—
 - (a) external, fire and party walls-4 hours;
 - (b) bearing walls, piers, trusses (other than roof trusses) and columns or girders supporting walls—3 hours;
 - (c) panel walls, columns and girders not otherwise specified and shaft enclosures around stairs, lifts and other vertical openings—2 hours; and
 - (d) roof trusses and roofs, including beams and girders (except as qualified by by-law 2202 of these by-laws) and floors, including beams, girders and trusses—2 hours.
- (5) Type 3—Ordinary Construction.—Ordinary construction means that type of construction of which the exterior walls have a fire resistance rating of 3 hours and of which the interior framing and construction are wholly or partly of wood or of unprotected steel, iron or reinforced concrete, supported on unprotected steel.

(Note: The term "ordinary construction" corresponds generally with that variously called "non-fire-resisting masonry walls and wooden joists" or "ordinary brick" construction.)

- (6) Type 4—Unprotected Metal Construction.—Unprotected metal construction means that type of construction in which the imposed loads are carried by a skeleton framework of steel or other metal which is not fire protected and of which the exterior walls and roof are of asbestos, sheet metal or other incombustible material.
- (7) **Type 5—Wood Frame Construction.**—Wood frame construction means that type of construction of which the structural parts and materials are of wood or are dependent upon a wood frame for support and includes any construction having an incombustible exterior veneer.
- 402. Construction to Accord with Requirements for Specified Type.—Where a building is required by these by-laws to be of any given type of construction, it shall be constructed in accordance with the requirements specified for that type.
- 403. Buildings of Mixed Construction.—A building may contain more than one type of construction but where two or more types of construction occur in the same building and are not separated by a complete fire separation conforming to the provisions of Part 9 of these by-laws, the whole building shall be regarded as that of the type of construction offering least resistance to fire.
- 404. Supports in Buildings of Mixed Construction.—Every building of mixed construction shall comply with the following, that is to say—
 - (a) the support to any wall shall have a fire resistance rating throughout at least equal to the fire resistance rating of that wall:
 - (b) the support to any floor or roof having a fire resistance rating for all its members shall have a fire resistance at least equal to the fire resistance rating of that floor or roof; and
 - (c) the support to any wall, floor or roof referred to in paragraphs (a) and (b) of this by-law means the direct support and does not include any lateral member of a floor system connected to any wall, roof or floor and not essential for the normal structural stability of the wall, roof or floor.

Exceptions.

- 405. Roof Structures.—Structures not exceeding 10 ft. either in length or in width and not exceeding 8 ft. in height and intended for the protection of lift ventilating machinery or for like purposes, may be erected above the level of the roof of a building of Type 1, 2 or 3 Construction with external walls constructed in accordance with the provisions of by-law 2010 of these by-laws and with a roof of impervious material.
- 406. Mezzanine Floors.—Mezzanine floors may be of timber on unprotected steel supports or on supports of hardwood timber, of not less than 4 in. x 4 in., that has been termite proofed or may be of unprotected steel or iron as provided by by-law 2107 of these by-laws.

PART 5.

RESTRICTION ON BUILDING HEIGHT AND FLOOR AREAS.

501. Width of Street.—The width of street is determined by measuring at right angles from the building line at the centre of the frontage of the building to the opposite building line of the street.

By-law 502. Amended by G.G. 26/2/68, p. 563; G.G. 9/12/68, p. 3588.

- 502. Maximum Building Height.—(1) No portion of any building shall project beyond the continuation of a line drawn from the ground level at the building line on the opposite side of the street to a point at the centre of the building vertically above the building line thereof at a height equal to twice the horizontal distance between those two building lines.
- (2) Frontages to Two Streets of Equal Width.—The maximum building height in respect of a site having a frontage to two streets equal in width shall be taken from the permanent footpath level at the centre of the frontage to the street at the higher level.
- (3) Frontages to Two Streets of Differing Widths.—The maximum building height in respect of a site having a frontage to two streets differing in width shall be determined by the wider street for a depth of twice the width of the street from that wider street and by the narrower street for any balance of the depth from the wider street.
- (4) Maximum Heights, Plot Ratios and Site Coverage.—A Council may, by by-laws, prescribe maximum heights, plot ratios and site coverages for any part of its district, but so that—
 - (a) in any district designated by the Council as a single occupancy residential district—
 - (i) the height of buildings does not exceed 30 ft.;
 - (ii) in the case of single occupancy dwellings or duplex houses of one storey, the plot ratio does not exceed $.33 \, (\frac{1}{3})$;
 - (iii) in the case of single occupancy dwellings or duplex houses of two or more storeys, the plot ratio does not exceed .4; and
 - (iv) in the case of single occupancy dwellings or duplex houses of two or more storeys, the site coverage of the ground floor does not exceed .4;
 - (b) in any district designated by the Council as a residential flat district, the plot ratio and site coverage does not exceed that set out in Table 205 (B) of these by-laws; and
 - (c) in any other district the plot ratio does not exceed five.

- 503. Decorative Features.—In measuring the height of buildings, ornamental towers, spires, domes, architectural features or decorations, lift machinery rooms, bulkheads, pent houses, overstairs, or other super-structures erected above the main roof of the building, shall not be included but an erection exceeding in width one-fourth of the frontage of the building shall not project beyond the maximum height as prescribed by by-laws 502, 504 and 505 of these by-laws.
- 504. Height of Type 1 and Type 2 Construction.—The maximum height-
 - (a) in the case of a building of Type 1 Construction is the maximum height permitted by by-law 502 of these by-laws;
 - (b) except as provided by by-law 503 of these by-laws in the case of a building of Type 2 Construction is 90 ft.
- 505. Height of Other Types of Construction.—(1) A building By-law 505. shall not be constructed-
 - (a) of Type 3, 4 or 5 Construction to contain a greater number of storeys than that set out in the Table to this by-law subject to the provisions of by-law 302 of these by-laws;
 - (b) of Class IV Occupancy above the first floor in any building of Type 3 Construction.

Amended by G.G. 11/3/66; p. 699; G.G. 9/12/68, p. 3588.

Type of Construction	Class of Occupancy	Maximum Number of Storeys
Type 3 (partially protected) Type 4 (unprotected metal) Type 5 (wooden)	I, IA, III, IV, V, VI, VII, VIII, IX VII (where specially approved by the Council) VIII (where approved by Chief Inspector of Factories and the Council) All other buildings	2 2 2 1 2 2 2

Table 505.

- (2) Number of Storeys not to Include Basements.—The number of storeys referred to in the Table to the by-law does not include a basement, where the ceiling of that basement is not more than 4 ft. above the pavement level at the front of the building.
- (3) Mezzanine Floors.—A mezzanine fioor complying with the requirements of by-law 2107 of these by-laws shall not be considered as a storey.
- (4) **Height of Storeys.**—For the purpose of the Table to this by-law a storey exceeding 20 ft. in height in a building of any class other than Class IX shall be considered as two storeys.
- (5) Ground Floors in Reinforced Concrete.—The ground finor of any building of Class V, VI, VII, VIII or IX constructed with a basement shall be of reinforced concrete.
- 506. Additional Storeys to Floors of Existing Building.—Subject to the provisions of Part 31 of these by-laws, additional storeys may be added to a building of Type 3 construction if those floors comply with the provisions of Table 505 of these by-laws.

PART 6.

FIRE RESISTING CONSTRUCTION.

- 601. General.—(1) Materials of construction and any combination of them shall be classified for fire-resistant purposes in terms of hours of resistance to destruction when subjected to the Standard Fire Test, as set out in the British Standard, being Item 39 of the Appendix.
- (2) The materials or combinations of materials set out in this Part are deemed to have the fire-resistance ratings given.
- (3) Materials or any combination of materials may be used in lieu of the materials mentioned in sub-bylaw (2) of this by-law, if the former materials or any combination of them have, when subjected to the Standard Fire Test, a fire-resistance rating at least equal to that required by these by-laws for that part of the structure in which it is proposed to use them; and the subjection of those materials or any combination of them to the Standard Fire Test is not required by this sub-bylaw, if the materials or any combination of them are shown by official reports issued by the Australian Commonwealth Experimental Building Station, the National Bureau of Standards, in the United States of America, the Underwriters' Laboratories, in the United States of America or the Joint Fire Research Organisation, in Great Britain, to have the required fire-resistance ratings; and, for the purposes of this section, a reference in any of those reports to the fire-resistance rating of gypsum perlite plaster or of gypsum vermiculite plaster shall be taken to apply equally to both of those plasters.
- (4) Where a building to which these by-laws apply is to be erected, or is in the course of erection, the Chief Officer of the Western Australian Fire Brigades Board may require the builder, at his own expense, to submit samples of any building material to the Department of Works, Commonwealth Experimental Building Research Station, Ryde, New South Wales, for determination of fire resistance ratings in accordance with British Standard 476 part 1 of 1953, or any other applicable standard, as the case may require, and the result of any test shall, on request, be made known to that Chief Officer, for the purpose of making better provision for fire prevention and detection.
- (5) The thickness and size of materials, and of any combination of them, prescribed by this Part are, in each case, the minimum thickness and size and, in addition, those materials and the manner of their use shall comply, in all respects, with any other provision of these by-laws, in that regard.
- 602. Requirements for Materials.—In order to be given the fire-resistance ratings set out in this Part, materials shall comply with the relevant requirements of Part 14 of these by-laws and with the following requirements, namely—
 - (a) bricks, terra cotta blocks and concrete blocks shall be laid in cement or composition mortar, or in the case of buildings of one storey only, lime mortar;
 - (b) gypsum blocks shall be laid in gypsum or lime mortar;
 - (c) expanded metal used as a base or reinforcement for plastering, shall have not less than 2½ meshes per inch;
 - (d) except where the use of gypsum plaster is permitted, plaster shall consist of cement mortar not less than ½ inch thick and may be finished in gypsum plaster or lime putty if the gypsum plaster consists of not less than two and a half parts of sand to one part of gypsum; and in any case where plastering is required, the thickness of plaster is additional to the thickness of material specified in by-law 604 of these by-laws:
 - (e) pre-cast concrete for steel encasement shall be in large units with metal re-inforcement equivalent to that specified for concrete encasement of steel work in the S.A.A. code, being Item 18 of the Appendix; and the method of jointing those units shall be approved by the Surveyor. (See also Table 604C); and

- (f) where gypsum vermiculite plaster is permitted for a thickness—
 - (i) up to one inch, the plaster may be applied either in one or two coats, consisting of $2\frac{1}{2}$ cubic feet of vermiculite and, if applied in two coats, then 5 lb. of hydrated lime, for the first coat, to 100 lb. of gypsum plaster; and
 - (ii) exceeding one inch, the plaster shall be applied in two coats, the first consisting of 2 cubic feet of vermiculite and 5 lb. of hydrated lime to 100 lb. of gypsum plaster, and the second of 3 cubic feet of vermiculite to 100 lb. of gypsum plaster.
- 603. Protection of Columns.—In factories, garages and warehouses and other buildings in which the fire protection covering of columns may be injured by the movement of vehicles, materials or equipment, the Council may require that covering to be protected by metal or other suitable materials.
- 604. Fire Rating of Materials.—The fire-resistance rating of materials or combinations of materials, when used for the purposes described, shall be as set out in Tables 604A, 604B or 604C and their provisions hereunder.

TABLE No. 604A.

MATERIALS, THICKNESSES AND RATINGS FOR FIRERESISTING WALLS AND PARTITIONS.

		THEOL			
Material	Construction	face	ished ' to face iding a	e in in	ches
		4 hrs.	3 hrs.	2 hrs.	l hr.
Brick, sand-lime brick or con-	Solid construction no plaster $\left\{ egin{aligned} A \\ B \end{aligned} \right.$	8 8	8 6	6 6	6 4
crete blocks	Solid construction plastered both sides B	.,		5	4
	Solid construction plastered one side B				31/2
	Continuous cavity (two leaves each not less than 4 in. thick)— (a) no plaster A (b) plastered both sides A (c) plastered one side A	 11	 10 11 10 <u>1</u>	$10 \\ 10 \\ 11 \\ 10\frac{1}{2}$	$10 \\ 10 \\ 11 \\ 10\frac{1}{2}$
Ashlar Masonry	Solid, A	9	9		
Coucrete	$ \begin{array}{cccccccccccccccccccccccccccccccccccc$	6 8	5 4 6 5	4 3 6 4	$\frac{4}{3}$ $\frac{6}{4}$
Terra cotta or hollow con- crete blocks	Plastered one side B Plastered both sides B		8½ 7	$\frac{6\frac{1}{2}}{7}$	$\frac{5\frac{1}{2}}{4}$
Gypsum blocks	Plastered both sides with gypsum plaster C			4	4
Plaster on expanded metal	Portland cement plaster or gyp- sum plaster on expanded metal or wire lath on incom- bustible studding C			•	$2\frac{1}{2}$

PROVISIONS RELATING TO TABLE 604A.

- 1. A—Bearing walls, external and internal party walls.

 B—External panel walls and internal non-bearing walls, partitions, lift and stair enclosures.

 C—Internal walls only.
- 2. Thickness includes plaster, if any, in Type A.
- 3. Where thicknesses in Table include plaster, the thickness of wall material exclusive of plaster shall not be less than the thickness given in Table, less ½ in. for walls plastered on one side or 1 in. for walls plastered on both sides.

TABLE 604B. DETAILS AND RATINGS FOR FIRE RESISTING FLOORS, ROOFS AND CEILINGS.

3.5	Contact	Mini	mum t incl		ss in
Material	Construction	4 hrs.	3 hrs.	lırs.	l hr.
Reinforced con- crete	Cover of reinforcement not less than $\frac{1}{2}$ in	5	4	4	3
Ribbed floor construction (ribs not further apart than 2 ft. 6 in. face to face)	With fillers of hollow terra cotta, gypsum or concrete blocks—Minimum thickness of fire resisting material, i.e., thickness of slab plus thickness of shells No fillers—Minimum slab thickness	$\frac{4}{4\frac{1}{2}}$	$egin{array}{c} 3rac{1}{2} \ 4 \end{array}$	$3 \ 3^1_{ ilde{2}}$	3 2½
Pre-cast con- crete	Thickness of pre-cast reinforced concrete with concrete laid in situ above, the thickness given being exclusive of cavities and no portion of any concrete or pre-cast concrete being less than 1 in. thick	••••	4	4	
Wood Joist con- struction	Fire stopped by filling all openings around pipes and flues with incombustible material and covered with double board floor and ceiling of plaster or gypsum plaster on metal or wire lath weighing not less than 2·2 lb. per sq. yd.— Floor thickness	••••	••••		1
Light Weight construction	Floor and beam construction consisting of 2 in. reinforced concrete floor on steel units mounted on steel beams, or steel joists or light steel construction carrying 2½ in. reinforced concrete or gypsum slab, in each case having a securely suspended ceiling consisting of expanded metal lath weighing not less than 3 lb. per sq. yard covered with gypsum vermiculite plaster ¾ in. thick, as measured from the underside of the metal lath to the under surface of the plaster ceiling. The upper surface of the metal lath shall not be less than ¾ in. from the steel load-bearing members. The ceiling shall be continuous, but in any 100 sq. ft. it may have duct openings of a total area not exceeding 70 sq. in. spaced not less than 8 in. clear from any load-bearing member, and one electrical outlet. All duct openings shall be protected by approved fire dampers		3		

Material	Construction	Minimum thickness in inches			
Materiai		hrs.	3 hrs.	2 hrs.	l hr.
Light Weight Construction— Continued	Floor and beam construction consisting of 2 in. reinforced concrete floor on steel joists or light steel construction, with a securely suspended ceiling consisting of \(^3\) in. perforated gypsum lath covered with gypsum-vermiculite plaster \(^3\) in thick. The upper surface of the gypsum lath shall not be less than \(^3\) in. from the steel loadbearing members. The ceiling shall be continuous but in any 100 sq. ft. it may have duct openings of a total area not exceeding 70 sq. in. spaced not less than 8 in clear from any load-bearing member, and one electrical outlet. All duct openings shall be protected by approved fire dampers				1

TABLE 604C. FIRE RESISTANCE RATING FOR VARIOUS THICKNESSES OF MATERIALS USED TO PROTECT STRUCTURAL MEMBERS.

Structural Member	Protective Material		Minimum net thickness in inches required to afford fire-resistance ratings indicated		
		4 hrs.	3 hrs.	hrs.	
Steel Columns (see Notes (1) and (3))	Concrete— Unplastered Plastered Pre-cast concrete (see Note (2))—	$\frac{2\frac{1}{2}}{2}$	$\frac{2}{2}$	$\begin{bmatrix} 2 \\ 1\frac{1}{2} \end{bmatrix}$	
Stal adams	Unplastered Plastered Brick Solid concrete block—Grade A or B Terra cotta—plastered Hollow concrete block—plastered	$2\frac{1}{2}$ $4\frac{1}{2}$ 4 4	2 1½ 3 3 3	$egin{array}{c} 1_{rac{1}{2}} \\ 1 \\ 3 \\ 2 \\ 2 \\ 2 \end{array}$	
Steel columns Steel beams, girders and trusses	Sprayed asbestos Gypsum Vermiculite and gypsum plaster (see Note (6)) Sprayed asbestos Gypsum Vermiculite and gypsum plaster (see Note (7))	$egin{array}{c} 2 \\ 2 \\ 1 rac{1}{2} \end{array}$	$\frac{1\frac{1}{2}}{1\frac{1}{2}}$	1 1 1	
Combination columns	Concrete cover over face of main steel members (see Note (3))	2	2	2	
Reinforced concrete and composite col- umns	Concrete cover over the main reinforcement (see Note (4))— Unplastered Plastered	2 1½	1½ 1	1	
Steel beams, girders and trusses	Concrete (see Notes (3) and (5))— Unplastered Plastered	2 1½	$\frac{1\frac{1}{2}}{1}$	1 1	
Reinforced concrete beams, girders and trusses	Concrete cover over main reinforcement including stirrups	$1\frac{1}{2}$	11/2	1	

PROVISIONS RELATING TO TABLE 604C.

- 1. Thicknesses given are the minimum thicknesses exclusive of plaster measured from the face of steel column exclusive of rivet heads. In columns required to have a four hour or three hour rating, re-entrant or other accessible spaces behind the specified outer protection shall be filled with concrete or with the material of the outer protection.
- 2. Pre-cast concrete for fire-proofing shall have rebated or interlocking joints and sufficient projecting rods or wires to ensure adequate bond to poured concrete. The space between the steel and pre-cast concrete shall be filled with concrete.
- 3. In Building of Class VI and Class VII Occupancy the thicknesses given in the Table shall be increased by $\frac{1}{2}$ in.
- 4. All structural steel must be covered at least three inches in buildings of Class VI and Class VII Occupancy and two and a half inches in all other buildings.
- 5. Where the thickness of concrete fire-proofing on the soffit of steel beams and girders is less than one-twelfth of the width of the bottom flange plus one and a half inches, such fire-proofing shall be:—
 - (a) rammed in from the side, the bottom of the side forms being made removable for the purpose; or
 - (b) of pre-cast concrete.

6. (i) 4 hours—

 $1\frac{1}{2}$ in. Gypsum-vermiculite plaster over expanded metal lath weighing not less than 3 lb. per square yard, spaced $\frac{1}{2}$ in. from the faces and edges of the steel by means of 16 gauge steel channels at 24 in. vertical spacings and expanded metal corner beads, the space between the resultant casing and column being not necessarily filled.

 $1\frac{1}{2}$ in. of gypsum-vermiculite plaster over two layers of $\frac{1}{2}$ in. gypsum wall-board held by tie wires and wrapped with 1 in. 20 gauge wire netting and expanded metal corner beads, the space between the resultant casing and the column being not necessarily filled.

(ii) 3 hours-

1 in. of gypsum-vermiculite plaster over two layers of ½ in. thick gypsum wall-board held by tie wires and wrapped with 1 in. 20 gauge wire netting and expanded metal corner beads the space between the resultant casing and the column being not necessarily filled.

(iii) 2 hours—

1 in. of gypsum-vermiculite plaster over one layer of in. perforated gypsum lath held by tie wires and expanded metal corner beads the space between the resultant casing and the column being not necessarily filled.

- (iv) All columns shall be cased solid up to a height of not less than 4 ft. above floor level or to a greater height if liable to damage owing to the type of use for which the building is designed.
- (v) Satisfactory provision shall be made for the prevention of penetration of damp or condensation of moisture on the metal surface of all columns and steelwork.

7. (i) 4 hours—

 $1\frac{1}{2}$ in, gypsum-vermiculite plaster in accordance with 4 hours rating under Provision (6).

(ii) 3 hours—

1 in, gypsum-vermiculite plaster in accordance with 3 hours rating under Provision (6).

(iii) 2 hours-

1 in. gypsum-vermiculite plaster in accordance with 2 hours rating under Provision (6).

- 605. Lintels.—Lintels and beams shall have or shall be so protected as to have the same degree of resistance to fire as the walls or figors in which they occur, but steel or iron angles, plates, or bars carrying the outer portions of external walls and structural beams or lintels spanning over openings in walls and partitions of one or two-hours rating, or over openings in walls of Class I or Class II Occupancy are not required to have a fire-resistance rating.
- 606. Base Structures.—A base structure shall have a fire rating at least equal to that of the portion of the building which it supports.
- 607. Stairs—(1) The following materials are permitted for the construction of stairs, other than fire-isolated stairs which shall be constructed of materials having fire-resistance ratings as required by by-laws 401 (2) and 819 of these by-laws—
 - (a) reinforced concrete;
 - (b) iron or steel, not less than \(\frac{1}{4} \) in. in thickness; or
 - (c) jarrah or other approved hardwood having a finished thickness of not less than $1\frac{5}{6}$ in. except as provided in by-law 822 (3) of these by-laws.
- (2) The following materials are permitted for the construction of ceilings or soffits of staircases:—
 - (a) ³/₄ in. plaster or gypsum plaster or expanded metal or wire lath;
 - (b) asbestos cement sheeting of not less than 3/16 in. in thickness:
 - (c) tongued and grooved jarrah or other hard timber having a finished thickness of not less than ½ in.;
 - (d) sheet metal not less than No. 26 B.W.G.; or
 - (e) any other material having a fire-resistance rating equal to that of any other material specified by this sub-bylaw.
- 608. Fire-Retardant Materials:—The following materials are classified as fire-retardant materials:—
 - (a) for roof coverings-
 - (i) sheet metal of not less than No. 26 B.W.G.;
 - (ii) slates;
 - (iii) terra cotta or cement roofing tiles;
 - (iv) asbestos cement sheets of not less than 3/16 in. in thickness;
 - (v) built-up roofing, consisting of successive layers of roofing felt, the final layer consisting of asbestos felt impregnated with tar or asphalt, or other roofing felt impregnated with tar or asphalt and covered with gravel or granulated slate or stone; and
 - (vi) concrete, granolithic, terazzo, cement mortar, and other similar incombustible materials;

and

- (b) for internal construction-
 - (i) iron, steel, or copper sheets, of not less than No. 26 B.W.G.;
 - (ii) asbestos cement sheets having a thickness of not less than 5/32 in.;
 - (iii) fibrous plaster sheets;
 - (iv) jarrah boarding dadoes of ½ in. or more in thickness;
 - (v) any material specified under paragraph (a) (vi) of this by-law; and
 - (vi) plywood having a thickness of not less than 3/16 in., solid cored board or particle board.

By-law 609. Amended by G.G. 18/1/67, p. 78.

- $609.\ \ \,$ Fire Doors.—Fire doors are classified as two-hour or one-hour fire doors to be constructed according to this by-law, that is to say-
 - (a) a two-hour fire door shall be wood-cored metal-clad door complying with the specification for Construction and Installation of Fire Doors of the Fire and Accident Underwriters' Association of Western Australia, comprising Items 8, 39 and 40 of the Appendix, or any other type which will provide equivalent resistance to fire, the spread of fire and smoke, and transmission of heat when subjected to the Standard Fire Test, mentioned in by-law 601 (1) of these by-laws and which is otherwise suitable: of these by-laws, and which is otherwise suitable;
 - (b) a one-hour fire door shall be a hollow metal or metal-clad door, capable of providing a resistance of one hour to fire, to spread of fire and smoke, and to transmission of heat when subjected to the Standard Fire Test, referred to in paragraph (a) of this by-law and conforming with the specification of the Fire and Accident Underwriters' Association of Western Australia, comprising Items 8, 39 and 46 of the Appendix;
 - (c) [Revoked by G.G. 18/1/67, p. 78.]
 - (d) where a one-hour fire door is required by these by-laws, a door having a higher fire rating may be used in lieu thereof:
 - (e) except as provided in by-laws 701 and 703 of these by-laws and in special circumstances approved by the Surveyor, an opening protected by a fire door shall not exceed 56 square feet in area;
 - where, in these by-laws, glazing is permitted in fire doors, that glazing shall not exceed two square feet in superficial area, shall be secured with metal beads, and shall consist of-
 - (i) wired glass, not less than 4 in. thick; or
 - (ii) electro-copper glazing not less than \(\frac{1}{4} \) in. thick, the area of each individual pane being not more than 16 square inches;

and

- (g) any fixing, frame, sill, fastening, or other detail of a fire door shall be in accordance with the specification for Construction and Installation of Fire Doors of the Fire and Accident Underwriters' Association of Western Australia, being Item 46 of the Appendix.
- Fire Windows.—(1) One-hour fire windows shall be constructed of-
 - (a) electro-copper glazing or steel-framed windows glazed with wired glass, complying with the specification for Construction and Installation of Fire Windows and Electro-Copper Glazing of the Fire and Accident Underwriters' Association of Western Australia, being Item 48 of the Appendix; or
 - (b) glass masonry assembled, constructed, and installed in accordance with the specifications of the Fire and Accident Underwriters' Association of Western Australia, being Item 48 of the Appendix.
- (2) Two-hour fire windows shall consist of two one-hour windows built into the one opening, with an air space between them.

 (3) An opening protected by a fire window shall not exceed 56 square feet in superficial area.
- (4) A one-hour wire glass skylight shall be similar in construction and glazing to a fire window, and shall be supported on a steel or concrete kerb and a skylight opening shall not exceed 100 square feet in superficial area.
- (5) Any fixing, frame, sill, fastening, or other detail of a fire window or skylight shall be in accordance with the specification for Construction and Installation of Fire Windows, Electro-Copper Glazing, and Wired Glass Skylights of the Fire and Accident Underwriters' Association of Western Australia, being Item 48 of the Appendix.

611. Fire Shutters.—A fire shutter shall be a tin-clad, steel-clad, iron or steel gauze shutter or a steel interlocking roller shutter complying with the specification for Construction and Installation of Fire Shutters of the Fire and Accident Underwriters' Association of Western Australia, being Item 47 of the Appendix.

PART 7.

LOCATION AND FIRE PROTECTION OF OPENINGS.

- Doorways in Party Structures.—Doorways will be permitted in party structures if-
 - (a) those doorways open on to a staircase, landing or passageway:
 - (b) the net area of each doorway does not exceed 56 square feet, without the express permission of the Surveyor;
 - (c) the aggregate width of the doorways in any one storey does not exceed 50 per cent. of the length of the wall; and
 - (d) those doorways are protected with fire doors hung in such a manner as not to obstruct the landings or passage-ways and having a fire-resistance rating of two hours.

702.—Windows in Party Structures.—Glazed openings in party By-law 702. structures will be permitted if-

Amended by G.G. 7/5/60 p. 1309.

- (a) those openings are provided with one-hour fire windows;
- (b) none of those openings exceed 15 square feet in area;
- (c) the glazing in each opening is divided into panels not exceeding 5 square feet in area; and
- (d) the aggregate area of those openings in any one storey does not exceed 20 per cent. of the area of the wall in that storey.
- 703 Openings in Fire Walls.--(1) Where fire walls are required to limit the fioor area of a building as prescribed in by-law 911 of these by-laws, openings will be permitted in these walls if the net area of any opening does not exceed 56 square feet in area excepting in sprinklered buildings where the opening may be 80 square feet in area.
- (2) The width of the opening or openings, when taken together shall not exceed one-half of the length of the wall in which they occur.
- (3) Where an opening larger than that permitted by sub-bylaw (1) of this by-law is essential, it may, if approved by the Council, be constructed.
- (4) Such openings shall be protected with automatic double fire-doors which when combined will have a fire-resistance rating of four hours.
- 704. Openings in Walls of Fire-isolated Stairways.—Any opening in the wall of a fire-isolated stairway shall be protected by a one-hour fire door as defined in by-law 609 (b) of, and conforming with nour fire door as defined in by-law 609 (6) of, and conforming with the requirements of by-law 829 of, or by glazing in conformity with the provisions of by-law 702 of, these by-laws; but the provisions of this by-law do not apply to openings in external walls which are not required to be protected pursuant to by-law 707 of these by-laws.
- Openings near Exterior Stairways.—(1) Any window opening within 5 ft. of an exterior exit stairway shall be fitted with self closing windows or shutters with a fire resistance rating of one hour complying with the provisions of by-law 610 of these by-laws.
- (2) Any door within 5 ft. of an exterior exit stairway shall conform with the requirements for doors to fire isolated stairways prescribed by by-law 704 of these by-laws.

706. Decreases to Lift Shafts.—A doorway to a lift shaft of any building of Type 1 or 2 Construction or a building of Type 3 Construction over 3 storeys in height, including basement, shall be fitted with a one-hour fire door and glazing therein conforming to the provisions of paragraph (f) of by-law 609 of these by-laws.

By-law 707. Amended by G.G. 9/12/68, p. 3588.

- 707. Openings in External Walls.—(1) Every building except a building of Class I, IA, II or III Occupancy not more than three storeys in height, shall have one-hour fire doors, one-hour fire windows or fire shutters complying, as the case may be, with the requirements of by-law 609, 610 or 611 of these by-laws, fitted to every opening in the external walls as may be appropriate, when the opening is less than 20 ft. distant, in a direct line, from an opening in another building.
- (2) An opening in the external wall of a building built within three feet of, and overlooking, land in another occupancy and any opening in an external wall abutting on an enclosed light court, common to separate buildings, shall either be—
 - (a) fitted with a one-hour fire window, or
 - (b) protected with a tin clad or wire gauze shutter.
 - (3) The provisions of this by-law shall not apply in the case of—
 - (a) show windows on a street front; or
 - (b) shop fronts in an arcade building fitted with an automatic sprinkler system approved by the Surveyor, or having window backs and shop doors with a one-hour fire rating.
- (4) For the purpose of this by-law, when a building is divided into two or more sections, by fire walls, each section shall be regarded as a separate building.

By-law 708. Amended by G.G. 9/12/68, p. 3588.

- 708. Vertical Separation.—(1) Any opening in an external wall of a building of Type 1 or 2 Construction which is situate vertically above another opening in that wall and not protected by a one-hour fire door, one-hour fire window or a shutter complying, as the case may be, with the requirements of by-law 609, 610 or 611 of these by-laws, shall have not less than 3 ft. of solid masonry or concrete between the bottom of that opening and the top of the opening next below it.
- (2) The masonry or concrete separating two openings under the provisions of sub-bylaw (1) of this by-law may be comprised of a horizontal projection of not less than 2 ft. beyond the face of the wall but shall have a fire-resistance rating, in the case of buildings of Class I, IA, II, III or IV Occupancy, of not less than 2 hours and, in the case of a building of Class V, VI, VII, or VIII Occupancy, of not less than three hours.
- 709. Skylights.—(1) Any skylight placed in a court or well, constructed in a building, or constructed on a roof of fire-resisting construction, shall be constructed of glazed metal or a glazed concrete frame having a fire-resistance rating of one hour,
- (2) Every skylight not required to comply with sub-bylaw (1) of this by-law shall be glazed with wired glass or shall be protected by a substantial wire screen placed below the skylight.
- 710. Openings Connecting Dwelling with Trade Building.—Where a wall or floor separating a portion of a building used for purposes of trade or manufacture from that used for dwelling purposes is required by by-law 908 of these by-laws to have a fire-resistance rating, then any door opening in that wall or floor shall be protected by a fire door or fire window, as the case may be, as required for party structures by by-laws 701 and 702 of these by-laws.

PART 8.

MEANS OF EGRESS AND INTERNAL MOVEMENT.

- Provisions of Exits Generally.—(1) Exit facilities in accordance with the requirements of these by-laws shall be provided in-
 - (a) every new building hereafter constructed; and
 - (b) every existing building to which any major alteration or repair is made or which has its class of occupancy changed if required under the provisions of Part 31 to conform to the requirements of these by-laws.
- (2) Where any alteration to an existing building is required, other than by Part 31 of these by-laws, to make it conform with these bylaws, except as to means of egress, then, if in the opinion of the Surveyor the alterations are such as to warrant the provision of additional means of egress, the Council may require the provision of any such additional means as do not exceed the requirements of these by-laws for a new building of a similar class of occupancy and type of construction.
- In the case of an existing building or portion of a building which has no adequate alternative means of egress, the Council may, on the recommendation of the Surveyor and the Chief Fire Officer, require adequate alternative means of egress to be provided.
- 802. Kinds of Exits.—Exits shall consist of interior stairways, fire-isolated stairways, ramps, horizontal exits, gangways, exterior stairways, passageways and doorways or any of them used either singly or in association with others of them to provide the necessary direct passage to a street, or to an open space leading to a street.
- Position of Exits.—When more than one exit is required the exits shall be as far apart as practicable and distributed as uniformly as possible within or around the floor area or space they are to serve.
- Distance to Exits.—(1) Except as provided in sub-bylaw (2) of this by-law, an exit shall be so located that no point in a fioor area, room, or space served by it is distant from the exit more-
 - (a) in the case of a building of high hazard occupancy, than-
 - (i) 80 ft. in an unsprinklered building; and
 - (ii) 100 ft. in a sprinklered building; and
 - (b) in the case of a building not of high hazard occupancy, than-
 - (i) 100 ft. in an unsprinklered building; and
 - (ii) 150 ft. in a sprinklered building.
- (2) The distance mentioned in sub-bylaw (1) of this by-law shall be measured from the most remote point to the exit except where a building, not having a high hazard occupancy, is divided into rooms or apartments (as in office or residential buildings), the distance shall be measured from the corridor entrance to any of those rooms to the nearest exit.
- (3) In buildings of Type 3, 4 and 5 Construction, an exit shall be so arranged that there is no pocket or dead end in which a person may be trapped.
- Basements.—Except in a building of Class I or IA Occupancy, By-law 805. every basement shall have direct access to at least two independent exits one of which shall be fire-isolated but-
 - (a) where the basement is used solely for the housing of mechanical equipment, the non-fire-isolated exit may be in the form of a fixed ladder or steepstair; and
 - (b) the alternative means of escape is not required where the floor area does not exceed two thousand five hundred (2.500) square feet and a single stairway provided is a fire-isolated stairway.

Amended by G.G. 9/12/68, p. 3588.

By-law 806. Amended by G.G. 9/12/68, p. 3588.

- 806. Exits from Buildings of Class I and IA Occupancy (Private Dwellings).—Every building of Class I or IA Occupancy of more than two storeys shall be provided with a fire escape stairway, unless a second internal staircase is provided.
- 807. Exits from Buildings of Class II and III Occupancy (Flats, Hotels, etc.)—(1) Every room intended for the use of more than 50 persons shall have at least two doorways remote from each other, and each serving as a direct exit or leading to an exit either direct or through another room or rooms through which there is unobstructed egress to an exit.
- (2) Every building of two or more storeys shall have alternative exits one of which shall be a fire-isolated stairway.
- (3) Additional means of exit shall be provided where the distance of travel exceeds the limits prescribed by by-law 804 of these by-laws and where more than three stairways are required at least two shall be fire-isolated and where more than six stairways are required at least three shall be fire-isolated.
- (4) Notwithstanding the provisions of sub-bylaw (2) of this bylaw, means of egress shall be provided at a distance not greater than 40 ft. from the end of every corridor and passage.
- 808. Exits from Buildings of Class IV Occupancy.—Every part of a building of Class IV Occupancy situated above the ground storey shall have direct unobstructed access to a fire-isolated stairway.
- 809. Exits from Buildings of Class V, VI, VII and VIII Occupancy.—Every building of Class V, VI, VII and VIII Occupancy shall have exits in accordance with the following requirements:—
 - (a) every building of not more than two storeys in height shall have an alternative means of escape but alternative means of escape may be omitted in buildings of Type 1 or 2 Construction not exceeding 3,000 square feet in area on any floor or of Type 3 Construction not exceeding 1,500 square feet in area on the first floor if the single stair is a fire-isolated stair;
 - (b) every building of more than two storeys in height shall have alternative means of egress, one of which shall be a fire-isolated stair;
 - (c) additional means of exit shall be provided where the distance of travel exceeds the limit prescribed by by-law 804 of these by-laws; and
 - (d) where more than three stairways are required by these by-laws at least two shall be fire-isolated, and where more than six stairways are required at least three shall be fire-isolated.
- 810. Relation of Population to Exits.—(1) In and for the purpose of this by-law, floor area means the total occupied area within the enclosing wall or partition.
- (2) The required total width of exits from any floor area is determined by the number of persons for whose accommodation the floor area is designed or intended, and in no case shall the number of persons be assumed to be less than the number obtained by dividing the floor area by the area per person prescribed in the Table to this by-law.
- (3) The number of persons accommodated on a mezzanine floor discharging on to a floor shall be added to the number of persons accommodated on the latter floor.
- (4) Where any occupancy is not specified in the Table to this by-law and in any case where the provisions of this by-law are inapplicable or where extraordinary circumstances render its application unreasonable the Surveyor may determine the basis on which the total width of exits shall be calculated.

Table 810.

Maximum Area of Floor Space per Person to be Assumed in Determining the Number of Persons to be Accommodated by Exits.

Floor Space per Person Occupancy. in Square Feet. Restaurants, Eating Houses and Dining Rooms 15 Retail Shops and Markets-(a) Ground floor and sales base-30 ments (b) Other floors 60 Office and Show Rooms 100 Warehouses, Bulk Stores, Public Garages and Show Rooms 300 Factories .. •...

- 811. Aggregate Width of Exits.—The required aggregate width of exits from any floor shall be sufficient to provide for the number of persons to be served by those exits, on the basis of 3 ft. 4 in. of width for each 100 persons and an additional width of 20 in. for each additional 100 persons or part of that number; except that-
 - (a) in calculating the number of persons to be served by those exits, there shall be added to the number of persons accommodated on that floor 50 per cent. of the number accommodated on the floor immediately above, 25 per cent. of the number accommodated on the two floors above the last-mentioned floor and 10 per cent. of the number accommodated on the two floors next above, those additional numbers being in each case persons having access to the
 - (b) the aggregate width of exits shall be increased by 20 per cent. in the case of an unsprinklered building of Type 3 Construction; and
 - (c) when fire-isolated stairs are required by these by-laws, the total width thereof shall be not less than 50 per cent, of the aggregate width of exits required by these by-laws.
- 812. Minimum Width of Exits.—Except as required by by-law 2811 of these by-laws in the case of residential flats of Class II Occupancy, every exit shall have a minimum width of 3 ft. 4 in. but a stair serving a floor area accommodating not more than 25 persons may be reduced to 2 ft. 8 in. in width.
- 813. Exits from Buildings of Class IX Occupancy (Public Buildings).—Exits from public buildings of Class IX Occupancy shall be provided in accordance with the requirements of the regulations under Part VI of the Health Act, 1911.
- 814. Change of Width of Exits.—A means of exit shall not be so constructed as to decrease in width, in the direction of travel.
- 815. Construction of Stairways Generally.—(1) Stairways shall By-law 815. be constructed in conformity with the following, that is to say
 - onstructed in conformity with the following, that is to say—

 (a) Winders—the use of winders is prohibited in exit stair—
 ways except in buildings of Class I and Class IV Occupancy.

 (b) G.G. 18/1/67,
 p. 78;
 G.G. 9/12/68,
 p. 3588.

- (b) Treads and Risers-Treads and risers shall-
 - (i) be of uniform dimensions throughout;
 - (ii) be so proportioned that the product of the width of tread, exclusive of the nosing, and the height of the riser in inches shall not be less than 65 nor more than 75; but risers shall not exceed seven (7) inches in height and treads, exclusive of nosing, shall not be less than ten (10) inches wide; but external escape stairs may be of risers not exceeding eight (8) inches in height and treads, exclusive of nosing, not less than nine (9) inches wide.
- (c) **Headroom**—Every stairway shall have a headroom clearance of not less than 7 ft., measured vertically above any landing or above a line connecting the nosings of the stair treads.

(d) Landings-

- (i) Except in winders or geometric stairs where permitted, every stair shall have straight flights with half-space or quarter-space landings at intervals of not more than 17 nor less than two risers, but no stair shall have more than 34 successive risers, whether in two or more flights, without a change of direction.
- (ii) The length and width of a landing shall be not less than the width of the stairway on which the landing occurs, except that in a straight flight the distance between risers on a stairway shall be not less than 36 in.

(e) Guards and Handrails-

- (i) Every stairway shall have a wall or a well secured balustrade or adequate guard on each side.
- (ii) Every stairway when 40 in. or less in width shall have handrails on at least one side, and when more than 40 in. in width shall have handrails on both sides.
- (iii) Where a stairway exceeds 80 in. in width, one or more intermediate handrails continuous between landings, shall be provided, the number and positions of intermediate handrails being such that there shall not be more than 60 in. between any two handrails.
- (iv) Handrails shall be fixed at a vertical height of not less than 34 in. above the nosing of the tread and not less than 36 in. above the landing, and shall be so constructed that there will be no obstruction on or above them tending to break a hand hold.
- (2) Notwithstanding the provisions of sub-bylaw (1) of this bylaw, geometric stairs may be used in a building of any class of occupancy, if the stairs are so constructed that—
 - (a) the centre of the curvature is outside, and distant no less than two-thirds of the width of the stair from, the inner string:
 - (b) the width of the treads, measured at the inner string or balustrade, is at least 8 in., exclusive of nosing or over-
 - (c) all the treads and the risers are of the same respective dimensions; and
 - (d) the risers do not exceed 7 in. in height.

816. Measurement of Width.—The width of a stairway shall be measured—

(a) where the stairway is enclosed on each side with walls, between the finished surfaces of the walls;

- (b) where a stairway has a wall on one side only, between the finished surface of the wall and the inner side of the balustrade; and
- (c) where balustrades are provided on both sides, between the inner surfaces of those balustrades.
- 817. Space under Stairways.—Except in the case of a stairway By-law 817. in a building of Class I, IA, II, III or IV Occupancy and in the case of a reinforced concrete stairway, the space under any stairway G.G. 9/12/66 p. 3588. shall be left entirely open or shall be entirely closed without openings thereto.

Amended by G.G. 9/12/68, p. 3588.

- 818. Interior Stairways—(1) Generally.—Interior stairways shall conform with the requirements of by-law 815 of these by-laws (Construction of Stairways Generally).
- (2) In all buildings exceeding two storeys in height stairways and landings shall be constructed of fire resisting materials.
- 819. Fire-isolated Stairways—General.—Except as in this Part otherwise specified fire-isolated stairways shall conform with the requirements of by-law 815 of these by-laws (Construction of Stairways Generally).
- 820. Construction.—(1) When a stairway is required to be fire-isolated, the walls, ceilings, floors and doors shall provide complete enclosure of the stairway from the room or space served, to the exterior of the building but-
 - (a) a stairway on the uppermost storey need not be enclosed except where the stairway is the only means of exit from that storey or where it provides access to the roof of the building; or
 - (b) where a stairway on the uppermost storey is not enclosed a solid balustrading of incombustible material shall be constructed on that storey to a height of 3 ft. above the level of its floor.
- (2) Walls, floors, ceilings and all construction which supports those walls, floors and ceilings or any part of a fire enclosed stairway or exit shall have a fire-resistance rating of two hours except that in Type I Construction the requirements of by-law 401 (2) of these by-laws shall be observed.
- (3) Where any exit stairway leading from an upper floor to an exit from the building is continued past the level of that exit to provide access to any lower floor, the continuation shall be assumed to be part of that exit stairway and shall be fire-isolated if the exit stairway is required to be fire-isolated.
- (4) Every opening in enclosing walls of a fire-isolated stairway shall conform with the requirements of by-law 704 of these by-laws, except that a door opening on to a street or exterior passageway and not required to be protected pursuant to by-law 707 of these by-laws shall not be required to have a fire-resistance rating.
- 821. Electricity and Gas Service.—Electric or gas service ducts. meters and switchboards shall not be placed or installed within fire-isolated stairways.
- 822. Exterior Stairways—(1) General.—Except as hereinafter specified, exterior stairways shall conform with the requirements of by-law 815 of these by-laws (Construction of Stairways Generally).
- (2) Substitution for Fire-isolated Stairways.—Exterior stairways may be substituted for fire-isolated stairways in buildings not exceeding six storeys in height.

- (3) Materials.—An exterior stairway shall be constructed of metal not less than $\frac{1}{4}$ in. in thickness or of reinforced concrete but in a building not exceeding two storeys in height that stairway may be constructed of jarrah or other approved hardwood not less than $1\frac{3}{4}$ in, finished thickness.
- (4) Openings Protected.—Any door or window opening on, under or within five (5) feet of a required exterior stairway shall be protected, in accordance with the provisions of by-laws 609, 610 and 611 of these by-laws.
- (5) Overhanging Public Space.—An exterior stairway shall not overhang any public space without the written permission of the Council and that permission shall not be given in relation to any road other than a back or side lane.
- 823. Ramps.—(1) A ramp shall not be substituted for a stairway unless the ramp conforms to such of the requirements of this Part for stairways as are applicable.
- (2) A ramp shall be in straight lengths with a landing having a length and a width at least equal to the width of the ramp situate at each change of direction.
- (3) A ramp serving an exit or giving access to an exit shall have a slope not greater than one in eight.
- 824. Outgoing Car Ramps.—The grade of outgoing car ramps from buildings shall not exceed one in twelve for a distance of twelve (12) feet from the street alignment.
- 825. Horizontal Exits.—(1) In and for the purposes of this by-law a horizontal exit means the connection by a bridge, balcony, vestibule, or doorway of two floor areas at substantially the same level, those floor areas being located in the same building and entirely separated from each other by a construction having a fire-resistance rating of two hours.
- (2) Clear Width of Parts.—When vestibules, open-air balconies, or bridges are used as parts of any horizontal exit, they shall be constructed of fire-resisting material and their clear width shall be at least as great as that of the total width of exit doorways opening into them, except that hand-rails may project into this clear width not more than 4 in.
- (3) Gradients.—In any horizontal exit where there is a difference in level between the connected floor areas, gradients shall not exceed those specfied in by-law 823 of these by-laws for ramps; and stairways or steps shall not be used in a horizontal exit in conjunction with a gradient.
- (4) **Doors.**—Every opening used in connection with a horizontal exit shall be protected by a door having a fire-resistance rating of two hours and
 - (a) when located in a fire wall there shall be a door having a fire resistance rating of two hours on each side of the wall, and if practicable a vestibule on one side of the opening; and
 - (b) those doors shall not have any lock or fastening that would prevent their being opened from either side.
- (5) Exits.—There shall be at least one exit accessible to or from the space on each side of a horizontal exit.
- 826. Gangways.—A gangway or a bridge may, with the consent of the Council, be erected over a private lane or right-of-way to connect buildings in the one occupation, but that gangway or bridge shall be constructed of fire-resisting materials and in the case of an enclosed gangway, doors complying with the requirements of by-law 904 of these by-laws shall be provided.

- 827. Height of Exit.—An exit shall have a minimum clear height of 6 ft. 8 in. throughout.
- 828. Aisles and Passages.—Access shall be provided to every exit By-law 828. from each floor by means of continuous aisles or passageways which Amended by

Amended by G.G. 26/2/68, p. 564.

- (a) be so arranged that the occupants of every compartment shall have convenient access at all times to every exit leading from the floor on which such compartment occurs;
- (b) have an aggregate width at least equal to the width required for the exit to which such aisles or passageways discharge, but in no case less than 3 ft. $1\frac{1}{2}$ in., in the case of a building of Class I Occupancy, and 3 ft. 4 in. in the case of buildings of any other class; and
- (c) be of a height throughout of not less than 8 ft., except, where an aisle or passage passes under a stairway the height of the aisle or passage may be reduced to 6 ft. 8 in.
- 829. Doorways.-(1) Any door of an exit doorway shall be so By-law 829. hung and arranged that when open it does not diminish or obstruct the required width of the doorway, passageway, hallway, stairway, or other means of exit and a swinging door in its swing shall not reduce the effective width of any stairway or landing, nor the effective width of a passageway or hallway to less than the minimum required width.

- (2) Any door of an exit doorway shall open in the direction of exit travel, excepting a door in a building of Class I, IA, II or IV Occupancy, or a door serving only a ground floor area of not more than 1,500 square feet, but this requirement does not prohibit the use of a door swinging both inwards and outwards.
- (3) Any door abutting on a street shall be so recessed as not to encroach on the public way, but may open inwards if capable of being locked back.
- (4) Except in the case of a door the sill of which is not more than 2 ft. above ground level, an exit door shall not open immediately on to a flight of stairs, but shall open on to a landing of which the width shall be not less than the width of the door and the length in the direction of travel shall not be less than 3 ft. or half the width of the door, whichever is the greater, and in no case shall the width of a landing when at right angles to the direction of travel be less than the width of the stair required by these by-
- (5) Any door to a fire-isolated stairway shall be self closing, but that door may be kept open by an approved fusible link, if an additional self closing door is fitted in the door opening, in such manner as to cause no obstruction to the stairway when opened and that additional door-
 - (a) is constructed of hardwood of not less than $1\frac{3}{4}$ in. in thickness or of other material having equivalent fire resisting qualities; and
 - (b) if glazed, is glazed with a fire resistant glazing having an area not exceeding 30 per cent. of the area of the door.
 - 830. Door Fastenings.—(1) A door fastening where fitted-
 - (a) on any exit door pursuant to the provisions of these by-laws shall be such that the door may be readily opened from the inside, without the use of a key;
 - (b) on a door across an exit passage shall be such that the door may be readily opened from either side, without the use of a key; and
 - (c) in any case mentioned in paragraph (a) or (b) of this sub-bylaw, shall be maintained in good repair and working

- (2) Any door guard, lock, catch, handle, door pull or any similar appliance shall be affixed to the door of any exit in such manner that when the door is in the fully opened position that appliance does not project or to any extent obstruct the exit.
- 831. Maintenance of Exits.—Every exit shall be maintained in an efficient condition and shall at all times during occupancy of the building be kept readily accessible and clear of obstructions.
- 832. Safety Devices in Refrigerators, Cooling Chambers and Strong Rooms.—(1) A refrigerator or a cooling chamber which is of sufficient size to permit the entry of a person shall be provided with a door having a minimum height and width of two feet which can at all times be operated from both sides without the use of a key.
 - (2) A strong room in any building shall be provided with—
 - (a) internal lighting;
 - (b) a pilot light located outside the room but controlled from within the room; and
 - (c) an approved mechanical bell to be located outside but controllable from within the room.
- 833. Loading Docks.—Every building of Class VI, VII or VIII Occupancy hereafter constructed shall be provided with loading docks and access ways sufficient in size wholly to contain vehicles within the building or on the site occupied by the building and to permit the passage of vehicles from and on to the street, without backing.
- 834. Revolving Doors.—A revolving door may be used in a door-way giving direct access to a street only, but in no case shall a revolving door form part of a means of exit required under these by-laws.

PART 9.

UNITING OF BUILDINGS AND SUBDIVISION OF BUILDINGS BY FIRE RESISTING CONSTRUCTION.

- 901. United Buildings.—(1) Buildings shall be deemed to be united when any opening fitted with an approved door is made in the party wall or in an external wall of those buildings, or when those buildings are so connected that there is an access from one building to the other without passing into the open air.
- (2) Buildings shall not be united except where they and all of them are wholly in one occupancy.
- (3) Buildings shall not be united if, when united and considered as one building only, the buildings would not be in conformity with the provisions of these by-laws, for one building.
- (4) United buildings shall be connected on every floor, except where specially exempted by the Council and that exemption shall only be granted if the means of egress from every portion of the building complies with the requirements of these by-laws.
- 902. Procedure when Buildings no longer United.—Where any buildings deemed to be united to form one building cease to be in one occupancy, the owner thereof, or if the buildings are the property of different owners, then each such owner shall—
 - (a) give notice of the cessation of the one occupancy to the Surveyor;
 - (b) forthwith submit plans and specifications of any work required in order that each building shall conform to the requirements of these by-laws; and
 - (c) have any work carried to completion, as early as practicable after issue of building permit by the Council.

- 903. Stopping up of Openings.—Any opening or gangway connecting openings between buildings deemed to be united to form one building shall be maintained until the consent of the Council has been obtained to their being stopped up and that consent shall not be given unless and until each of those buildings conforms to the requirements of these by-laws.
- 904. Buildings may be Connected.—Buildings not deemed to be united may with the approval of the Council be connected by-
 - (a) a doorway in an external wall or party structure opening on to a stairway, landing or passage, if that doorway does not exceed 56 sq. ft. in area and is protected with a two-hour fire-resisting door complying with the requirements of by-law 609 of these by-laws and that door is so hung as not to obstruct the egress space of any landing or passage; 01.
 - (b) an open gangway or bridge of fire-resisting construction.
- Separation of Flats.—In every building of Class II Occupancy hereafter constructed (including every existing building hereafter converted to a building of Class II Occupancy) every flat shall be separated from every other flat and from any common entrance hall, stair well, or corridor by-
 - (a) walls having a fire-resistance rating of three hours; and
- (b) floors having a fire-resistance rating of two hours; and any of those floors or walls shall comply with the requirements of by-laws 2809 and 2810 of these by-laws.
- Subdivision of Residential and Institutional Buildings.—Any wall or partition between rooms or between a room and a corridor in a building of Class III Occupancy and institutional buildings of Class IX Occupancy shall have a fire-resistance rating of one hour in the case of a building of Type 1 or 2 Construction and of two hours in the case of a building of Type 3 Construction; but any opening in that wall or partition is not required to have a fireresistance rating.
- 907. Separation of Occupancy in Other Buildings.—(1) In a building of Class VI, VII or VIII Occupancy, different occupancies shall be separated by party structures having a fire-resistance rating of one hour; but, where the only occupancies, other than that of the principal occupier, are in the form of a licence or other right without exclusive possession and are open for business only so long as that of the principal occupier is open, compliance with the requirement of this sub-bylaw may be waived by the Council.
- (2) In assembly building of Class IX Occupancy, different occupancies shall be separated by party structures having a fire-resistance rating of four hours in the case of walls and three hours in the case of floors.
- 908. Separation of Different Classes of Occupancy within a Building.—(1) In any building constructed in part as a dwelling of Class I or IV Occupancy, and in part to be used for business purposes of Class V, VI, VII or VIII Occupancy, those parts shall be separated by a party structure when the floor area of the part used for business purposes exceeds 2,000 sq. ft.; and that party structure shall have a fire-resistance rating of two hours.
- (2) In any building constructed in part as a building of Class II or Class III Occupancy, and in part to be used for business purposes those parts shall be separated by a party structure having a fireresistance rating of three hours in the case of a wall and two hours in the case of a floor or a ceiling.
- (3) In any building constructed to contain in part an assembly building of Class IX Occupancy, that part shall be separated from the remainder of the building by a party structure having a fireresistance rating of four hours in the case of a wall and three hours in the case of a floor or a ceiling.

Amended by G.G. 6/2/69, p. 454.

(4) In any building containing mixed Occupancies of Class V, VI, VII or VIII, the various classes of Occupancy shall be separated by a party structure conforming to the requirements of sub-bylaw (1) of by-law 907 of these by-laws, unless otherwise approved by the Council.

By-law 909. Amended by G.G. 11/3/66, p. 699; G.G. 18/1/67, p. 78; G.G. 9/12/68, p. 3588.

- 909. Garages Attached to Buildings.—(1) A commercial garage, motor repair shop or petrol selling station shall not be located within or attached to another building, unless it is separated from every other Occupancy by a party structure having a fire-resistance rating of four hours in the case of a wall and three hours in the case of a floor.
- (2) A private garage may be attached to a building of Class II or III Occupancy of Type 1, 2 or 3 Construction if that garage is separated from the rest of the building by a wall having a fire-resistance rating of one hour or by a floor having a fire-resistance rating of two hours, or by both.
- (2a) A private garage may be attached to a dwelling of Class I or IA Occupancy of Type 1, 2 or 3 construction, if it is separated from the dwelling by a single brick wall or block wall extending—
 - (a) where a ceiling of sheet metal, fibrous plaster or asbestos is incorporated in the construction of the garage, to the height of the ceiling; and
 - (b) in any other case, to the underside of the roof of the dwelling.
- (3) In the case of a private dwelling of Class I or IA Occupancy and Type 5 (wood frame) Construction, the Council may approve the attachment of a private garage if it is lined internally on the walls and ceiling with 3/16th in. asbestos or with $\frac{3}{3}$ in. plaster.
- (4) In the case of a building of Class I or IA Occupancy, a garage may— $\,$
 - (a) be constructed below the floor of the dwelling, if the floor has (as a minimum requirement) the undersides of the joists covered with fibrous plaster of not less than \(\frac{3}{3} \) in. in thickness or with sheet metal and, in the case of buildings of Type 5 construction, if the walls are sheeted with asbestos of 3/16th in., or fibrous plaster of \(\frac{3}{3} \) in., minimum thickness; and
 - (b) have an opening to a house, if that opening is not wider than 3 ft. and is closed by a solid cored door having a minimum thickness of $1\frac{1}{2}$ in.;
- (5) A private garage may be attached to a building of a class, other than Class I or IA Occupancy, if the garage is separated from the rest of the building by a wall having a fire-resistance rating of four hours and a floor or a ceiling of three hours fire-resistance rating; and any opening in the wall shall be protected by a self-closing fire door with a fire-resistance rating of two hours, and any door sills between the Occupancies shall be raised at least 12 in.
- (6) The floor of any garage shall be of concrete or other hard incombustible material.
- (7) Where fire-resistance ratings of four hours for walls and three hours for floors are required by this by-law, those ratings may be reduced to three hours and two hours, respectively, if a sprinkler system is installed in accordance with the requirements of the Fire Underwriters' Association, being Item 23 of the Appendix.
- 910. Separation of Different Types of Construction.—Where different types of construction in a building are separated by a fire-resisting structure, that structure shall have a fire-resistance rating of four hours in the case of a wall and of three hours in the case of a floor, including its beams, girders and trusses.

- 911. Limitation of Floor Area.—(1) A building or portion of a building of Type 3, 4 or 5 Construction used as a shop, warehouse or factory shall not extend to more than 35,000 square feet total floor area, or where a sprinkler system is installed to more than 55,000 square feet whether on one or more floors, unless divided by walls having a fire-resistance rating of four hours or by floors having a fire-resistance rating of three hours, in such a manner that the total floor area within any division shall not exceed 35,000 and 55,000 square feet, respectively except that-
 - (a) the Council may consent to a larger area, subject to satisfactory provision being made and maintained for lessening, as far as reasonably practicable, danger from fire, but so that the consent expires when the building ceases to be used for the purpose in respect of which the consent was given: and
 - (b) this provision does not apply to assembly shops and similar buildings one storey in height, where the manufacturing process requires an undivided area.
- (2) A staircase or lift well connecting two or more divisions shall be fire-isolated by walls having a fire-resistance rating of three hours.
- (3) Any door opening on to a staircase or lift well connecting two or more divisions shall be a two-hour fire door.

(Note: Reference should also be made to by-law 3012 of these by-laws.)

912. Additions to Existing Buildings.—A building shall not hereafter be added to or extended on any site so as to exceed the limits of undivided area as fixed in this Part but this by-law does not prohibit the extension of any building heretofore lawfully erected which exceeds the limiting area as set forth in this Part, if that extension complies with the area limitations fixed by this Part and is separated from the existing building by a fire wall.

PART 10.

FIRE PROTECTION REQUIREMENTS FOR CLASS IX OCCUPANCY.

PART 11.

ROOM SIZES AND HEIGHTS.

1101. Minimum Number of Rooms.—(1) Every building of Class I or IA Occupancy shall comply with the requirements of by-law G.G. 9/12/68, 2500 of these by-laws.

Amended by G.G. 9/12/68, p. 3588.

- (2) Every building of Class II Occupancy shall comply with the requirements of by-law 2807 of these by-laws.
- 1102. Minimum Size of Rooms.—(1) Except as provided elsewhere in these by-laws, every habitable room shall have a minimum floor area of not less than 80 square feet.

 By-law 1102. Amended by G.G.9.9/12/68.
 - Amended by G.G. 9/12/68, p. 3588.
- (2) Every habitable room shall be not less than 8 ft. wide in its minimum dimension, except a kitchen or a sleepout each of which may have a minimum width of 7 ft.
- (3) A kitchenette which is constructed in the form of an annexe to a habitable room and separated therefrom by an unobstructed opening not less than five feet wide and seven feet high shall not be deemed to be a separate habitable room.
- (4) In every tenement in buildings of Class I, IA, II and IV Occupancy there shall be one living room with a superficial area of not less than 144 sq. ft. and a minimum width of not less than 10 ft. and one bedroom with a minimum area of not less than 120 sq. ft.

By-law 1103. Amended by G.G. 9/12/68, p. 3588.

- 1103. Minimum Height of Rooms in Buildings of Class I, IA, II, III and IV Occupancy.—(1) The minimum height from floor to ceiling of a habitable room shall be not less than eight feet.
- (2) Where a habitable room of less than nine feet in height from floor to ceiling is contained in a building having a roof pitch of less than fifteen degrees, the topmost ceiling of that building shall be insulated by material or a combination of materials that will give a 'U' factor of not more than .25.
- 1104. Sleepouts.—Sleepouts shall comply with the provisions of by-law 1203 of these by-laws as regards light and ventilation and shall have an average height of not less than 8 ft., a minimum height of not less than 7 ft., and a floor area of not less than 80 sq. ft.
- 1105. Minimum Height of Rooms in Office Buildings.—In a building of Class V Occupancy, the height of any room measured from floor to ceiling shall except as otherwise provided by these by-laws, be not less than 9 ft., in any part.
- 1106. Minimum Height of Rooms in Shops.—The height or, where the ceiling is pitched or sloping, the minimum height from floor to ceiling, or if there is no ceiling to the underside of the rafters or underside of floor next above, as the case may be, in every room hereafter constructed or adapted in a building of Class VI Occupancy shall not be less than 10 ft.; but—
 - (a) in the case of a room not exceeding 450 sq. ft. in area lighted and ventilated in conformity with the requirements of by-laws 1201 (1) (a) or 1202 of these by-laws the height may be reduced to 9 ft.; and
 - (b) where the ceiling is pitched or sloping the minimum height in any part shall not be less than 9 ft.
- 1107. Minimum Frontage of Shops.—The minimum frontage to a street or public place of any building other than a kiosk, hereafter constructed or adapted as a building of Class VI Occupancy, shall be 16 feet 6 inches.
- 1108. Minimum Height of Rooms in Warehouses.—The minimum height or, where the ceiling is pitched or sloping, the minimum height from floor to ceiling or, where there is no ceiling, to the underside of the rafters or floor next above, in every room hereafter constructed or adapted in a building of Class VII Occupancy shall not be less than 9 ft., and where the circumstances so warrant, the Council may require a greater ceiling height or the installation of a system of mechanical ventilation complying with the provisions of Part 12 of these by-laws, or both.
- 1109. Minimum Height of Rooms in Factories.—The height or, where the ceiling is pitched or sloping, the minimum height from floor to ceiling or, where there is no ceiling, to the underside of the rafters or underside of floor next above, in every room hereafter constructed or adapted in a building of Class VIII Occupancy shall not be less than 9 ft. and the Council may, on the recommendation of the Chief Inspector of Factories, in any particular case, require a greater height or the installation of a system of mechanical ventilation complying with the provisions of Part 12 of these by-laws, or both.
- 1110. Public Buildings.—The size and height of rooms, passages, and corridors in public assembly and institutional buildings shall conform to the requirements of regulations made under Part VI of the Health Act, 1911.

- 1111. Bathroom and Water Closets.—(1) In every building of By-law 1111. Class I, IA or IV Occupancy—

 Amended by G.G. 104 (86)
 - (a) one bathroom shall have a minimum width of 5 ft. and a floor area not less than 30 sq. ft. or, where a water closet is incorporated within the bathroom, not less than 40 sq. ft.; and
 - (b) any additional bathroom attached to and opening upon a bedroom and intended for the exclusive use of the occupants of that bedroom shall have a floor area not less than 30 sq. ft. and may incorporate within it a water closet.
 - (2) In every building of Class II or III Occupancy—
 - (a) every bathroom intended for the use of the occupants of more than one bedroom shall have a floor area not less than 30 sq. ft. or, where a water closet is incorporated within the bathroom, not less than 40 sq. ft.; and
 - (b) every bathroom attached to and opening upon a bedroom and intended for the exclusive use of the occupants of that bedroom shall have a floor area not less than 30 sq. ft. and may incorporate within it a water closet.
- (3) The height of a bathroom or of a water closet shall be not less than 7 ft. 6 in. except that in the case of a water closet that has no overhead cistern, the height may be less than 7 ft. 6 in. but not less than 7 ft.
- (4) A Council may permit the construction of a combined bathroom and laundry if-
 - (a) the floor area is not less than 65 square feet; and
 - (b) no copper is installed but provision is made for the supply of hot water either by a hot water system or by an electrical or gas heater.
- (5) Every water closet shall have a floor area not less than 13 sq. ft. with a minimum width of 2 ft. 8 in.
- (6) A Council may permit the construction, in buildings of a Class II Occupancy, of a combined bathroom, laundry and water closet, if-
 - (a) the floor area of the combination is not less than 78 sq. ft. and each of its walls, measured horizontally, is not less than 5 ft.; and
 - (b) the closet pan is enclosed within a closet having a door, to ensure privacy, and an area of not more than 18 sq. ft. .
- (7) A shower recess forming part of a bathroom, laundry, ablution area or other room in a building of any class of occupancy shall be so constructed as to have a floor area of at least $7\frac{1}{2}$ sq. ft., a minimum width of 2 ft. 6 in. and a minimum height of 7 ft.
- (8) A shower room in any class of occupancy, not forming part of a bathroom, laundry, ablution area or other room, shall be so constructed as to have a floor area of at least 15 sq. ft. and a minimum width of 2 ft. 6 in. and as to provide a drying area.
- (9) A shower room, wherever constructed, shall be ventilated in accordance with by-law 1201 of these by-laws.
- (10) Where glass is used in a shower screen, it shall be either wired glass or safety glass of a minimum thickness of \(\frac{1}{4} \) in.
- -(1) The average height of the walls of any by-law 1112.

 t less than 7 ft. 6 in., measured from the floor deed by G.G. 9/12/68, p.3589. 1112. Laundries.laundry shall be not less than 7 ft. 6 in., measured from the floor level to the underside of the rafters.
- (2) A laundry shall be not less than 5 ft. in width and the floor area shall, where the laundry is equipped with a single wash trough and a washing machine, only, be not less than 42 sq. ft. and, in every other case, be not less than 50 sq. ft.

Amended by G.G. 19/3/68, p. 763; G.G. 9/12/68, p. 3589.

- 1113. Basements Used for Storage Purposes.—Any cellar or basement used for storage purposes only shall have a minimum ceiling height of 8 ft. with a minimum headroom under beams, ducts or other obstructions of 7 ft.
- 1114. Car Parking Buildings.—Provision shall be made in car parking buildings for a minimum clearance under beams of 7 ft.
- 1115. Outbuildings, Garages, etc.—Any outbuilding or garage appurtenant to a building of another class shall comply as regards size and height with the provisions of Part 28 of these by-laws.

By-law 1116. Amended by G.G. 9/12/68, p. 3589.

- 1116. Projections and False Ceilings.—Notwithstanding anything contained in this section, in buildings of Class II, III, IV, V, VI, VII or VIII Occupancy—
 - (a) beams, service pipes, or ducts may project below the minimum height prescribed, if the area in plan of those projections does not exceed 20 per cent. of the floor area of the room; with a minimum clear height of 8 ft. or, in the case of buildings of Class VI Occupancy, with a minimum clear height of 9 ft.; and
 - (b) false ceilings shall be constructed at a height of not less than 7 ft. 6 in. in lavatory blocks, and at a height of not less than 8 ft. in corridors, passages and recesses, except that in the case of buildings of Class II, III or IV Occupancy, or of air conditioned buildings false ceilings may be constructed at a height of 7 ft. 6 in. in corridors, passages and recesses; and

in buildings of Class I and IA Occupancy-

- (c) the minimum clear height of a beam or plate in a verandah shall be 6 ft. 6 in.; and
- (d) false ceilings may be constructed in corridors and non-habitable rooms at a height of not less than 7 ft. 6 in.
- 1117. Mezzanine Floors.—Mezzanine floors shall comply with the requirement of by-law 2107 of these by-laws.

PART 12.

LIGHT AND VENTILATION.

Division I—Special Requirements for Buildings of Certain Classes.

Classes I, IA, II, III and IV Occupancies.

Heading. Amended by G.G. 9/12/68, p. 3589.

By-law 1201. Amended by G.G. 9/12/68, p. 3589. 1201. Habitable Rooms, Laundries and Bathrooms.—(1) in every building of Class I, IA, II, III or IV Occupancy hereafter constructed or adapted—

- (a) every habitable room and enclosed laundry shall-
 - (i) have one or more windows opening directly into the external air with superficial area clear of sash frames and free from any obstruction to the light equal to at least one tenth of the floor area of the room and so constructed that a portion of such window equal to at least one-twentieth of such floor area is capable of being opened, at any one time; and the opening shall extend to at least 6 ft. 6 in. above the floor level; and
 - (ii) be provided with air bricks, registers, vents, cowls, or ducts at or near the level of the ceiling and of which the total unobstructed area shall be not less than 24 square inches or 24 square inches for each 100 sq. ft, of floor area, whichever is the greater; and

- (b) every bathroom shall be lighted and ventilated in accordance with the provisions of paragraph (a) of this sub-bylaw but a bathroom may be provided with artificial lighting and a system of mechanical ventilation complying with the requirements of Division III of this Part.
- (2) Without limiting any other provision of this Part, where any building of Class I, IA, or IV Occupancy is hereafter constructed or adapted, so as to have windows in external walls that face one another, that building shall be so constructed or adapted that the facing walls are at least 6 ft. apart and any overhanging eaves between them are at least 5 ft. apart.
- (3) Where, by reason of the enclosure of a verandah, sleep-out or other structure, the natural light to, and the entry of external air by, the window or windows, of a habitable room is obstructed, an alternative window or windows, complying with the provisions of paragraph (a) of sub-bylaw (1) of this by-law shall be provided in another external wall of that room; but if—
 - (a) there is an unobstructed opening, from the enclosure to the room, having—
 - (i) a height of not less than 7 ft. and a width of not less than 5 ft.; and
 - (ii) piers, formed by the wall of the room, on either side of the opening, not exceeding 22½ in. in length; and
 - (b) the enclosure, itself, incorporates adequate windows, in conformity with these by-laws,

the enclosure is not deemed to obstruct natural light or the entry of external air, and is deemed to form a part of the room.

- (4) The provisions of subparagraph (i) of paragraph (a) of subbylaw (1) of this by-law do not apply to an enclosed laundry in a building of Class II Occupancy, where that laundry is equipped with a single wash trough and a washing machine, only, and the laundry is provided with—
 - (a) mechanical ventilation in accordance with the table to bylaw 1221 of these by-laws; and
 - (b) artificial lighting.
- 1202. Common Dining Rooms and Kitchens, etc.—Notwithstanding the provisions of by-law 1201 of these by-laws, kitchens and common dining rooms, lounges and similar public rooms in buildings of Class III Occupancy, and catering flats and kitchens of buildings of Class VI Occupancy may be lighted—
 - (a) by means of roof or ceiling lights having a total superficial area free from all obstructions to the light of not less than one-tenth of the floor area subject to the provision of an approved system of natural ventilation or of a system of mechanical ventilation complying with the requirements of Division III of this Part; or
 - (b) by means of artificial lighting and air-conditioned ventilation as required by these by-laws.
- 1203. Sleep-outs.—Any specially constructed sleep-out or enclosed verandah attached to a dwelling and complying with the requirements of by-law 1104 of these by-laws may be approved if a length not less than that of the longest side is enclosed above a dado which does not exceed 3 ft. 6 in. in height with windows having a height of not less than 3 ft. and not less than 50 per cent. of the windows are constructed with adjustable glass blade louvres or, where louvres are not used, if the room is provided with fixed ventilation to the amount of 50 sq. in. of ventilated openings for each 100 sq. ft. of floor area.

Class V Occupancy-Office Buildings.

By-law 1204. Amended by G.G. 18/1/67, p. 79.

- 1204. General Requirements.—Every room constructed or adapted in a building of Class V Occupancy shall be provided with light and ventilation as prescribed in by-law 1201 (1) (a) of these by-laws, except that—
 - (a) roof or ceiling lights may be substituted for or provided in addition to windows;
 - (b) no part of the floor of the building shall be distant more than 40 feet, and no part of the building used as an office more than 30 feet or, where approved mechanical ventilation is provided, 40 ft., from a clear unobstructed window or skylight; the distance being in each case measured horizontally:
 - (c) where any part of the floor is at a distance from the nearest window greater than twice the height of the head of the window above the floor that part shall be lighted by roof or ceiling lights or by artificial lighting in conformity with Division II of this Part; and
 - (d) where roof or ceiling lighting is provided, an approved system of natural ventilation or a system of mechanical ventilation complying with the requirements of Division III of this Part shall be installed.

Class VI Occupancy-Shops.

- 1205. General Requirements.—Every building of Class VI Occupancy, other than a hotel bar, eating house, dining-room or kitchen, hereafter constructed or adapted, shall be provided with natural light and ventilation in accordance with the provisions of by-law 1201 (1) (a) of these by-laws, except that—
 - (a) natural lighting from roof or ceiling may be substituted for lighting from windows;
 - (b) the clear unobstructed area of the windows or skylights may be reduced to one-twentieth of the floor area, onehalf of the windows or skylights being openable and so located as to provide effective through-ventilation;
 - (c) where any part of the floor is at a distance from the nearest window greater than twice the height of the head of the window above the floor that part shall be lighted by roof or ceiling lights or by artificial lighting in conformity with Division II of this Part;
 - (d) every lock-up shop, the depth of which exceeds twice its width, shall be provided with an approved system of mechanical or induced ventilation, unless through, natural ventilation, approved by the Council, can be provided;
 - (e) an approved system of mechanical ventilation shall be provided where adequate natural ventilation cannot be provided; and
 - (f) natural light and ventilation may be omitted, subject to the building being artificially lit in accordance with Division II of this Part, the installation of an approved system of mechanical ventilation or air conditioning complying with the requirements of Division III of this Part.

1206. Hotel Bars, Eating Houses and Dining Rooms.—Every bar of a licensed premises and every eating house or dining room shall be provided with—

(a) natural light and ventilation as specified in by-law 1201 of these by-laws, except that the required registers, vents, cowls or ducts shall be fixed in the ceiling and carried through above the roof;

- (b) natural light as prescribed in paragraph (a) of this by-law and a system of mechanical ventilation or air conditioning complying with Division III of this Part; or
- (c) artificial lighting and a system such as is mentioned in paragraph (b) of this by-law.

Class VII Occupancy-Warehouses.

- 1207. General Requirements.—(1) Every room used for the display or sale of goods shall be provided with light and ventilation as prescribed by by-law 1205 of these by-laws.
- (2) Every room used for bulk storage only shall be lighted in accordance with by-law 1205 of these by-laws and shall have, fixed near the ceiling, registers, vents, cowls, or ducts having an effective airway clear of all obstructions of not less than 12 square inches for each 100 square feet of floor area, except that natural ventilation may be dispensed with where a system of mechanical ventilation of a capacity approved by the Surveyor, having regard to the nature of the storage for which such room is intended, is installed.

Class VIII Occupancy-Factories.

1208. General Requirements.—Every room in a building of Class VIII Occupancy shall be provided with light and ventilation in accordance with the provisions of any regulations under the Factories and Shops Act, 1963.

Class IX Occupancy-Public Buildings.

1209. General Requirements.—Every public building shall be lighted and ventilated in accordance with the provisions of the regulations under Part VI of the Health Act, 1911.

Division II-General Provisions for Lighting and Ventilation.

- 1210. Change of Use.—If the use or occupancy of any building is changed involving a change of class or use, that building shall be altered to provide light and ventilation as required by these by-laws for the use or occupancy to which the building is changed.
- 1211. Artificial Lighting.—Where artificial lighting is required by these by-laws, or is installed in any building, that artificial lighting shall conform with the requirements of the S.A.A. Code, being Item 24 of the Appendix.
- 1212. Minimum Value of Illumination.—(1) The illumination value shall not be less than the lower illumination value set out opposite the description of the particuar task in Tables 2 and 3 of the S.A.A. Code, being Item 24 of the Appendix.
- (2) Without prejudice to the additional illumination required by the nature of the task, a minimum value of illumination of 5 foot-candles shall be provided over all the working area.
- (3) A minimum value of illumination of 2 foot-candles shall be provided for all passages, corridors, stairways, exits and spaces other than working areas.
- 1213. Water Closets.—Water closets and air locks shall be lit and ventilated in accordance with any by-laws made under the Metropolitan Water Supply, Sewerage and Drainage Act, 1909.
- 1214. Sub-floor Ventilation.—Sub-floor ventilation shall be in conformity with the provisions of by-law 2109 of these by-laws.

- 1215. Lighting of Corridors, etc.—Any corridor, passageway, stairway or landing shall be provided with natural or artificial lighting and artificial lighting shall be provided in any corridor, passageway, stairway or landing likely to be used at night.
- 1216. Lighting and Ventilation of Basements.—(1) Any basement or room below the level of the street shall be provided with light and ventilation as specified in these by-laws for its class of occupancy, but where the requisite natural light and ventilation cannot be obtained in any basement or room, a system of artificial lighting and a system of mechanical ventilation complying with the requirements of this Part shall be installed.
- (2) With the approval of the Council the provisions of this bylaw in relation to mechanical ventilation may be modified or remitted in the case of a room used solely for storage purposes.
- 1217. Pavement Lights.—(1) Any pavement light or grating to an area shall be enclosed by solid masonry or brickwork surmounted by a proper stone kerb, and be covered with an approved horizontal iron grating, or be fitted with floor lights not greater than 4 in. square or less than 4 in. thick set in metal frames, level with the surface of the footway, and secured to the kerbing by being run thereto with lead, zinc or other approved material which shall be maintained in good order and condition, to the satisfaction of the Council.
- (2) Subject to the approval of the Council, prisms set in reinforced concrete may be used in lieu of the materials prescribed by sub-bylaw (1) of this by-law.
- (3) A light or area shall not extend beyond the building line under the footway in any public street and shall not be more than 6 ft. in length, unless supported by iron or steel or reinforced concrete joists or beams.
- 1218.—Skylights.—Any skylight in a verandah or building and the sloping sides of any lantern light shall be glazed in accordance with the provisions of by-law 709 of these by-laws.
- 1219. Openings between Adjacent Occupancies.—An opening in the external wall of a building that is built within three feet of land in another occupancy overlooked by the opening shall not be taken into account when providing openings to comply with this Part

By-law 1220. Amended by G.G. 18/1/67, p. 79.

- 1220. Exemptions.—(1) The provisions of this Division do not apply to a room used solely as a strong room or for the purpose of storage, in which case the room may, if ventilated by natural or artificial means to the satisfaction of the Council, be built without windows.
- (2) Where a strongroom is not frequented by the public, ventilation of that room may be omitted.
- (3) The provisions of this Division do not apply to a room of a radio broadcasting studio or a television studio that is used for the actual broadcast or telecast and is ventilated and lighted by artificial means, to the satisfaction of the Council.

Division III.—Mechanical Ventilation.

- 1221. General.—(1) In this Division "air change" means the complete replacement of the air in a room or building by an equal quantity of fresh air drawn from outside the room or building from a source free from contamination and impurity.
- (2) A system of mechanical ventilation or air conditioning shall be installed where there is and by reason of there being, no natural ventilation as required by these by-laws.

- (3) Where a system of mechanical ventilation is used in place of natural ventilation, the system shall be operated at all times when the area it ventilates is occupied.
- (4) The requirements laid down in the Table to this by-law are the minimum capacity of the ventilating equipment which shall be installed.
- (5) Re-circulation of air shall not be permitted in the case of bathrooms, sanitary compartments and water closets, garages or rooms where noxious or dangerous fumes or gases are likely to occur. or of kitchens, hospitals for infectious diseases, laundries, dry cleaning establishments, or of any section of a building where the trade or occupation contaminates the air.
- (6) Re-circulation of air may be permitted in cases other than those mentioned in sub-bylaw (5) of this by-law if added fresh air is introduced in accordance with the requirements of this Part.

TABLE 1221.

Minimum Requirements for Mechanical Ventilation.

	0 4 0	71100 101	1.1200114111061 V CITETIONIOII.
	No. of	Cubic	
670 1111	air	feet per	
Class of Building	changes	minute	Remarks
	per	per	
·	hour	person	
Class V			
Offices	6	30	
Om.000		30	
Class VI Shops, including De-	6		
partmental Stores.			
Chain Stores, Sales			
Rooms and Base-			
ments			*
Public Dining Rooms	12		
and Eating Houses Kitchens and Serveries			
Kitchens and Serveries	30		Kitchens and Serveries shall be so
			ventilated that there shall be no
			flow of air from such kitchen or
Garages and Service	15		servery to other rooms.
Stations	10		
15500015115			
Class VII			
Warehouses	4		Additional number of changes per
			hour may be required having
			regard to the nature of the con-
Class VIII			tents.
Factories	6	30	Where the process being carried out
ractories	U	30	introduces contamination into the
			atmosphere or is liable to render
			the atmosphere injurious through
•			heat and excessive moisture,
			special provisions shall be made to
			reduce such contamination, heat
			or moisture.
Class IX			-
Theatres and Audit-	10	30	Installation to be in accordance
oriums; Dance Halls			with the requirements of the regu-
			lations under Part VI of the Health Act, 1911.
Special Cases			ironium riot, 1911.
Laundries	15		
Bathrooms		50*	*Cubic feet per minute per bath
Sanitary Compartments	10	50*	*Cubic feet per minute per toilet
	_		fixture.
Basements, general	6		Unless occupancy requires a greater
Hotel Bars	0		number of air changes.
notel Bars	8		

- 1222. Sources of Air.—Air for ventilating purposes shall be drawn from the exterior of the building only; any intake being so located that the air entering the system contains no bacteria, dust, odour, toxic substance or moisture other than is contained in the normal exterior air of the locality in which the building is situated.
- 1223. Discharge of Foul Air.—Foul or vitiated air shall not be discharged from a mechanical exhaust ventilating system to any place where it may become a nuisance.
- 1224. Design and Construction.—Any system of mechanical ventilation or air-conditioning used in buildings constructed under the provisions of these by-laws shall be designed and constructed in accordance with accepted good commercial practice.
- 1225. Air-conditioning.—(1) Where an air-conditioning plant is installed at least 12 and one half $(12\frac{1}{2})$ cubic feet of fresh air per person per minute shall be provided; but re-circulation of other air may be permitted except in the case of uses where prohibited by by-law 1221 (5) of these by-laws.
- (2) Any air-conditioning plant shall be tested with regard to conditions of temperature, humidity, and air movement to the satisfaction of the Surveyor.

Division IV.-Light Courts.

- 1226. Definitions.—In this Division unless inconsistent with the context or subject matter—
 - "angle of light" in relation to any window in a wall of a light court means the angle formed by the vertical plane of the face of that wall and a line drawn from a point in the vertical plane at the level of the lowest part of that window bisecting diagonally a rectangle having for two of its sides the height and the width of the light court.
 - "height" in relation to a light court means the vertical distance measured—
 - (a) from the lowest part of the lowest window set in any wall of the light court that admits light through that window to any room or floor; or
 - (b) where the bottom of a light court is formed by the roof of a storey in which a skylight is set, admitting light to that storey, from the lowest point of the ceiling surrounding that skylight or, if there is no ceiling, then the lowest part of the skylight,
 - to a horizontal plane at the highest point of the wall opposite that in which the lowest window is set or, where there is no wall opposite, then, of the wall in which that window is set.
 - "light court" means a court or unoccupied space wholly open at the top and constructed or adapted for admitting light to a building and includes such parts of light courts of an adjoining building abutting on the common boundary of any buildings as will when combined, form a common court if the reciprocal light easements thereover have been permanently

created by endorsement on the titles of the land on which the buildings are erected and includes also a street, way or lane over which the building is permanently entitled to access of light.

- "totally enclosed court" means a light court enclosed on four sides by the walls of a building and any boundary of the site on which an adjoining owner has the right to build is for the purposes of this Part deemed a wall of the building.
- "width" in relation to a light court means the shortest horizontal distance from the face of a wall of that court at the level of the lowest window to the vertical plane of the face of the wall or parapet on the opposite boundary of the light court, or, if there be no opposite wall, to the vertical plane of the opposite boundary of the light court.
- 1227. Required Angle of Light.—(1) Any window abutting on a By-law 1227. light court other than a window lighting a corridor, lavatory or Amended by sanitary convenience, shall have an angle of light not less than the angle of light resultant from the ratio of height to width of the light court in the Table to this by-law applicable to that window and shall receive unobstructed light from the sky at that angle of light; but where the opposite boundary of the light court on which the window abuts is also the boundary of an adjoining property the window need not receive that unobstructed light but shall be deemed to have the required angle of light if a window at the same light level erected on the opposite boundary of the light court would have the angle of light required under that Table.

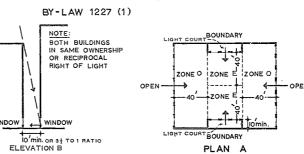
Amended by G.G. 9/12/68, p. 3589; G.G. 6/2/69, pp. 454-5.

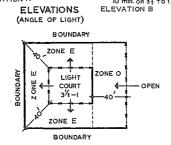
(2) The provisions of the Table to this by-law shall not apply to windows of buildings of Class III other than those erected in residential and residential flat areas, or buildings of Classes V, VI, VII and VIII which are lighted from a court with a side open to a street or from unoccupied space along the entire length of the side or rear of the building having an angle of light of 2 to 1, if the width of that court is not less than one-half of its depth measured from the face of the building.

TABLE 1227.

Class of Building	Angle of Light		
Buildings of Class I, IA, II, also buildings of Class III erected in residential and resi- dential flat areas	These buildings shall comply with the provisions of Part 2 of these by-laws		
Buildings of Class III other than those erected in residential and residential flat areas, also buildings of Class IV, V and VIII Occu- pancy	$3\frac{1}{2}$ to 1		
Buildings of Class VI and VII	5 to 1		

LIGHT COURT ENCLOSED

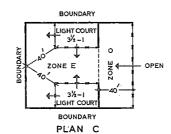


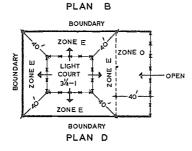


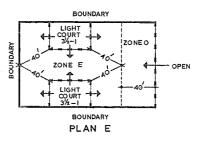
OF BUILDING

BOUNDARY

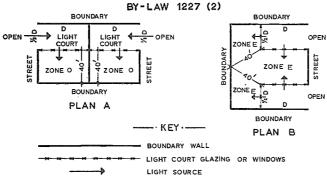
ELEVATION A







LIGHT COURT TO STREET



EXPLANATORY NOTES.

LIT FROM ENCLOSED COURT

LIT FROM STREET OR OPEN SPACE, HAVING HEIGHT RESTRICTIONS OF 2:1

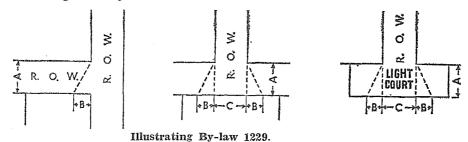
- (1) Diagrams are to show the directions and areas lit from a source.
- (2) In all cases windows to be not less than 1/10th of "Zone."
- (3) Minimum width or breadth of light court 10 ft.
- (4) Maximum distance from glazing 40 ft. if office building is fully airconditioned with a central air-conditioning system.

ZONEE ZONE O

(5) 30 ft. in all other cases.
(6) Plan "A" and "B". (By-law 1227 (2).) Light source horizontal would allow maximum height building—say 20 storeys on narrow sites.

1228. Minimum Widths.—(1) The minimum width of any light court shall be-

- (a) 10 ft. in the case of any building of more than one storey;
- (b) in the case of light courts having required windows in one or more walls, not less than such width exceeding 10 ft. as may be necessary to comply with the provisions of Table 1227 to these by-laws; and
- (c) not less than one-sixth of the height of the light court and in no case less than 10 ft. in the case of a light court lighting a corridor, lavatory or sanitary convenience only, and not containing required windows.
- (2) Ventilating ducts serving lavatories and sanitary conveniences which are mechanically ventilated or air-conditioned shall comply with the requirements of any by-laws made under the Metropolitan Water Supply, Sewerage and Drainage Act, 1909.
- 1229. Courts Formed by Streets or Rights-of-Way.—Where a street or right-of-way being a light court abuts wholly or partly on a building and is intersected by or connected with another street, lane or right-of-way at right angles thereto, the Surveyor may permit windows, not having the required angle of light, to be constructed in that section of the wall of the building abutting on the light court and located within a distance of half the width of the light court on one or both sides of the intersecting street, lane or right-of-way.



Distance "B" = $\frac{1}{2}$ "A."

Windows in space "B" may be treated as windows in space "C."

a totally enclosed court, wholly or in part open at the top is constructed or used for admitting light and air to a building of Class I, IA, II, III or V Occupancy and the height of the court from the eaves or top of the parapet to the ceiling at the ground storey exceeds the length or breadth of the court, then ventilation shall be provided by means of be provided by means of-

- (a) a system of mechanical ventilation capable of giving six changes of air per hour and designed to introduce plenum air from a clean source and to distribute the air from the bottom of the light court in such a manner as to ensure even distribution over any part of the court pierced by windows, louvres, or vents; or
- (b) a flue constructed between the lower end of the court and a fine constructed between the lower end of the court and the outer air having a thoroughway, the least sectional area of which shall measure not less than 5 square feet or one-twentieth of the average horizontal area of the court, whichever is the greater, being not less than 18 in across in any direction and being constructed in such a manner that it can be cleaned out; but in no case shall the maximum sectional area of the ventilating flue be required to exceed 20 square feet.

- (2) Where a court is situated upon an allotment boundary and at the time of construction of the court the walls of buildings on adjoining allotments are not such as to make the provisions of this by-law applicable—
 - (a) the flue required by paragraph (b) of sub-bylaw (1) of this by-law; or
 - (b) the system of mechanical ventilation required by paragraph (a) of that sub-bylaw,
- shall be provided during construction of the court or approved provision made for future installation of the flue or the system, as the case may be, at such time as the court becomes completely enclosed.
- (3) The owner of the building in connection with which the light court is constructed shall, if and when called on by the Council, complete the installation of a system of mechanical ventilation as by this by-law prescribed but ventilation of totally enclosed light courts is not required for light courts of two or less storeys in height.
- 1231. Access to Light Courts.—In any closed court there shall be means of access at the lowest level.
- 1232. Erections in Light Courts.—(1) Vent ducts, flues, service pipes, and erections of like nature are permitted in light courts if they are of fire-resisting materials, but where their combined area exceeds 10 per cent. of the area of the light court, the area of the light court shall be increased by the equivalent of that excess percentage.
- (2) For the purposes of this by-law, the area of the erections mentioned in sub-bylaw (1) thereof shall be their horizontal projection between any two floors of a building.

PART 13.

PROJECTION BEYOND STREET ALIGNMENT.

- 1301. Construction of Projections.—(1) Except as provided in Part 28 of these by-laws, every coping, cornice, string course, fascia, window dressing, portico, balconette, bridge connecting buildings, balustrade, architectural projection or decoration, where projecting beyond the street alignment, shall be of brick, tile, stone, artificial stone, slate, cement, or other fire-resisting material approved for the purpose by the Council.
- (2) A projection mentioned in sub-bylaw (1) of this by-law shall not form part of the structural design of the building.
- (3) Eaves, soffits, and barge boards to any overhanging roof, if within 2 ft. 6 in. of any adjoining building or land in other occupation, shall be of fire-resisting materials, unless separated by brickwork at least 9 in. thick, or reinforced concrete 4 in. thick projecting 4 in. beyond the woodwork.
- (4) A pitched roof shall not project over any street or way and any pitched roof within 2 ft. of any street or way shall, subject to the provisions of sub-bylaw (3) of by-law 2048 of these by-laws, be protected by a parapet constructed in accordance with the provisions of Part 20 of these by-laws.
- 1302. Minimum Height above Pavement.—A projection shall not extend beyond the street alignment at any height less than 9 ft. from the level of the public footway but—
 - (a) the provisions of this by-law do not apply to footings constructed in accordance with the provisions of by-law 1905 or mouldings or shopfronts constructed in accordance with by-law 2818 of these by-laws; and
 - (b) a plinth of a building erected prior to the coming into force of these by-laws not exceeding 2 ft. in height may project 2½ in. beyond the street alignment.

- 1303. Limits of Projection.—(1) No part of any awning, verandah or balcony of cantilever type shall encroach over a street, way or public place to a greater distance than that provided by subsection (2) of section 400 of the Act and no other projection shall extend beyond the street alignment more than—
 - (a) 3 ft., in a street exceeding 40 ft. in width; or
 - (b) 2 ft., in a street 40 ft. or less in width.
- (2) A projection shall not be permitted in a street or right-of-way of less than 20 ft. in width.
- 1304. Window Balconies, etc.—A balcony shall not encroach over a street, way or public place to a greater distance than that provided by subsection (2) of section 400 of the Act and a balcony, balconette, window or turret shall not project more than 3 ft. beyond the street alignment in a street over 40 ft. in width or not more than 2 ft. in a street from 33 ft. to 40 ft. in width and—
 - (a) any part of the projection where it overhangs a street shall be not less than 9 ft. above the level of the street and be not nearer than 4 ft. to the centre of the nearest party wall or to any adjoining building or land not in the same occupation;
 - (b) the aggregate width of any projections shall not exceed one-half of the length of the wall of the building on the level of the floor on which the projections are made;
 - (c) a projecting window shall not exceed a total overall width of 12 ft. and the distance between any two projecting windows shall not be less than one-half of the aggregate width of those windows;
 - (d) projecting windows shall not be connected by a balcony having any portion projecting beyond the street alignment;
 - (e) a projection shall be constructed of fire-resisting materials to the satisfaction of the Council; and
 - (f) a projection shall not be permitted in a street less than 33 ft. in width.
- 1305. Timber Window Shutters.—Notwithstanding the provisions of by-law 1301 of these by-laws, louvred window shutters are permitted if they project not more than 2 in. beyond the street alignment when in the fully open position.
- 1306. Cat Heads.—Cat heads or hoists shall not project beyond the street alignment.
- 1307. Service Pipes.—Service pipes shall not project, unless at least 9 ft. above a public footway and then not more than 8 in., beyond the street alignment and rainwater heads shall not project more than 12 in. beyond that alignment.
- 1308. Whenever so ordered by the Council the owner of any building or premises shall fill up, secure or remove any pavement light, cellar way or opening which is appurtenant to, and under any footway abutting on, that building.
- 1309. Gates, Doors, etc., Abutting on Street.—A person shall not construct or hang any gate, door, window, or shutter in such a manner that any part of the gate, door, window, or shutter, when being opened, projects over any street or public way at a height less than 9 ft. above the level of the pavement.
- 1310. Removal of Obstructions, etc.—The owner of any building or premises when so ordered by the Council shall, at his own expense, remove any verandah, balcony or other obstruction used in connection with or appurtenant to that building or premises which obstructs the footway or street or is dangerous, whether the verandah, balcony or other obstruction was erected before or after the commencement of these by-laws.

PART 14.

MATERIALS, STRESSES, AND LOAD FACTORS.

Division I .- Materials.

- 1401. General Requirements.—(1) Materials of good quality only shall be used and shall conform with the requirements set out in this Part.
- (2) Old or secondhand timber, bricks, iron, steel or other material, unless of equal quality to new material and free from all defects resulting from its age or previous use, shall not be used in the construction of any building.
- 1402. Clay or Shale Bricks.—Bricks used in any building shall be wholly sound, hard and well burnt, and in conformity with the S.A.A. specification being Item 34 of the Appendix.
- 1403. Sand lime (calcium silicate) bricks shall comply with the S.A.A. specification being Item 33 of the Appendix.
- 1404. Pre-cast Concrete and Masonry Units.—(1) Concrete blocks and sand-cement bricks shall not be used in external, bearing or party walls without the written sanction of the Surveyor and in that event those blocks and bricks shall conform with the requirements of the S.A.A. specification being Item 32 of the Appendix, but a pre-cast concrete masonry unit used in load bearing construction shall not in any case, be of less than 4 in. in thickness.
 - (2) Every pre-cast concrete slab shall-
 - (a) have an ultimate strength of not less than 2,700 lb. per square inch at an age of 28 days and shall be prepared, stored and tested in accordance with the appropriate S.A.A. specifications, being one or the other or both of Items 13 and 18 of the Appendix as the case may be; and
 - (b) when intended for use in external walls, show an absorption rate not in excess of 8 per cent. of its dry weight when tested for absorption of water in accordance with the S.A.A. specification being Item 10 of the Appendix.
- 1405. Cast Stone.—Every cast stone unit intended for structural purposes shall comply with the S.A.A. specification being Item 7 of the Appendix.
- 1406. Hollow Blocks.—(1) Every hollow block intended for use in an internal panel wall shall be made of—
 - (a) concrete complying with the requirements of Item 32 of the Appendix;
 - (b) well burnt clay or shale; or
 - (c) gypsum

with an aggregate width of voids (measured horizontally at right angles to the face of the block as laid in the wall) of two-thirds the total thickness of the block and as a quality requirement shall have an average minimum ultimate compressive strength calculated on the gross area as follows:—

		Pou	nds per sq. in.
Hollow clay or shale blocks	 	****	450
Hollow gypsum blocks	 		75

(2) Where the aggregate width of voids is less than the above ratio of two-thirds, the compressive strength shall be increased proportionately with the additional, actual thickness of material.

- 1407. Cement.—(1) Cement shall comply with the S.A.A. specification being Item 2 of the Appendix.
- (2) For the purposes of these by-laws, the weight per cubic foot of cement shall be taken as 94 lb., being the contents of the commercial bag of cement (24 to 1 ton.).
 - 1408. Lime.—(1) The lime used for lime mortar shall be either—
 - (a) freshly burnt quicklime in conformity with the tentative S.A.A. specification being Item 3 of the Appendix subject to the combined calcium and magnesium oxides being at least 80 per cent., and be properly slaked before being mixed with the sand; or
 - (b) hydrated lime in the form of fine white powder and in conformity with the tentative S.A.A. specification being Item 3 of the Appendix.
- (2) For the purposes of these by-laws the weight per cubic foot of dry powdered hydrated lime is $40\ lb.$
- 1409. Sand and Fine Aggregate.—(1) Fine aggregate for concrete shall consist of clean, hard, strong, durable uncoated grains, free from injurious substances and conforming to the requirements for fine aggregate set out in the S.A.A. code being Item 18 of the Appendix, and sand shall comply with those requirements being Item 43 of the Appendix.
- (2) Sand for mortar for brickwork, masonry or plastering shall conform to the requirements for fine aggregate set out in the S.A.A. code being Item 18 of the Appendix except as to the requirements for grading set out in that code.
- (3) For the purposes of these by-laws, the weight per cubic foot of sand or fine aggregate shall be taken as 90 lb. except where actual weights per cubic foot of dry sand or aggregate can be ascertained by tests of the material being used in the construction work, in which case the actual weights so ascertained shall be used.
- 1410. Coarse Aggregate for Concrete.—(1) Coarse aggregate for Grades "A" and "B" concrete as set out in Table 1413A of these by-laws shall conform to the requirements for coarse aggregate set out in the S.A.A. code being Item 18 of the Appendix.
- (2) Coarse aggregate for grade "C" concrete shall consist of broken stone, clinker, broken well-burnt brick or terracotta of a maximum gauge of 3 in. and be free of injurious amounts of deleterious matter, honeycombed, weathered or disintegrated stone, flaky or elongated pieces, and dust, and, if considered necessary by the Surveyor, coarse aggregate shall be washed before use.
- 1411. Water.—Water used for mixing concrete and mortars shall conform to the requirements for the mixing of concrete and mortars set out in the S.A.A. code being Item 18 of the Appendix.
- 1412. Mortars.—(1) Lime mortar shall be made of one part of lime and not more than three parts of sand measured dry by volume, but where in these by-laws the use of lime mortar is permitted, mortar gauged one part of cement to five or less parts of sand measured dry by volume may be substituted for lime mortar.
- (2) Composition mortar shall be composed of a mixture of cement, hydrated lime and dry sand in which not less than one part of cement shall be used to every two parts of lime; the mortar shall contain not less than one part of cement-lime mixture to every three parts of sand and sufficient water only shall be used as will render the mixture plastic.

- (3) Cement mortar shall be made of one part of cement and not less than three parts of dry sand with an allowable addition of hydrated lime not exceeding 10 per cent. of the cement by weight, the cement and sand being measured dry by volume and as much water only shall be used as will render the mixture plastic.
- (4) Before water is added, the other component parts of any type of mortar shall be accurately and separately measured and thoroughly mixed together and mortar containing cement shall be used before initial setting has commenced and without retempering by the addition of further cement, water, or both.
- (5) For the purposes of this by-law, sand shall comply with the requirements of Item 43 of the Appendix.

1413. Concrete.—(1) Concrete shall—

- (a) consist of cement, fine aggregate, coarse aggregate and water conforming with the requirements for such materials set out in by-laws 1407, 1409 and 1410 of these by-laws;
- (b) be proportioned preferably by weight, the method of measuring being as set out in the S.A.A. code being Item 18 of the Appendix, but additional materials may be used with the approval of the Surveyor to improve workability if the use of materials in the proportions specified does not detract from the necessity of compliance with paragraph (d) hereof:
- (c) be of quaking consistency but not sloppy, the slumps, when tested in accordance with the Australian Standard Method for determination of Consistency of Cement Concrete being Item 13 of the Appendix, being not in excess of those set out in Table 1413B of these by-laws; and
- (d) be tested for compressive strength 28 days after mixing by Australian Standard Method for making compressive tests on Concrete being Item 18 of the Appendix and where cubes are used for testing instead of cylinders the compressive strength of such cubes for purposes of design shall be considered as 80 per cent. of the strength indicated by such test.

Table 1413A.

Grade	Concrete Proportions			
of Concrete	Cement	Fine Aggregate	Coarse Aggregate	per square inch Concrete
A B C	lb. 94 94 94	$\begin{array}{c c} \text{cub. ft.} \\ 1\frac{1}{2} \\ 2 \\ 2\frac{1}{2} \end{array}$	eub. ft. 3 4 5	2,500 2,000 1,700

Table 1413B.

Concrete		Maximum Slump in
	*	Inches
In sections not thicker than 6 in. requiring forms both sides	 	6
In columns, heavy sections, beams and slabs	 	5
In footings	 	4
If consolidated by vibration method	 	2

Concrete used in reinforced concrete is required to give a minimum compressive strength at 28 days of 2,000 lb. per square inch.

(2) As a guide, concrete containing 94 lb. of cement, 190 lb. of dry sand, 380 lb. of coarse aggregate or its equivalent by volume, and not more than a total of 5 gallons of water per cubic foot of cement properly mixed, placed and cured should comply with the above requirements.

- (3) Concrete of other strengths may be designed and used.
- (4) If the structural design is based on an ultimate strength greater than 2,000 lb. per square inch at 28 days, preliminary tests shall be made, prior to the commencement of the work, in addition to making tests at regular intervals of samples taken from the work, to the satisfaction of the Surveyor.
- $^{(5)}$ Allowance shall be made for the bulking of fine aggregate in accordance with the Australian Standard being Item 12, appended to the S.A.A. code being Item 18, of the Appendix.
- 1414. Ready Mixed Concrete.—Where concrete used in the construction of any building is not mixed on the job, such concrete shall conform to the S.A.A. specification being Item 11 of the Appendix.
 - 1415. Reinforced Concrete.—Reinforced concrete shall—
 - (a) consist of concrete as prescribed by by-law 1413 of these by-laws and steel or other approved metal reinforcement combined; and
 - (b) conform to the requirements of Part 24.
- 1416. Steel.—Mild steel reinforcements for reinforced concrete and structural steel used in members subject to stress shall comply with the requirements of the S.A.A. specification being Item 1 of the Appendix.
- 1417. High Tensile Steel.—High tensile structural steel may be used in special cases where permitted by the Surveyor and that steel shall comply with the requirements of the British Standard specification being Item 41 of the Appendix.
 - 1418. Rivets.—Rivets shall conform—
 - (a) as to materials with the requirements of the S.A.A. specification being Item 1 of the Appendix; and
 - (b) as to form and dimensions with the requirements of the S.A.A. specification being Item 9 of the Appendix.
 - 1419. Bolts and Nuts.—Bolts and nuts shall conform—
 - (a) if bright, with the requirements of the S.A.A. standard being Item 17 of the Appendix; and
 - (b) if black, with the requirements of the Australian Standard being Item 16 of the Appendix.
- 1420. Cast Iron.—Any cast iron shall be made of clean, tough, grey iron and shall conform with the requirements of the S.A.A. specification being Item 28 of the Appendix.
- 1421. Castings.—Steel castings shall conform with the requirements of the S.A.A. specification being Item 14 of the Appendix.
- 1422. Electric Arc Welding.—Electric arc welding shall be in conformity with both the S.A.A. codes being Items 22 and 37 of the Appendix; and electrodes shall conform with the requirements of the S.A.A. specification being Item 15 of the Appendix.
- 1423. Timber.—(1) The timber of any structural timber work used in any building shall conform with the requirements and standards as set down in the S.A.A. specification being both Items 27 and 30 of the Appendix.
- (2) Jarrah and karri shall conform with Bulletin No. 56-1948, appendices A and B of the Forests Department of Western Australia.

- 1424. Galvanised Sheets.—Galvanised (zinc coated) sheets shall conform with the requirements set out for the appropriate class of sheets in the S.A.A. specification being Item 6 of the Appendix.
- 1425. Roofing Tiles.—(1) Cement concrete roofing tiles shall conform with the requirements of the S.A.A. specification, being Item 5 of the Appendix.
- (2) Terra cotta roofing tiles shall conform with the requirements of the S.A.A. specification, being Item 4 of the Appendix.
- 1426. Asbestos Cement.—(1) Asbestos cement slates, unreinforced fiat sheets and corrugated sheets shall conform with the British Standard specification, being Item 42 of the Appendix, with the exception of dimensions of corrugated sheets, tests for resistance to acidic waters and transverse strength of corrugated sheets.
- (2) The minimum average breaking load per inch width of specimen tested in the manner prescribed in the Standard shall be 8 lb. in the case of small sections, and 15 lb. for large and angular sections.

By-law 1427. Added by G.G. 18/1/67, p. 79.

- 1427. Glass.—(1) Glazing and fixing of glass in a building shall conform with the requirements of the A.S. specification, being Item 25 of the Appendix.
- (2) Glass in adjustable louvre blades shall be not less than $32\ \text{oz}$. glass.

Division II.—Permissible Working Stresses.

Formerly By-law 1427. Renumbered by G.G. 18/1/67, p. 79.

- 1428. Permissible Working Stress.—(1) Except where prescribed to the contrary in these by-laws, the maximum stresses computed as prescribed by by-law 1503 shall not exceed in the case of—
 - (a) structural steel members, the values prescribed in Part 24;
 - (b) steel or iron castings, the values prescribed in Part 24;
 - (c) reinforcing steel, the values prescribed in Part 24;
 - (d) brickwork, the values set out for the appropriate conditions in the appendix to the S.A.A. code, being Item 36 of the Appendix, but mortar shall be as specified in by-law 1412 (1), (2) or (3) of these by-laws and the maximum stresses in the case of brickwork in composition mortar shall be two-thirds of the maximum stresses in brickwork in cement mortar;
 - (e) reinforced brick masonry, the values set out in Division II of Part 24;
 - (f) stonework, the values set out in appropriate conditions in the appendix to the S.A.A. code, being Item 36 of the Appendix;
 - (g) concrete blocks and sand-cement bricks, when laid in cement or composition mortar, values as follows:—
 - (i) Solid blocks-175 lb. per sq. in.; and
 - (ii) Hollow blocks-70 lb. per sq. in. of gross area;
 - (h) terra cotta blocks, when laid in cement or composition mortar, 70 lb. per sq. in. of gross area;
 - (i) concrete, the values set out in by-law 1413 of these by-laws;
 - (j) foundations—loading on foundations by footings, the values set out in by-law 1901 of these by-laws;
 - (k) timber, with the exception of Jarrah and Karri, the values set out in the handbook, being Item 45 of the Appendix; and
 - timber, being Jarrah or Karri, the value set out in Appendix "A" of the S.A.A. Grading Rules, being Item 29 of the Appendix.

- (2) In the case of materials for which the allowable working stress is not presented in these by-laws, the allowable unit working stress shall be taken as one-quarter of the ultimate strength for metals (other than castings) subject to tension or transverse forces, one-sixth of the ultimate strength for timbers and castings and onetenth for natural or cast stone.
- (3) Gypsum blocks shall not be used to carry any load other than their own weight.
- 1429. Tests.—(1) The builder shall, when required by the Surveyor, cause to be made such of the tests relating to materials set out in the various Australian Standard Specifications and Codes referred to in this Part as the Surveyor may direct and when no applicable Australian Standard Specification or Code exists, the builder shall, when required by the Surveyor, cause such tests to be made as the Surveyor may direct and those tests shall be carried out in the presence of the Surveyor.

Renumbered by G.G. 18/1/67, p. 79.

- (2) Frequent compression tests shall be made, during the progress of the works, of specimens of concrete taken from the place where it is being finally deposited in the work, to enable the Surveyor to ascertain if the concrete conforms with the requirements of these by-laws.
- (3) The work may be subjected by the Surveyor to approved analytical tests made from samples taken from placed work, and those tests, if made, shall be made at the rate of not less than one test for each 2,000 sq. ft. of floor area executed in concrete.

PART 15.

DEAD AND LIVE LOADS.

- 1501. Buildings to be Designed for Loading.—Every building and every portion thereof shall be designed to withstand the forces of, and to support the whole of, the loads both live and dead to which it is subject, without exceeding the stresses allowed for the various materials elsewhere in these by-laws.
- 1502. Loading Notice Plates.—In a building of Class VI, VII, or VIII Occupancy a notice conforming with the requirements of by-law 109 of these by-laws shall be kept posted on each floor stating the safe live loads which that floor has been designed to carry safely.
- 1503. Determination of Dimensions of Structural Members.—The method of determining the dimensions of structural members shall, except where prescribed to the contrary in these by-laws—
 - (a) in the case of a reinforced concrete structural member, be in conformity with the S.A.A. code, being Item 18 of the Appendix:
 - (b) in the case of a structural steel member, be in conformity with the S.A.A. code, being Item 36, the S.A.A. code, being Item 22 or the S.A.A. Interim being Item 37 of the Appendix, whichever is applicable;
 - (c) in any case not provided for in the S.A.A. Codes specified in the preceding paragraphs of this by-law, admit of a rational analysis and be in accordance with the established principles of mechanics and structural design; and
 - (d) in the case of a timber member, be in conformity with the Handbook of Structural Timber Design, being Item 45 of the Appendix, or in the case of Jarrah and Karri, Australian Standard grading rules, being Item 29 of the Appendix, so far as that Item is applicable,

- 1504. Live Loads.—The minimum live load for which a building or portion of a building may be designed shall be the load specified in the S.A.A. code, being Item 35 of the Appendix, for the particular occupancy or for the occupancy most closely resembling that occupancy, but if the actual live load to be imposed thereon exceeds the load specified in that code, the design shall provide for the actual live load.
- 1505. Impact.—(1) In the design of any structure carrying machinery, cranes, conveyors, or any other apparatus liable to set up vibration or to cause impact effects, 20 per cent., or such greater allowance as the circumstances may require, shall be added to the stresses due to the effect of the static load.
- (2) In the case of a building subject to heavy shocks the live load shall be calculated in such manner as the Surveyor may determine
- 1506. Live Load Reduction.—In designing structures, reductions in live loads may be made in conformity with the provisions of the S.A.A. code, being Item 35 of the Appendix.
- 1507. Weight of Materials.—(1) The weight of materials actually employed in the structure under the provisions of these by-laws shall be determined from the material delivered on the site for use in the building; and shall not exceed those used in the design, without the approval of the Surveyor.
- (2) The weights of materials given in the S.A.A. code being Item 35 of the Appendix shall be taken as a guide only.
- 1508. Partitions.—A partition or other structure superimposed on a floor may be included in the live load provided the weight of the partition or other structure per square foot of base does not exceed the permissible live load per square foot of floor area and where the type and weight of a partition or other structure has not been determined provision may be made in the design for an estimated weight and any partition subsequently erected shall not exceed that estimated weight.
- 1509. Maximum Loading during Construction.—The maximum stress imposed on any part or member of a structure during the course of erection shall not be more than 25 per cent. in excess of the working stress specified in these by-laws.
- 1510. Wind Loading.—Any building or part of a building exposed to wind pressure shall be designed to resist safely any wind load, both during erection and after completion.
- 1511. Temperature Effect.—In a special case, such as a long span roof truss, provision shall be made for expansion and contraction.
- 1512. Expansion Joints.—Where a building is divided into sections by expansion and contraction joints, each section shall be considered separately with regard to wind pressure, unless the sections are suitably anchored together.
- 1513. Load on Roof Covering.—Any roof covering which is required to support loads incidental to maintenance shall be capable of carrying the following loads on any one square foot that is to say, where—
 - (a) the roof is flat or the slope is such that workmen could stand directly on the roof—200 lb.; and
 - (b) the slope is such that workmen would have to use a ladder or similar support laid on the covering—100 lb.

73

PART 16.

PRECAUTIONS DURING BUILDING OPERATIONS.

- 1601. Commencement of Work.—A builder shall not commence to erect, or proceed with any building work or alteration to, or demolition of, a building or to make any excavation or carry out any underpinning, until the plans covering the work have been lodged with the Surveyor and a license issued for such work in accordance with the requirements of Part 1 of these by-laws.
- 1602. Protection of Public and Provision of Protective Hoarding.—(1) Where a building is to be constructed or demolished near or adjacent to the building line of any street or footway, precautions shall be taken by the builder to ensure the safety of the public using the street or footway and particulars of the precautionary measures to be taken shall be submitted to and approved by, the Surveyor before any work is commenced.
- (2) A builder shall not commence to make any excavation near or adjacent to any street or footway or do any act whereby that street or footway may be obstructed or rendered dangerous or inconvenient to the public until he has obtained from the Council a license, and a hoarding license in the form of Form 9 in the Schedule to these by-laws, signed by the Surveyor, and has erected a proper hoarding or fence, to the satisfaction of the Surveyor, together with, if required, a platform and hand railing to serve as a suitable footway or traffic way.
- (3) Where any hoarding or fence has been erected pursuant to this by-law, the builder shall—
 - (a) cause the hoarding or fence to be-
 - (i) maintained in good condition;
 - (ii) painted, if so required by the Surveyor;
 - (iii) so lighted during the hours of darkness as to be readily visible; and
 - (iv) removed, upon the completion of the building work in respect of which it was erected, or as soon as practicable, either before or after the completion of that work:
 - (b) take such further or other precautions for the safety or convenience of the public, as the Surveyor may require; and
 - (c) upon the removal of the hoarding or fence, cause any damage to the adjoining street or footway to be made good, to the satisfaction of the Surveyor.
- (4) A builder shall not cause or permit any hoarding or fence to encroach over the building line, without a license issued for that purpose by the municipality and then only to a distance not exceeding half the width of the footway, at pavement level but that hoarding or fence may, and when required by the Surveyor shall, extend to the kerb alignment or such other alignment as may be determined by the Surveyor, if constructed in the form of a gantry being—
 - (a) not less than nine feet above the pavement level;
 - (b) floored or so covered, over the area of the enroachment, as to provide protection to passengers on the footway; and
 - (c) if used by the builder as working space, provided with a closely boarded or other approved balustrade.
- 1603. Protection of Workmen.—The builder shall make due provision for safe working throughout any building operation, so that a workman is not subjected to unnecessary risks or danger and shall put into effect, at his own expense, any further precautionary measures which the Surveyor may deem necessary.

- 1604. Scaffolding.—(1) Where a scaffolding is necessary for any building operation, the footway or ground adjacent to that scaffolding shall be covered and be kept covered, to the satisfaction of the Surveyor, until the completion of the work, so that a person may not be endangered or inconvenienced by falling materials; the covered working space referred to in by-law 1602 (3) of these by-laws is a compliance with the requirements of this by-law.
- (2) The scaffolding shall be erected in conformity with the requirements of the Inspection of Scaffolding Act, 1924, and the regulations prescribed under that Act, and be maintained to the satisfaction of the Surveyor and any other person having constituted legal authority over that scaffolding and shall be removed as soon as possible after completion of the work requiring its use.
- (3) Where scaffolding has been erected over or upon a public footway that footway shall, upon the removal of the scaffolding, be reinstated, and all damaged portions made good or renewed to the satisfaction of the Surveyor.
- 1605. Protection of Adjacent Property.—(1) Where an excavation or demolition is to be made in proximity to an existing building, the walls of that building shall be shored, or underpinned or both and be so protected as may be necessary to ensure stability.
- (2) Where the foundation of an existing building is of material likely to become unstable as a result of the excavation of adjoining ground, additional precautions, to the satisfaction of the Surveyor shall be taken to ensure its stability.
- (3) Whenever any part of the foundation of a building to be altered or erected, is, or is to be, below the foundation of an adjoining building as provided in by-law 1904 of these by-laws the foundations of that adjoining building shall be underpinned in accordance with the provisions of section 391 of the Act, and in conformity with the requirements of by-law 2017 of these by-laws.
- 1606. Protection of Excavation.—Every excavation for a building shall be properly guarded and protected and shall, where necessary, be sheetpiled so as to prevent caving in of the adjoining earth or pavement and in any case required by the Surveyor, sheetpiling of an approved type shall be utilised to protect the subsoil from damage by scour of subsoil or surface waters.
- 1607. Demolition of Buildings.—Any person demolishing or removing any building or part of a building shall—
 - (a) unless otherwise approved by the Surveyor, completely remove storey after storey;
 - (b) not, unless permitted by the Surveyor, place upon a floor of the building any materials being removed, but shall lower those materials to the ground immediately upon their being displaced and thereafter remove them from the site;
 - (c) not demolish any part of an external wall abutting on a street or road, except during such hours as the Surveyor may permit;
 - (d) not cause or permit any materials to be thrown on to any street or right-of-way; and
 - (e) cause any displaced material to be kept sprayed with water in such manner as will tend to prevent any nuisance from dust.
- 1608. Alterations to Buildings.—Where any alteration is to be made to a building every portion of the building likely to become structurally insecure, by reason of the alteration, shall be adequately shored up and supported.

- 1609.—Storage of Materials.—(1) A builder shall not deposit or store any material whatsoever on a public street, footway, or other public ground, except for the purpose of immediate transportation of that material onto the building site or ground being used for the purposes of building operations and the deposit and transportation shall be carried out as expeditiously as possible, and at such times, as in special circumstances, the Surveyor may direct, so as to cause the least possible obstruction to the traffic on the street or footway, and with due precautions for the public safety and convenience.
- (2) Any part of the street or footway for which the builder has procured a license for use and enclosure by a hoarding shall be deemed part of the building site for the purposes of this Part of these by-laws, for the period covered by that license.
- 1610. Height of Walls during Construction.—Until such time as roof or floor ties or cross walls are in position, a wall or portion of a wall shall not be built to a height greater than 5 ft. or six times its thickness, whichever is the greater, unless it is supported by temporary shores, proper scaffolding or buttresses, at intervals of length not greater than 30 times the thickness of the wall.

PART 17.

HEALTHINESS AND DRAINAGE OF SITE.

- 1701. Land Liable to Flooding.—A building shall not be constructed upon any land defined by the Council as being liable to flooding or inundation.
- 1702. Land Without Proper Means of Drainage.—A building intended or adapted for use, either wholly or partly, for residential purposes, shall not be constructed upon land which cannot at all times be efficiently drained, by gravitation, into some adjoining street, channel, or drainage easement on to, through, or over which such drainage may lawfully be discharged.
- 1703. Drainage of Subsoil.—Wherever the Surveyor considers such action necessary the subsoil of the site of every new building shall be effectively drained by means of suitable earthenware subsoil drains, properly laid to an approved outfall, and where possible those drains shall be connected to the Council's stormwater drains.
- 1704. Stormwater Drains.—(1) Any new building or existing building being altered shall be provided by the builder to the satisfaction of the Surveyor, with a complete and effective system of stormwater drains capable—
 - (a) where roof drainage is required under by-law 2201 of these by-laws, of collecting any stormwater discharged from the roof of the building;
 - (b) where required by the Council, of intercepting and collecting any storm or surface water from the site on which the building is or is to be erected; and
 - (c) of conveying any storm or surface water to some point where it may lawfully be discharged.
- (2) The drains mentioned in sub-bylaw (1) of this by-law shall be constructed—
 - (a) of cast iron, brick, stone, salt-glazed earthenware or other material approved by the Surveyor;
 - (b) to regular falls and be at every point of sufficient capacity to carry the whole of the water collected; and
 - (c) if its line crosses any public footway, in conformity with the requirements of the Surveyor.

- (3) Any downpipe, connected to a drain for the collection of roof water and exposed within a building, shall be constructed of cast iron or of sheet metal of not less than 24 B.W.G.
- (4) Any downpipe inside a building and being encased in such a manner as to be inaccessible, shall be of copper, wrought iron, cast iron, or other approved non-corrodible material.
- 1705. Scepage to be Diverted.—Any seepage shall be diverted from a retaining wall or a brick or concrete fence, in a manner approved by the Surveyor, but in no case shall seepage be discharged on to a public footpath.

PART 18.

EXCAVATIONS AND RETAINING WALLS.

- 1801. Depth of Foundation Excavation.—(1) Notwithstanding the provisions of by-law 1901 of these by-laws, excavations for footings shall be taken to such depth as will, in the opinion of the Surveyor, ensure that the foundation can effectively support the loads imposed thereon by the structure.
- (2) A footing shall not be founded less than 12 inches below the ground surface.
- 1802. Inspection of Excavations.—Twenty-four hours' notice shall be given to the Building Surveyor of intention to place footings.
- 1803. Retaining Walls.—Any permanent excavation with a slope steeper than the angle of repose or natural slope of the soil shall have retaining walls of masonry or reinforced concrete of sufficient strength and stability to retain the embankment together with any surcharged loads.
- 1804. Removal of Water from Excavations.—(1) Water shall be removed from excavations before concrete is deposited, unless otherwise directed by the Surveyor and any flow of water into the excavation shall be diverted through proper side drains to a sump, or shall be removed by such other approved method as will avoid washing the freshly deposited concrete.
- (2) Water and vent pipes and drains, if left in position, shall be filled by grouting, or other means, after the concrete has thoroughly hardened.

PART 19.

FOUNDATIONS AND FOOTINGS.

- 1901. Loading on Foundations.—(1) The maximum loading per square foot which any footing shall be permitted to transmit to its foundation shall—
 - (a) where the bearing capacity of the foundation has not been tested, be not more than the allowable loading shown in the Table to this by-law for the particular material comprising the foundation;
 - (b) where the bearing capacity of the foundation has been tested, be not more than the bearing capacity disclosed by that test as precribed in Civil Engineering Code of Practice, as comprised in Items 50 and 51 of the Appendix, with a factor of safety of 2; and
 - (c) where the Surveyor has reason to doubt the bearing capacity of the ground be not more than 66% per cent. of the loads authorised by paragraphs (a) and (b) hereof, if he so directs.

- (2) Any value fixed under this by-law shall not be greater than the safe bearing capacity.
- (3) Table No. 1901 hereunder gives the maximum permissible loads in various subsoils, as a general guide to their safe bearing capacity, but the designer shall be responsible, on consultation with the Surveyor, for providing such trial holes, loading tests, or other measures, as may be necessary to ascertain the safe bearing load of the ground concerned.
- (4) Intermediate values and values for other materials shall be determined in consultation with the Surveyor and the pressures given in the table to this by-law may be exceeded by an amount equal to the weight of material in which the foundation is bedded and which is displaced by the foundation itself, measured downwards from the final, finished, lowest adjoining floor or ground level.

TABLE 1901.

TABLE OF SAFE BEARING CAPACITIES FOR SOILS.

Type of Soil				To	ns per Sq.	Ft.	Remarks	
Made Ground				••••	2414		determined after	
Alluvial soil				••••	$\frac{1}{2}$	mit	ouigunoii	
Clay or loam with high clay content-								
(a) permanentl	y dry	7			3			
(b) danıp clay					2			
(c) soft or wet	clay				1			
Loam with low clay content—								
(a) permanentl	y dry	<i>y</i>		••••	4			
(b) damp					3			
(c) wet	••••		••••		2			
Sand-								
(a) very wet s	and v	where se	our is	pre-				
vented	••••	••••			2			
(b) dry firm sa	ınd.	••••		****	$2\frac{2}{3}$			
Local dune lime	stone	or soft	sands	stone	1 to 6		depending on por- y and quality	
Shale rock		••••			8		ck beds safe from ar failure	
Hard sandstone	and	igneous	rock	****	20 to 40	$_{ m dep}$	et to approval and ending on type of x, location, etc.	

- 1902. Pile Foundations.—(1) Where the maximum safe bearing capacity of the ground is inadequate to support any portion of a building, that building or portion thereof may be supported on a suitable pile foundation.
- (2) Should a pile foundation be required that foundation shall comply in all respects with the recommendations of Part 3 of the Civil Engineering Code of Practice (British), No. 4 (1954)—Foundations, and further, the Surveyor may select one or more piles for testing in accordance with the procedure recommended in that code.
- 1903.—Foundations and Footings.—(1) Every building shall have a complete and properly designed footing or system of footings constructed of concrete, reinforced concrete, steel grillages encased in concrete, or piles of approved steel, timber or reinforced concrete, capable of transmitting the whole of the dead, live and wind loads from the building in such a manner that the allowable bearing pressure on the foundations beneath the footings in no place

exceeds that permitted by by-law 1901 of these by-laws, and the stresses in the materials of the footings do not exceed those permitted for such materials pursuant to Part 14 of, or as required elsewhere by, these by-laws.

- (2) Footings of brick or stone may be substituted for concrete in buildings of Type 3 Construction not exceeding one storey in height, erected on foundations of firm dry sand.
- (3) Where a wall has a continuous footing which is not suitably reinforced, the minimum width and depth of that footing shall be—
 - (a) width—at least 8 in. wider than, or one and one-half times the thickness of, the wall resting upon it, whichever is the greater, and the thickness of the wall shall be measured at the ground floor level and the footing shall extend equally on each side of the wall except where it adjoins a boundary or another wall, but in the case of single storey dwellings the minimum width of the footing may be 16 in.;
 - (b) depth—so that the diminution of the footing is formed in regular offsets and the height from the bottom of the footing to the base of the wall shall be at least equal to one-half the thickness of the wall at its base, but not less than 9 in. in the case of brick or concrete and 12 in. for stone
- (4) In any pier or column foundation designed as a rigid footing, the centroid of pressure of each footing shall reasonably coincide with the centre of gravity of the load supported by the footing.
- 1904. Levels of Footings.—(1) Where two footings of a building abut or touch one another, the underside of the footings shall be placed at the same level, unless otherwise permitted by the Surveyor; but where the footings do not abut or touch one another, the difference of level, between the underside of the one footing and the underside of the other footing, shall not exceed the shortest horizontal distance between the two footings, or such other difference as the Surveyor may, in any circumstances, direct.
- (2) The underside of the underpinning of an adjoining building wall shall be a footing within the meaning of this by-law.
- (3) Nothing in this by-law shall prevent the gradual stepping of footings where in long lengths.
- 1905. Projection of Footings.—A footing shall not project beyond the street alignment except that where the top of the footing—
 - (a) is more than 2 ft. 6 in. and less than 10 ft. below the pavement level, the footing may extend 12in. beyond the street alignment: and
 - (b) is 10 ft. or more below the pavement level the footing may extend 30 in. beyond the street alignment.

PART 20.

WALLS, PARAPETS AND PARTITIONS.

Division I.—General Provisions.

2001. Materials.—Every building shall be enclosed with external walls of brick, masonry, concrete, reinforced concrete or other hard incombustible material, except as otherwise provided in these bylaws

- 2002. Wood and Brick and Feature Walls.—(1) An external wall of a building of Class I Occupancy shall not be deemed to contravene the provisions of by-law 2001 of these by-laws by reason only of the fact that it incorporates a portion or feature of material other than brick, masonry, concrete, reinforced concrete or other hard incombustible material if—
 - (a) the area of the portion or feature is not greater than one quarter of the area of the exposed portion of the wall, excluding gables, above floor level and inclusive of windows set in the wall; and
 - (b) the portion or feature incorporates timber framed construction, sheeted externally with asbestos, timber or marine grade plywood complying with the S.A.A. specification, being Item 31 of the Appendix or other similar durable material approved by the Council and having a "U" factor of not more than .3 which is for the purpose of this by-law deemed to be the equivalent of 9 in. brickwork.
- (2) For the purposes of this by-law, all walls shown on the plan elevation as facing in the same direction are deemed to be one wall
- 2003. Hollow Masonry Blocks.—Hollow masonry blocks shall not be used in bearing walls except in a building of one storey.
- 2004. Wall Fulfilling more than One Function.—Where any wall is required to fulfil more than one of the functions specified in these by-laws, it shall be constructed in accordance with the highest standard prescribed, in any respect of each of those functions.
- **2005.** Permissible Tolerance.—A tolerance of $\frac{1}{4}$ in. is permitted in each $4\frac{1}{2}$ in. of thickness for variation of brick sizes, but this tolerance does not apply to foundation widths.
- 2006. Framing into Walls.—Where structural steel beams or other metal members frame into an external, party, or fire wall, the ends shall have protection against fire appropriate to the rating specified for the wall and where wooden joists, beams or other combustible members frame into any such wall, the ends shall not project beyond the centre line of the wall, and shall be not less than $4\frac{1}{2}$ in. from members framing into the opposite side of the wall.
- 2007. Expansion Joints.—Expansion joints shall be provided in any masonry wall continuing for a distance of more than 100 ft., and in any concrete or reinforced concrete wall continuing for a distance of more than 80 ft. without a set-off greater than three times the thickness of the wall.
 - 2008. Veneers, Facings and Tiles.—(1) In this by-law-
 - "facing" means stone, synthetic stone, architectural terra cotta or other approved material which is applied to a wall and contributes to the strength of a wall;
 - "non-corrosive metal" means phosphor bronze, aluminium bronze, stainless steel, brass or copper;

"veneer" means-

- (a) stone, synthetic stone, architectural terra cotta or ceramic slabs of not less than \(\frac{3}{4} \) in. thickness;
- (b) pre-cast reinforced concrete slabs; or
- (c) other approved materials,

that are applied or affixed to, but do not form part of the structural walls, columns, beams or frame.

By-law 2008. Substituted by G.G. 23/8/67, pp. 2106-7. Erratum G.G. 3/10/67, p 2604.

- (2) (a) Each unit of veneer applied to or affixed to the outer face of a reinforced concrete or masonry wall shall be tied to the structural walling with substantial wall ties or cramps or with bolts of not less than $\frac{1}{2}$ in. in diameter, the ties, cramps or bolts being of non-corrosive metal.
- (b) The pull out force on the total number of wall ties, cramps or bolts per unit of veneer shall be not less than five times the dead weight of that unit.
- (c) The spacings of the wall ties or cramps shall be at such centres as are determined by the Building Surveyor but, in any event, the centres shall be not further apart than 18 in., horizontally or more than 3 ft. vertically and in the case of bolts supporting pre-cast reinforced concrete slabs the centres shall be determined by structural computations.
- (d) A bolt carrying part of the dead weight of a veneer slab shall have a diameter of not less than $\frac{1}{2}$ in. and be of non-corrosive metal.
- (e) A structural frame or member carrying part of the dead weight of the veneer and the bolts used in connection therewith shall be of non-corrosive metal, unless the Building Surveyor is satisfied that the frame or member and the bolts used will remain dry, in which case heavily galvanised steel of a minimum thickness of $\frac{3}{5}$ in. may be used for the frame, in conjunction with bolts of at least $\frac{5}{5}$ in. in diameter.
- (f) All structural elements supporting veneer shall have a fire rating of 3 hours or be protected by a wall having a fire rating of 3 hours, except where the veneer forms part of a wall in a structure not requiring a fire rating.
- (g) Veneer shall be continuously supported, at each figor level, on structural concrete or non-corrosive metal with a maximum distance of $12\,$ ft., vertically, between supports.
 - (3) (a) Facings shall-
 - (i) be not less than 4 in. in thickness, in every part;
 - (ii) be built concurrently with the wall and be bonded into the backing for not less than 4 in, in every third course; and
 - (iii) have an ultimate compressive strength at least equal to that of the masonry wall to which they are bonded.
- (b) Facings may be considered as part of a wall in computing the thickness and strength of the wall.
 - (4) (a) Tiles shall—
 - (i) be not more than 1 in. in thickness or more than 12 in. square;
 - (ii) have a keyed back;
 - (iii) be anchored to a backing wall with a cement mortar, that has a shearing stress of 50 lb. per square inch, or by other approved cementing materials; and
 - (iv) not be used at a height exceeding 11 ft.
- (b) The provisions of subparagraph (iv) of paragraph (a) of this sub-by-law does not apply to—
 - (i) tiles that do not exceed 40 sq. in. in area and \(\frac{1}{4}\) in. in thickness, if adequate protection is provided, by means of a continuous projecting hood or similar protection, in the event of tiles dropping from the wall; and
 - (ii) mosaic tiles that are less than 1 in. square.

- (5) (a) Expansion joints shall be provided for-
 - (i) tiles fixed on a reinforced concrete wall, at intervals of not more than 5 ft. both horizontally and vertically, if not already provided by the actual tile jointing; and
 - (ii) yeneer, at intervals of not more than 12ft. both vertically and horizontally.
- (b) All expansion joints shall be filled with an approved mastic.
- (6) (a) Flashings to prevent the penetration of moisture and additional fixings for the support of veneers, facings and tiles shall be provided as may be required by the Building Surveyor.
- (b) All veneers other than pre-cast concrete slabs shall be filled at the back with a strong mortar.
- 2009. Facing to Internal Wall Surfaces.—The backing of any timber panelling upon the surface of an internal wall shall be filled in solid with non-inflammable material or adequately firestopped to prevent the spread of fire behind the panelling.
- 2010. Structures Above Level of Roof.—Notwithstanding anything contained in Part 4 of, or elsewhere in, these by-laws, structures not exceeding 10 ft. either in length or in width and not exceeding 8 ft. in height and intended for the protection of ventilating machinery, or for a like purpose, may be constructed above the level of the roof of a building of Type 1, 2 or 3 Construction, with external walls of masonry not less than 4 in. in thickness, and with a roof of impervious material.
- 2011. Arches and Lintels.—(1) Arches shall be constructed of masonry or reinforced concrete, shall be well built and keyed, and shall have good and sufficient abutments, for their purpose.
- (2) A lintel shall be of stone, reinforced concrete, reinforced masonry, or of iron or steel of approved sections, but in the case of internal walls, pre-cast gypsum lintels may be used.
- (3) Reinforced brick lintels shall be built in accordance with Division II of Part 24 of these by-laws.
- (4) Where steel angles are used for lintels, in external walls, the masonry shall bear at least $2\frac{3}{4}$ in. on those angles.
- (5) A lintel shall have a bearing on the wall at each end of not less than 9 in., measured in the direction of its length.
- 2012. Bonding.—A masonry wall shall be properly bonded and solidly put together with mortar, and all return walls shall be properly bonded together at junctions (see also by-law 2019 of these by-laws).
- 2013. Corbelling.—No portion of a masonry wall supported on corbelling shall overhang any part below it to a greater extent than 9 in., and then only if the projection is well and solidly corbelled out and the inside of the wall carrying the corbelling is carried up vertically in continuation of the lower face thereof to sufficient height to ensure stability.

Division II—Base Structures and Structural Members.

2014. Construction.—A base structure shall be a continuous wall, or a system of piers and beams capable of transmitting the whole weight of the building, together with the live loads, to the footings, and shall be constructed of solid masonry, concrete, or reinforced concrete; but hollow masonry shall not be used below ground level, unless voids are filled with concrete or cement mortar.

- 2015. Thickness.—(1) The thickness of a base structure shall be not less than the wall it supports, and if constructed of solid masonry shall be built in cement or composition mortar.
- (2) Where a base structure constructed as a continuous wall is of the same thickness as the wall it supports, and in addition supports a floor load, the structural members of that floor shall be carried, in the case of—
 - (a) base structures, $4\frac{1}{2}$ in. or less in thickness, on 9 in. x $4\frac{1}{2}$ in. piers at 4 ft. 6 in. centres, bonded into the base structure;

and

- (b) base structures more than 4½ in. in thickness, on piers as required by paragraph (a) of this sub-bylaw or on offset or corbel courses; but where the floor is continuous through the wall, offsets or corbels are not required.
- (3) For the purposes of this by-law, the inner portion of a hollow wall used as a base structure shall be deemed to be the base structure.
- 2016. Hollow Wall.—In the case of a base structure supporting a hollow wall, the base structure may be built as a hollow wall if a filling of concrete is placed therein, as the wall is built, to a height at least 3 in. above ground level.
- 2017. Underpinning.—The underpinning of walls, piers, columns and chimneys shall be carried out in conformity with the provisions of Section 391 of the Act, and—
 - (a) shall rest upon solid ground or upon a footing conforming to the requirements of Part 19 of these by-laws:
 - (b) shall be built of cement, concrete, or of brick or stone bedded in cement mortar, and securely wedged up, caulked, or both, to the full thickness and length of the old wall or work, or to an additional thickness, if the increased height of the wall, or additional soil pressure so requires; and
 - (c) may, notwithstanding the provisions of the preceding paragraph, be carried out by a system of isolated piers, or piers and beams.
- 2018. Ventilation.—Base structures shall be ventilated in accordance with the provisions of by-law 2109 of these by-laws.

Division III-External Bearing and Party Walls.

A .- Masonry Walls.

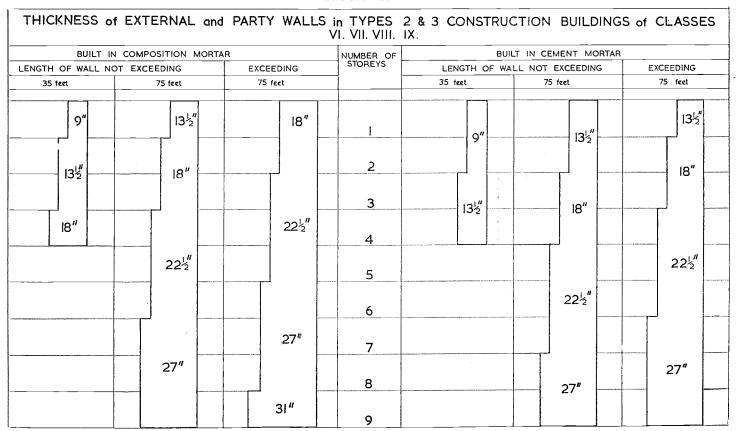
2019. Bonding and Mortar.—Any masonry, external bearing or party wall shall be properly bonded and solidly put together with cement or composition mortar, except in the case of a building of not more than one storey, when lime mortar may be used; but the thickness shall be not less than that shown in figures 2020A and 2020B to these by-laws for a wall built in composition mortar.

By-law 2020. Amended by G.G. 9/12/68, p. 3589. 2020. Thickness of Walls.—The minimum thickness of any external or party wall in buildings of Type 2 and 3 Construction shall be shown in figures 2020A and 2020B to these by-laws for the appropriate class and storey, subject to the provisions of by-law 1428 and to the modifications set out in by-laws 2021 to 2026 of these by-laws.

THICKNESS of EXTERNAL and PARTY WALLS in TYPES 2 & 3 CONSTRUCTION BUILDINGS of CLASSES

	SUILT IN COMPOSI		I. Ia. II. III.				CEMENT MORTA	iR
LENGTH OF WALL NOT EXCEEDING EXCEEDING			NUMBER OF STOREYS	LENGTH OF WALL NOT EXCEEDING			EXCEEDING	
20 feet	35 feet	50 feet	50 feet		20 feet	35 feet	50 feet	50 feet
9"	9"	132	132	2	9"	9"	9" 13 ¹ / ₂	9" 13½" 13½
1312	18"	18"	18"	3	13½	13½		18" 18"
				5			18"	up to 4 storeys only
			22½	6				
		221/2		7				22½″
			27"	8			22½"	over 4 storeys
		27"	2/	9	-			27"

83



ço

- 2021. Additional Thickness by Piers.—Where by figure 2020A, walls exceeding 50 ft. in length are required to have a greater thickness than walls of 50 ft. or less in length, and where, in figure 2020B to these by-laws, walls exceeding 75 ft. in length are required to have a greater thickness than walls of 75 ft. or less in length, that additional thickness may be in the form of equally spaced piers projecting $4\frac{1}{2}$ in.; but the aggregate width of the piers shall amount to at least one-quarter part of the length of the wall.
- Reductions in Thickness of Walls.—(1) In buildings of Type 2 Construction, the thickness required by figure 2020A, for walls exceeding 50 ft. in length, may be reduced to that required for walls of 35 ft. to 50 ft. in length; and the thickness required by figure 2020B to these by-laws, for walls exceeding 75 ft. in length, may be reduced to that required for walls not exceeding 75 ft. in length.
- (2) In buildings of Type 2 and 3 Construction the thickness of an external or party wall of reinforced brick masonry may be $4\frac{1}{2}$ in. less than that prescribed by figures 2020A and 2020B; but the wall shall be constructed in accordance with the requirements of by-laws 2410, 2412 and 2413 of these by-laws and shall not in any case be less than 9 in, in thickness.
- Thickness in Relation to Height of Storey.—If any storey exceeds in height 18 times the thickness prescribed by these by-laws for the walls of that storey, the thickness of every external wall or party wall throughout the storey shall be increased to one-eighteenth part of the height of the storey, and the thickness of every external or party wall below the storey shall be increased to a similar thickness, but 4½ in. of the additional thickness may confined to piers properly distributed and having an aggregate width of not less than one-fourth part of the length of the wall.
- 2024. Walls in Buildings of Classes VII and VIII Occupancy.buildings of Classes VII and VIII Occupancy containing not more than one storey, walls from 35 ft. to 75 ft. in length may be constructed to a thickness of 9 in. if-
 - (a) they are strengthened by equally spaced piers projecting $4\frac{1}{2}$ in, and having an aggregate width of not less than one-fifth part of the length of the walls; and
 - (b) the height of the walls does not exceed 12 ft. where built in lime mortar, or 13 ft. 6 in. where built in cement or composition mortar.
- 2025. Buildings of One Storey.—A building containing not more than one storey and not intended or adapted for habitable purposes may be enclosed with external walls not less than $4\frac{1}{2}$ in. in thickness built in cement or composition mortar if-
 - (a) cross walls or equivalent buttresses are constructed at intervals of not more than 30 ft.:
 - (b) the width of the building measured in the direction of the span of the roof does not exceed 25 ft, and the height of the walls does not exceed 9 ft. exclusive of the parapet;
 - (c) piers measuring not less than 9 in. by $4\frac{1}{2}$ in, properly bonded to the walls are formed at intervals of not more than 9 ft.;
 - (d) the roof is so constructed that the walls are not subject to any thrust therefrom; and
 - (e) the walls are not required to support any load other than the distributed load of the roof.
- 2026. Hollow Walls.—External walls of buildings of all classes of By-law 2026. occupancy may be constructed as hollow or cavity walls if
 - pancy may be constructed as hollow or cavity walls if—

 (a) the inner and outer leaves of the wall are separated by a p. 3589.

 Amended by G.G. 9/12/68, except in the case of panel walls;

- (b) every square yard of wall area is tied between the inner and outer leaves with not less than four rust-proof ties of adequate strength, so placed that their vertical spacing is approximately half their horizontal spacing and the cavity is kept clear during construction;
- (c) any hollow wall 11 in. or less in thickness is not of greater superficial extent than three squares in any one storey, unless strengthened by a cross wall, fireplace, or projecting pier to the satisfaction of the Surveyor;
- (d) the aggregate thickness of the two leaves, excluding the width of the cavity, shall be throughout not less than the minimum thickness prescribed in figures 2020A and 2020B to these by-laws, for solid walls of the same height and length and for the same class of building; and
- (e) piers or stanchions are provided under the ends of any roof truss or girder, having a span of more than 25 ft., in the case of a building of Class I, IA, II, III or IV Occupancy which has 11 in. hollow walls.
- 2027. Structural Piers.—Structural piers of sufficient strength to transmit the load bearing thereon shall be provided where necessary under the ends of all roof principals, beams, girders and other concentrated loads and shall, except as provided in by-law 2024 of these by-laws, have a minimum width of $13\frac{1}{2}$ in., and a thickness of not less than $13\frac{1}{2}$ in. including wall thickness (e.g., in the case of an 11 in. cavity wall the projection shall not be less than 9 in.).

By-law 2028. Amended by G.G. 14/6/67, p. 1598; G.G. 7/5/68, p. 1309; G.G. 9/12/68, p. 3589.

- 2028. Cavity Walls Required for Residential Buildings.—
 (1) Except as hereinafter by this by-law provided, the external walls of any habitable room including a sleep-out and sleep-out dado, and any bathroom or laundry constructed as an integral part of a brick or masonry building of Class I, IA, II, III, IV or V Occupancy shall be constructed with a continuous cavity; but in the case of a single storey dwelling or of the upper storey of a single occupancy two-storey dwellings, the Council may permit gables to be of timber frame construction, sheeted externally with asbestos, timber or marine grade plywood complying with the S.A.A. specification, being Item 31 of the Appendix.
- (2) The provisions of this by-law shall not apply to a detached wash-house, laundry, W.C., or garage, or to a garage attached to a dwelling or outbuilding which may have external walls $4\frac{1}{2}$ in. thick, in compliance with by-law 2025 of these by-laws.
- (3) Notwithstanding the provisions of by-law 2020 and sub-paragraph (i) of paragraph (a) of by-law 2039 of these by-laws, the external walls of a building containing not more than one storey or the panel walls of a building of Class I, IA, II, III or IV Occupancy, not exceeding 10 ft. in height or 20 ft. in length, may be built with a cavity not exceeding 2 in., if—
 - (a) the aggregate thickness of the walling on the two sides of the cavity is not less than $7\frac{1}{4}$ in.;
 - (b) the thickness of the leaf off which the roof is pitched is not less than $3\frac{5}{8}$ in.; and
 - (c) the thickness of the leaf on the opposite side of the cavity is not less than 3 in.
- (4) In the municipal districts of the Shires of Ashburton, Carnarvon, Exmouth, Port Hedland, Roebourne, Shark Bay and Upper Gascoyne, the requirements of sub-bylaw (1) of this by-law may be satisfied by the construction of the external walls therein specified of hollow concrete blocks, of not less than 7½ in. in width, if—
 - (a) the hollow concrete blocks are so manufactured as to conform to the requirements of the S.A.A. specification, being Item 12A of the Appendix;
 - (b) the walls are so erected as to conform to the requirements of the S.A.A. specification, being Item 25A of the Appendix; and

- (c) the walls are coated, externally, with two coats of a Portland cement based paint, approved by the Council and applied in conformity with customary building practice.
- 2029. Recesses and Openings.—(1) A recess or an opening or both may be made in an external or party wall, if—
 - (a) the thickness of the wall at the back of that recess is not less than 9 in.;
 - (b) an arch of at least two rings of brickwork, an approved reinforced concrete lintel of the full depth of the recess, or an approved steel section is constructed over the recess, except a recess formed for a lift, on every storey; but where a recess does not exceed 5 in. in depth and where the wall at the back of the recess is of not less thickness than is required for the next highest storey, corbelling in brick or stone may be substituted for the arch or lintel;
 - (c) the total area of any recess or opening or both in any storey of the wall does not exceed one-half of the whole elevational area of the wall in that storey, if segmental arch or lintel construction is used, or three-fifths of that area, if approved semi-arch or continuous lintel construction is used:
 - (d) the recess is not closer than 13 in. to the nearer face of any abutting external or party wall;
 - (e) the aggregate width of the recesses in any storey does not exceed three-quarters of the whole length of the wall in that storey, if segmental arch or lintel construction is used, or four-fifths of that length if approved semi-arch or continuous lintel construction is used;
 - (f) the opening complies with the provisions of Parts 7 and 9 of these by-laws;
 - (g) an arch or lintel conforming to by-law 2011 of these bylaws be constructed over such opening; and
 - (h) piers between openings in any wall are not less than one-third of the full sectional area of the wall on plan, in case of segmental arch or lintel construction, or one-fourth, in the case of continuous lintel or semi-arch construction; but these limits do not apply to any shop front or show window constructed to the approval of the Surveyor.
- (2) The requirements of sub-bylaw (1) of this by-law as to sectional area do not apply to a shop front.
- (3) A shop front or other large opening may be framed wholly or partly in structural steel or reinforced concrete to give the necessary strength and stability, if all the component parts are properly tied or bonded to one another.
- 2030. Chases.—Chases may be made in any external or party wall but they shall not—
 - (a) be constructed in such manner to impair the strength of any part of the building;
 - (b) have less than 9 in. of solid material remaining at the back of each chase;
 - (c) be more than 14 in. wide or more than $4\frac{1}{2}$ in. deep, measured from the face of the wall; or
 - (d) be less than 7 ft. apart if on the same side of the wall and 5 ft. apart if on the opposite sides.
- 2031. Designed Walls.—Compliance with the provisions of by-laws 2020 to 2026, and paragraphs (c), (d) and (h) of sub-bylaw (1) of by-law 2029 of these by-laws may be dispensed with, if detailed computations, demonstrating that the walls of the subject building have the necessary strength and stability and otherwise conform with the requirements of these by-laws, are submitted to the Surveyor.

- 2032. Hollow Concrete Blocks and Pre-cast Concrete Slabs.—A building of one storey may be enclosed above the base structure with external walls constructed of pre-cast concrete blocks not less than 6 in. in thickness (inclusive of cavities) or of pre-cast concrete slabs not less than 4 in. in thickness complying with the requirements of by-law 1404 of these by-laws if—
 - (a) the walls of that building excluding parapets do not exceed 12 ft. in height:
 - (b) the length of any wall does not exceed 20 ft. unless strengthened by cross walls or by external walls bonded into those walls or by a fireplace or projecting piers to the satisfaction of the Surveyor;
 - (c) the blocks are bedded and jointed in composition or cement mortar;
 - (d) trusses, joists or beams rest on templates let into the walls in such a manner as to transfer the load to an adequate bearing area of concrete;
 - (e) in the case of walls required by by-law 2028 of these by-laws to be built with a continuous cavity which are constructed of hollow concrete blocks, those blocks are designed and laid so as to maintain a cavity not exceeding 2 in. in width at the joints between the blocks; and
 - (f) in the case of walls of pre-cast concrete slabs, those slabs extend in a single length for the full height of the wall.

B.—Concrete Walls.

2033. Concrete Walls.—An unreinforced concrete wall shall be of the same thickness as required by these by-laws for masonry walls based on a unit thickness of 4 in.

By-law 2034. Amended by G.G. 14/6/67, p. 1598.

- 2034. Reinforced Concrete Walls.—(1) Every reinforced concrete wall shall have a thickness of at least 1/25th of its height or length between supports, whichever is the shorter, but in no case of less than 4 in., and shall have the necessary strength and stability.
- (2) A built-in pier or pilaster introduced to reduce the length between supports shall be not less in width or depth than 1/12th of the height of such pier or pilaster.
- (3) A horizontal support introduced to reduce the height between supports shall consist of a concrete slab joining the wall for the full length on at least one side or of a reinforced concrete beam of a width equal to at least 1/16th of the span.
- (4) Notwithstanding the provisions of by-law 2020, 2028 or paragraph (a) of by-law 2039, the external walls of a residential building may be constructed of single leaf reinforced concrete complying with sub-bylaw (1) of this by-law, if—
 - (a) the minimum thickness is 6 in.;
 - (b) the concrete consists of cement paste and properly graded sound aggregate, giving a dense waterproof concrete of a compressive strength not less than 3,000 lb. per sq. in. when tested as a 12 in. by 6 in. cylinder and broken at the age of 28 days;
 - (c) an approved integral waterproofing medium is included in the mix, unless the concrete is supplied by an approved pre-mix supplier;
 - (d) the concrete is adequately mechanically vibrated during placement:
 - (e) sufficient reinforcement is provided in addition to that required for fiexural reasons to prevent cracking, with a minimum steel area of .003 of the concrete area; and
 - (f) all joints are properly scabbled and primed before receiving the next placement of concrete.

Chases and Recesses.—A chase or a recess which would impair the stability of the wall or reduce its minimum thickness to less than 4 in. shall not be cut or formed in any concrete or reinforced concrete wall.

Division IV.—External Non-bearing Walls.

- 2036. Panel Walls.—(1) An external panel wall may be constructed of masonry laid in composition or cement mortar if-
 - (i) where the unsupported area of such wall does not exceed 300 square feet, the wall has a thickness of not less than 9 in. if a solid wall or 11 in. if a cavity wall;
 - (ii) where the unsupported area exceeds 300 square feet, the wall has a thickness of not less than 13½ in. if a solid wall or 15½ in. if a cavity wall;
 - (iii) the unsupported area between structural members does not exceed 500 square feet;
 - (iv) where the outer $4\frac{r}{2}$ in. of such wall is supported on continuous steel angles bolted to the face of the structural framework, it bears on those steel angles for not less than 3 in.;
 - (v) any panel wall constructed as a hollow wall is securely tied as specified in by-law 2026 (b) of these by-laws;
 - (vi) veneered walls or ashlar facing to such walls shall be permitted on condition that the total thickness shall not be less than 13 in. in the solid unless bonded as prescribed by by-law 2008 (5) of these by-laws.
- (2) An external panel wall may be constructed of reinforced concrete, if the thickness of that reinforced concrete—
 - (a) is not less than 4 in.; and
 - (b) is not less than 1/30th of the unsupported height between successive floors or beams unless laterally supported by cross walls, piers, or built-in columns, at intervals not exceeding 30 times the thickness of the wall.
- (3) The requirements of sub-bylaws (1) and (2) of this by-law as to minimum thickness may be waived, if detailed computations are submitted, demonstrating that the structure has the necessary strength and stability and that the maximum permissible working stresses under dead, live and wind loading are not exceeded,

Division V.—Cross Walls, Fire Walls, and Internal Bearing Walls. A .- Masonry Walls.

- 2037. Materials.—Every cross wall shall be constructed of the same kind of material and in the same manner as the wall to which it provides lateral support, or be constructed so as to act in an equivalent manner.
- 2038. Construction.—(1) Every cross wall, fire wall, or internal bearing wall constructed of masonry shall be properly bonded and solidly put together with composition or cement mortar or as provided in by-law 2019 of these by-laws with lime mortar, and walls shall be properly bonded at junctions.
- (2) Every cross wall shall be carried up to the plate level of the topmost storey.
- 2039. Thickness of Walls.—Where computations covering design By-law 2039. cross walls, fire walls, and internal bearing walls are not submitted, the following requirements shall be observed:-

Amended by G.G. 9/12/68, p. 3589.

- (a) General Provisions.—Every such wall shall have a thickness of not less than two-thirds the thickness required in figures 2020A and 2020B to these by-laws for external and party walls of the same dimensions and in the same class of building, except that-
 - (i) where the external or party wall is required by either of those figures to be 9 in in thickness, a cross wall or an internal bearing wall may be 4½ in. in thickness

- in the topmost and second topmost storeys of buildings of Classes I, IA, II, III, IV and V and in the topmost storey, only of buildings of Classes VI, VII, VIII and IX;
- (ii) every fire wall shall have a thickness of not less than 9 in.:
- (iii) where any part of a cross wall becomes an external wall, the external portion of that cross wall shall be of the thickness required for an external wall of the same height and length and belonging to the same class of building.
- (b) Thickness in Relation to Height of Storey.—If any storey exceeds in height 32 times the thickness prescribed by paragraph (a) of this by-law, the thickness of every cross wall, fire wall and internal bearing wall shall be increased to 1/32 part of the height of that storey, and the thickness of every such wall below that storey shall be increased to a similar thickness provided that, except in the case of cross walls $4\frac{1}{2}$ in. of such additional thickness may be confined to piers properly distributed, the aggregate widths of which amount to at least 1/4th part of the length of the wall.
- (c) Recesses and Openings.—The aggregate superficial area of all recesses and openings in cross walls, fire walls, and internal bearing walls shall not exceed that permitted for external and party walls constructed of similar materials; except that if a cross wall is carried on a girder across the ground storey and is supported by piers to the satisfaction of the Surveyor, it shall be deemed to be a cross wall, for the purpose of these by-laws.

B.—Concrete Walls.

- 2040. An unreinforced concrete wall shall be of the same thickness as required by these by-laws for masonry walls, based in a unit thickness of 4 in.
- 2041. Junctions.—Where a reinforced concrete cross wall joins a masonry external wall, the two walls shall be bonded to the satisfaction of the Surveyor with steel reinforcing rods, spaced at intervals of not more than $13\frac{1}{2}$ in.
- 2042. Reinforcement.—Every reinforced concrete wall shall have, in each direction, an amount of reinforcement of not less than .0025 of the cross sectional area, but the amount of reinforcement in any direction may be varied, in special circumstances, if the total reinforcement is not less than .005 of the cross sectional area.
- 2043. Chases and Recesses.—A chase or recess shall not be cut or formed in any concrete or reinforced concrete wall if that cutting or forming would impair the stability of the wall or reduce the minimum thickness to less than 3 in. or, in the case of a fire wall, 4 in

Division VI.—Internal Non-bearing Walls, Partition Walls and Partitions.

- 2044. Internal Non-bearing Walls.—An internal non-bearing wall not required to be a party or a fire wall shall be constructed of masonry, concrete or reinforced concrete and, except as regards thickness, shall comply with the requirements of Division V of this Part and if constructed—
 - (a) of masonry or concrete, that wall shall be sufficiently thick to withstand the stresses to which it may be subjected and

in any event shall not be less than the following minimum thickness—

Topmost two storous		Brick or Concrete in.	Stone in.
Topmost two storeys	****	 42	0
Three storevs next below		 9	12

For additional storeys an increase shall be made of not less than $4\frac{1}{2}$ in. for each three storeys including the basement; or

(b) of reinforced concrete, the minimum thickness shall be 3 in.

2045. Partition Walls.—(1) A partition wall which is not required to have a higher fire rating, may be constructed of brickwork, concrete blocks, terra cotta, gypsum blocks or any material shown on Table 604A of these by-laws as having a fire rating of one hour.

(2) The minimum thickness of every partition wall constructed of masonry or concrete shall be as determined by the following formula, but the length of the wall may be reduced by the intro-duction of stiffening piers to the approval of the Surveyor:—

$$T = \frac{3H+L}{200}$$

Where T = thickness in inches.

H = height in inches.

L = length in inches.

(3) A partition wall shall be of no less thickness than 3 in., unless anchored at each end.

(4) A partition wall shall be supported on reinforced concrete floors or steel or reinforced concrete beams unless designed and constructed so as to be self-supporting.

(5) A partition wall not required by these by-laws to have a fire rating may have the upper portion glazed if that glazing does not exceed 8 ft. in height, unless constructed of steel frames glazed with wired glass.

2046. Cupboard Walls.—A partition wall separating habitable rooms in a residential building of Class I or IA Occupancy, if not required for the structural stability of the building or to have a G.G. 9/12/68, 2500 fire resistance rating, may be constructed of materials other than those required by by-law 2045 of these by-laws; but a partition wall used in connection with a bedroom shall have a sound insulation value of not less than a decible reduction of 20 which, for the purposes of this by-law, shall be taken as being equivalent to a timber stud wall, sheeted on both sides with fibre board or

Amended by G.G. 9/12/68.

- Partitions.—(1) Subject to the provision of light and ventilation in conformity with the requirements of Part 10 of these by-laws to every room, compartment, corridor and passage, partitions not required to have a fire resistance rating may be constructed in a building of Class V, VI, VII or VIII Occupancy if the following conditions are complied with:
 - (a) In a building of Type 1 or 2 Construction, the partitions are constructed of a material specified in paragraph (b) of bylaw 608 of these by-laws.
 - (b) In a building of Type 1, 2 or 3 Construction, partitions constructed wholly or in part of combustible material are limited to a height of 7 ft. 6 in., so long as 12 lineal inches of partition for each 100 square feet of floor area in the case of unsprinklered buildings, or 15 lineal inches of of sprinklered buildings, is with Council approval, built to the height of the underside of the ceilings, or where there is no ceiling, to the roof plate level.

- (2) This by-law does not prohibit the construction within tenancies of partitions from floor to ceiling of incombustible materials or of glass in timber frames above a dado of any material specified in paragraph (b) of by-law 608 of these by-laws not more than 3 ft. 6 in. in height in a building of Type 1, 3, 4 or 5 Construction.
- (3) Where a building of Class V Occupancy is provided with a central air conditioning system, partitions, in which glass is incorporated, may be extended to the ceiling, if the area of glass in the partition is not less than 30 per cent. of the total area of the partition nor less than 10 per cent. of the fioor area of the partitioned room.

Division VII.-Parapets.

By-law 2048. Amended by G.G. 9/12/68, p. 3590.

- 2048. When Required to External Walls and Roofs.—(1) Every external wall built within 3 ft. of land not in the same occupation or within 3 ft. of any adjoining building or within 2 ft. of any street shall be carried up to form a parapet and shall have a fire-resistance rating of three hours, except in the case of outbuildings appurtenant to buildings of Classes I, IA, II, or III Occupancy, which shall have a fire-resistance rating of not less than one hour.
- (2) Every roof built within 2 ft. 6 in. of land not in the same occupation or within 2 ft. 6 in. of any adjoining building or within 2 ft. of any street shall be protected by means of a parapet wall having a fire-resistance rating of three hours except in the case of outbuildings appurtenant to buildings of Classes I, IA, II or III Occupancy, patio houses, town houses, or row houses which shall have a fire-resistance rating of one hour.
- (3) Notwithstanding the foregoing provisions of this by-law, a parapet shall not be required by reason only of a wall being within 2 ft. of a street where—
 - (a) the roof has a fire-resistance rating of three hours, or
 - (b) the roof is flat or sloping away from the street, or
 - (c) the roof is sloping towards the street and any eave projects not more than 2 feet and the building for its full width is fitted with a street verandah not less than 8 feet in width, the roof of which slopes towards the building to which it is attached.

By-law 2049. Substituted by G.G. 18/1/67, p. 79.

- 2049. Party Walls and Fire Walls.—(1) Subject to sub-bylaw (2) of this by-law, a party wall and a fire wall shall be carried up to form a parapet.
- (2) A party wall separating fiats of Class II Occupancy shall be carried up to, but may be finished at, the underside of the roofing material.

By-law 2050. Amended by G.G. 6/2/69, p. 456.

- 2050. Construction.—(1) Every parapet shall be constructed of—
 - (a) masonry set in cement or composition mortar properly weathered on top, and of a thickness not less than \$\frac{1}{2}\$th of its height or 8 in., whichever is the greater, except in the case of single storey buildings permitted by by-law 2019 of these by-laws to be constructed in lime mortar where the thickness shall be not less than \$\frac{1}{2}\$th of its height or 8in., whichever is the greater;
 - (b) concrete of a thickness not less than 1/10th of its height or 6 in., whichever is the greater; or
 - (c) where the parapet is connected to a reinforced roof or wall, reinforced concrete, not less than 4 in. in thickness.
- (2) In the case of a building of one storey permitted by by-law 2025 of these by-laws, to be constructed with external walls $4\frac{1}{2}$ in. in thickness, the parapet may be $4\frac{1}{2}$ in. thick.

- (3) Notwithstanding the provisions of sub-bylaw (1) of this bylaw, in the case of single storey structures of Classes IV, V, VI, VII and VIII Occupancy where the roof is flat or sloping away from the street, a parapet may be constructed on a street frontage from the ceiling level upwards, of non fire resisting material, being—
 - (a) non-corrosive sheet metal or galvanised iron of at least 20
 - (b) glass of at least $\frac{1}{4}$ in. thickness or such greater thickness as the Surveyor may stipulate, and wired or armoured except as to windows: or
 - (c) asbestos cement of at least $\frac{3}{8}$ in thickness,
- if the material is firmly secured to metal framework or masonry of a design approved by the Surveyor.
- 2051. Minimum Heights.—Every parapet in a building of Classes I, IA, II, III, IV, V, VI, VIII, IX and X Occupancy shall be carried to a height of 15 in. from its highest part of the adjoining gutter, or where no gutter adjoins from the roof covering measured. gutter, or where no gutter adjoins, from the roof covering measured at right angles to the slope of the roof.

- 2052. Parapets above Dormers.—A parapet on an external or party wall shall be carried up above any dormer, lantern light, skylight or other erection of combustible material, fixed above the roof or flat on any building within 4 ft. of that parapet wall, and to the thickness required by by-law 2050 of these by-laws.
- 2053. Damp Proofing.—Every masonry parapet shall have a horizontal damp course as required by by-law 2056 of these by-laws.

Division VIII.—Damp Courses.

- 2054. Horizontal Damp Courses.—(1) Every masonry wall and fire place shall have a complete and continuous damp course, constructed of approved, durable material impervious to moisture, beneath the level of the lowest floor and at a height of not less than 3 in. above the surface of the ground adjoining the wall or chimney of the fire place.
- (2) Where factory premixed damp course is used, the requisite gauging water only shall be added, on the site.
- 2055. Crushing Strength of Mortar.—Damp-proofing mortar shall have a crushing strength of at least equal to that of the mortar of which the wall is built.
- 2056.—Damp Proofing of Parapets.—Where a wall is finished with a parapet, a damp-proof course, as prescribed in by-law 2054 of these by-laws, shall be inserted, at the base of the parapet.
- 2057. Vertical Damp Course.—Where any portion of the walls of the lowest storey of a building is below the level of, and in contact with, the ground adjacent to those walls, that portion shall be enclosed with walls impervious to moisture or with cavity walls, having an intervening cavity between those walls of a width of not less than two inches and extending from the base of such walls to a height of not less than two parts of the graphy. to a height of not less than 6 in. above the surface of the ground immediately adjoining the exterior of such storey; the cavity shall be effectively drained and a continuous horizontal damp course, as described in by-law 2054 of these by-laws shall be inserted in the wall at the base and the top of the vertical damp course or cavity.
- 2058. Junction of Damp Courses.—Where a horizontal damp course provided in a wall or floor meets any vertical damp course that damp course shall be effectively junctioned.

2059. Flashings of approved material shall be provided about a door, window or other opening in an external wall (such as beneath sills and over heads of frames) in a manner that will effectively prevent the passage of moisture from outside to inside.

Division IX-Existing Walls and Buildings.

- 2060. Approval Required to Increase Thickness.—An existing wall shall not be increased in thickness, without the approval of the Surveyor.
- 2061. Construction.—Where an increase in the thickness of an existing wall is approved, the additional thickness shall (unless otherwise approved by the Surveyor)—
 - (a) have a minimum thickness of $4\frac{1}{2}$ in.;
 - (b) be constructed of material similar to that of the existing wall; and
 - (c) be bonded in to the existing wall to a depth of not less than 4 in. and for at least one-fourth of its area.
- 2062. Additional Storey on an Existing Building.—Where the walls of an existing building are already the minimum allowable by these by-laws, an additional storey may be constructed on the existing building without the walls being increased in thickness, subject to the approval in writing of the Surveyor and then only if—
 - (a) the walls and floor of such storey are constructed of reinforced concrete; or of framed fire resisting construction with panel walls;
 - (b) the roof is constructed of reinforced concrete or the tops of opposite walls are effectively tied together with reinforced concrete to the approval of the Surveyor;
 - (c) special provision is made for reinforcing the junctions of columns and of roof and floor beams and slabs;
 - (d) the additional storey complies in all respects with the provisions of these by-laws;
 - (e) the total height of the building, does not exceed the maximum height permitted by these by-laws; and
 - (f) the total load on any portion of the building and the bearing on the soil does not exceed that permitted by these by-laws.

(Note.—For walls of Lift Wells see by-law 3003 of these by-laws.)

PART 21.

FLOORS.

- 2101. Floors in Buildings of Type 1 and 2 Construction.—In a building of Type 1 or 2 Construction, floors required to have a fire resistance rating of two or three hours shall be constructed in accordance with the requirements of Parts 6 and 24 of these by-laws.
- 2102. Floor Fulfilling More than One Function.—Where any floor is required to fulfil more than one of the functions specified in these by-laws, it shall be constructed in accordance with the highest standard prescribed in any respect for any of its functions.
- 2103. Structural Steel Floors,—All structural steel in any floor shall be designed in accordance with the provisions of Part 24 of these by-laws.
- 2104. Concrete Floors not Required to have a Fire-resistance Rating.—A floor constructed of concrete, steel and concrete, or rib and hollow block construction and not required to have a fire resistance rating shall be designed in accordance with the provisions of Part 24 of these by-laws.

2105. Timber Floors.—A timber floor shall conform as regards construction and size with the requirements of Part 25 of these by-laws.

- 2106. Timber in Floors of Fire-resisting Construction.—Timber may be used in a floor of fire-resisting construction for the construction or securing of floor or ceiling coverings if—
 - (i) the prescribed thickness of fire-resisting material is maintained, throughout the whole area of the floor; and
 - (ii) in eating houses, and any other buildings required by the Council, the intervening spaces between battens beneath the wooden flooring is completely filled with fire-resisting materials.
- 2107. Mezzanine Floors.—A mezzanine floor or gallery may be constructed of timber, unprotected steel, or both, subject to the following conditions, namely—
 - (a) a mezzanine floor shall not be constructed in any storey with a clear height from floor to ceiling of less than 15 ft.;
 - (b) the height, width, and area of a mezzanine floor shall be in conformity with the following table:—

Use	Minimum Ceiling Height	Maximum Width	Maximum Area of Mezzanine Floors
Storage and display Purposes other than storage and display Do. do. do. Do. do. do.	ft. in. 7 0 7 6 8 3 9 0	ft. in. 15 0 10 0 12 0 15 0	$\frac{1}{3}$ area of room $\frac{1}{5}$ area of room $\frac{1}{4}$ area of room $\frac{1}{3}$ area of room

- (c) a mezzanine floor shall not exceed the maximum width set out in paragraph (b) of this by-law, or the width in subparagraph (i), (ii) or (iii) of this paragraph, whichever is the least, that is to say—
 - (i) when placed along both sides of a room, one-sixth of the width of the room;
 - (ii) when placed along one side of a room, one-third of the width of the room; and
 - (iii) when placed across the end of a room, one-third the length of the room;
- (d) mezzanine floor areas shall be provided with light and ventilation in accordance with these by-laws, in that regard;
- (e) a mezzanine floor shall not be enclosed above a height of 5 ft. 6 in. and the upper 2 feet of any enclosure shall consist of glass or louvres securely fitted in proper frames;
- (f) a mezzanine floor with a ceiling height of less than 9 feet shall not be approved for the purpose of providing accommodation for extra operatives where those extra operatives would cause the number of operatives to exceed those allowed by regulations made under the Factories and Shops Act, 1963; and
- (g) every mezzanine floor shall be provided with alternative means of egress, complying with the requirements of Part 8 of these by-laws; but alternative means of egress may be omitted in the case of a mezzanine floor on which a person cannot be trapped, in the event of fire, if that floor does not exceed 1,000 sq. ft. in area.

- 2108. Protection of Floors from Damp.—(1) The ground floor of any building, and the floors of any basement, cellar, or other room below the level of the ground immediately adjoining the building shall be constructed of 4 in. concrete with air space to permit the provision of sub-floor ventilation, subject to such floors being provided with an efficient damp course when required by the Surveyor.
- (2) Sub-soil drains complying with the requirements of by-law 1703 of these by-laws shall be provided when considered necessary by the Surveyor.

By-law 2109. Amended by G.G. 18/1/67, p. 79; G.G. 3/10/67, p. 2597.

- 2109. Sub-Floor Ventilation.—(1) When the lowest floor in any building is constructed clear of the ground, the space between the bottom of the bearers and the ground immediately below shall be not less than 6 in., or, where termite susceptible flooring is used, less than 12 in. and shall be ventilated.—
 - (a) by openings in the external walls properly protected by rat-proof air-bricks or gratings of a sufficient size to provide a nett ventilating area of 2 square inches per 5 foot run of external wall; and
 - (b) by openings in the internal base walls of a nett area of 3 square inches per foot run of base wall,

but, where damp soil occurs under or around the building, such additional ventilation as may be directed by the Building Surveyor shall be provided.

- (2) The openings required by paragraphs (a) and (b) of sub-bylaw (1) of this by-law shall be arranged so as to permit a continuous circulation of air to pass beneath the whole of the flooring.
- 2110. Openings through Floors.—Where openings are formed through floors, each of those openings shall be trimmed for, with trimmers and trimming joists of sufficient size to support the additional loads.
- 2111. Floors of Bathrooms, Laundries and W.C's.—The floor of every bathroom, laundry or W.C. shall be constructed of concrete not less than 3 in. in thickness, properly surfaced and graded to an approved floor outlet; but in the case of brick veneer, and wood-framed construction buildings, approved materials, as specified in by-laws under the Health Act, 1911, may be used.
- 2112. Residential Flats.—The floors of a residential flat building shall comply with the provisions of by-law 2809 of these by-laws.
- 2113. Construction of Floors under Gas or Electric Stoves.—The floor under any oven or stove heated by gas or electricity shall be formed of incombustible and non-conducting materials, unless a space of not less than 6 in. is provided between the floor and the bottom of the oven or stove.

PART 22.

ROOFS AND ROOF STRUCTURES.

- 2201. Drainage from Roofs.—Drainage from roofs shall be provided in accordance with the by-laws of the Local Health Authority.
- 2202. Fire-resisting Roofs.—(1) Any building exceeding three storeys in height, built in an industrial or business district, shall have a flat roof with a fire-resistance rating of not less than three hours, but a pitched roof not having a fire-resistance rating may be constructed above a roof with that fire-resistance rating, subject to the provision of a flat walkway not less than 8 ft. in width around the pitched roof; and a pitched roof not having a fire-resistance rating may be constructed over caretakers' quarters.

- (2) The provisions of this by-law do not apply to buildings erected at a greater distance than 20 ft. from the boundaries of the site.
- 2203. Roof Coverings.—(1) A concrete roof with a fire rating shall, unless otherwise permitted, be covered with mineral asphalt of not less than half an inch in thickness or with two layers of approved bituminous roofing felt and a surface covering of bituminous roofing material or with other approved impervious material.
- (2) Every roof not required to have a fire-resistance rating, together with every fiat and gutter forming part of the roof and every turret, dormer, lantern light, skylight, or other erection placed thereon, shall be externally covered with fire-retardant materials, as defined for the purpose in by-law 608 (a) of these by-laws, securely fixed to withstand wind loads; except that—
 - (a) cornices, and barge boards, of dormers, of not exceeding 12 in. in depth, and the doors, door-frames, windows and sash frames of dormers, turrets, lantern lights, skylights and other erections other than those at the bottom of light courts may be of wood;
 - (b) fiat roofs shall be covered externally with sheet metal of a thickness not less than 26 gauge or with two layers of approved felt and a surface covering of bituminous roofing material or with such other materials as may be approved by the Surveyor; and
 - (c) plastic roof sheeting may be used in positions where, in the opinion of the Surveyor, this does not constitute a fire hazard.
- 2204. Only One Storey in Roof.—Not more than one storey shall be constructed in the roof of any building.
- 2205. Pent Houses or Bulkheads on Roofs.—(1) A pent house, bulkhead or any structure, or shaft extending, above the roof (whether used to enclose a stairway, tank, lift machinery or other apparatus, or not), but not including an aerial support less than 10 ft. in height or a fiag pole, cooling tower or other structure excluded by the Surveyor, shall, in the case of buildings of four or more storeys, be constructed with walls and roof having a fire-resistance rating of not less than two hours and shall, if so required by these by-laws, have a higher fire-resistance rating.
- (2) Unless the walls of any structure to which the provisions of sub-bylaw (1) of this by-law applies are supported by walls conforming with the requirements of Part 20 of these by-laws for external walls, they shall be supported by fire-protected encased steel or reinforced concrete girders.
- (3) Any roof structure to which this by-law refers and which is not required to have a fire-rating shall be constructed of approved fire-retardant materials.
- 2206. Tanks.—(1) A tank to contain water or other fluid on or above the roof of any building shall be supported on masonry, structural steel, or reinforced concrete except that the decking supporting an iron tank may be of jarrah not less than 2 in. in thickness.
- (2) A tank containing more than 500 gallons shall, if placed in or on a building, be supported by structural members having a fire rating as specified in Table 604C of these by-laws, or not less than two hours.
- (3) A cover on top of a water tank placed on a roof shall slope towards the outer edges of the tank and, if of wood, shall be covered with metal.
- (4) Facilities shall be provided for cleaning out and for emptying any tank, in case of emergency.

2207. Access to Roof Space.—Convenient access by means of a manhole or otherwise shall be provided to the space between any ceiling and the roof and to the space above a false ceiling in the case of a building where the clear air space above the ceiling or false ceiling and the roof or floor over exceeds two feet in height.

2208. Timber Roof Construction.—Sizes and spacing of roof timber shall be as prescribed by Part 25 of these by-laws.

2209. Enclosure of Flat Roofs.—Every flat roof to which access is provided by lift or stairs shall be enclosed by a parapet conforming with the requirements of Division VII of Part 20 of these by-laws, except that that parapet shall either be continued to a height of 3 ft. 6 in. or be surmounted by an approved metal guard railing to a total height of 3 ft. 6 in. above the roof and the parapet may be replaced by a railing not less than 3 ft. 6 in. high, but, where the Commissioner of Public Health has under Part VI of the Health Act, approved of a handrail of a lesser height than that specified by this by-law, the handrail may be of that lesser height.

(N_0 te.—For requirements of roofs above furnaces see Part 23 of these by-laws. For requirements relating to roofs of buildings of unprotected metal and timber frame construction see Part 25 of these by-laws.)

Part 23.

CHIMNEYS, FIREPLACES, FLUE PIPES, ETC.

Division I.—General Provisions.

- 2301. Materials for Chimneys.—Every chimney shall be constructed of—
 - (a) reinforced concrete;
 - (b) solid masonry properly bonded and solidly put together with mortar; or
 - (c) other approved, good, hard, durable, non-inflammable, fire-resisting material, properly and solidly put together, and this requirement as to material shall be deemed to be satisfied by the use of any material which complies with the list for materials for flues, furnace casings, hearths, and similar purposes prescribed in the S.A.A. specifications, being Item 8 of the Appendix.
 - 2302. Construction of Chimneys.—Every chimney shall be-
 - (a) built upon solid foundations with footings complying with the requirements of Part 19 of these by-laws;
 - (b) carried upon steel girders bearing directly upon walls having the necessary strength and stability; or
 - (c) carried upon corbels of masonry, steel, concrete, or reinforced concrete, the work so corbelled being constructed for the full width of the jamb and projecting not more than 14 in. from the face of the wall.
- 2303. Construction of Hearths.—(1) A hearth constructed of stone, slate, bricks, tiles, cement or other approved, non-inflammable, fire-resisting material shall be fixed under and in front of every fireplace opening.
 - (2) Every hearth shall-
 - (a) be solidly and securely supported;
 - (b) have a thickness of not less than 4 in.;
 - (c) extend not less than 6 in. beyond each end of the fireplace opening;
 - (d) project not less than 14 in. from the face of the chimney breast; and
 - (e) be so laid that its surface is not lower than the floor of the room in which the hearth is situated.

- 2304. Jambs of Fireplaces.—The jambs of every fireplace opening shall be at least 8 in. in thickness on each side of the fireplace
- 2305. Fireplace Backs.—The back of every fireplace opening from the hearth up to a height of 12 in. above the arch or lintel shall be constructed of-
 - (a) solid masonry at least 8 in. thick;
 - (b) reinforced concrete at least 6 in. thick; or
 - (c) reinforced concrete faced with masonry or fire-brick of a total thickness of 6 in.;

but an opening for a stove or a fire-brick grate may be of brickwork 4 in. thick.

- 2306. Chimney Breasts.—The breast of every chimney shall be of incombustible material at least 4 in. in thickness.
- 2307. Arches and Lintels.—An arch of brick, stone, or concrete or a lintel of steel or reinforced concrete of sufficient strength shall be built over the opening of every fireplace to support the breast of the fireplace.
- 2308. Location of Steam Pipes, etc.—A pipe for conveying steam or smoke or other products of combustion shall not discharge into a street, or be fixed against any building on the face adjoning any street.
- 2309. Distance of Steam Pipes from Combustible Material.plpe for conveying steam or air at a temperature exceeding 212 degrees Fahrenheit, shall not be fixed nearer than 6 in. to any combustible material and any lagging used shall be of incombustible
- 2310. Cutting Away of Chimney Breast in Party Walls.—A chimney breast or shaft built with or in any party wall shall not be cut away, unless the Surveyor certifies that the cutting away can be done without injuriously affecting the stability of any building.
- 2311. Gas Cooking Stoves.—(1) Where a gas cooking stove is installed in a room of a building of Class I, IA or II Occupancy, the by G.G. room shall be ventilated-
- Substituted by G.G. 18/1/67, p. 79.
 - (a) by at least 24 sq. in. of unobstructed ventilation to the outside air for every 100 sq. ft. of floor area; or

 Amended by G.G. 9/12/68, p. 3590.
 - (b) by an exhaust fan connected to the outside air.
- (2) Canopies and flues to gas stoves shall be such as satisfy, and shall be fitted in conformity with, the State Electricity Commission of Western Australia, Gas Department, Code of Practice—Gas Installation.
- 2312. Flue Pipes for Gas Appliances.—(1) Every flue pipe for gas appliances shall be constructed in accordance with the requirements of the State Electricity Commission of Western Australia.
 - (2) Gas heaters shall be equipped with a proper flue-
 - (a) where installed in a bedroom or bathroom; or
 - (b) where installed in any other room, if the heat input exceeds 500 B.T.U.s, per hour, per 100 cubic feet of room space.

- 2313. Flue Pipes for Fuel Bath Heaters and Portable Coppers.—Any flue pipes for a fuel bath heater or portable copper shall be carried through the roof to a height of not less than 18 in. and the projecting portion of the flue pipe shall be provided with an outer casing 2 in. clear of the flue pipe, commencing at the ceiling level carried to at least 6 in. above the roof adjoining and terminating in an approved cowl, cap, or terminal.
- 2314. Prevention of Emission of Smoke.—(1) Every furnace and chimney shall be so used and managed as to minimise, as far as possible, the emission of smoke.
- (2) If, in the opinion of the Surveyor, any furnace or chimney emits an unreasonable amount of smoke, the Council may serve notice on the owner or occupier of the land on which such furnace or chimney exists, requiring the carrying out of any specified alterations or additions thereto [within a time specified in the notice] in order to minimise the emission of smoke.
- (3) Every owner or occupier served with a notice under the last preceding sub-bylaw shall comply therewith, to the satisfaction of the Surveyor.

Division II.—Chimneys Not Used for Trade Purposes.

- 2315. Height of Chimneys.—Every chimney shaft shall be carried up not less than 1 ft. above any part of the roof structure within a horizontal distance of 12 ft. and a chimney shall not be built higher above the roof, flat, or gutter adjoining thereto than a height equal to six times the least width of the chimney shaft, at the level of the highest point in the line of junction, unless the chimney shaft is built with, and bonded to, another chimney shaft not in the same line with the former, or is otherwise rendered secure, to the satisfaction of the Surveyor.
- 2316. Inclination of Chimneys and Flues.—A chimney or flue shall not be inclined at a less angle than 45 degress to the horizontal and every angle shall be properly rounded; but, where the chimney or flue has soot doors (approved by the Surveyor), of not less than 40 square inches, the Surveyor may sanction any other angle.
- 2317. Thickness of Flues.—Every chimney, smoke flue or chimney shaft shall be carried up in solid masonry not less than 4 in. in thickness throughout; but, where the upper side of any such chimney or flue is constructed at an angle of less than 45 degrees with the horizontal, the thickness of the upper side shall not be less than 9 in.
- 2318. Soot Doors.—Every soot door shall be distant at least 15 in. from any woodwork.
- 2319. Rounding of Angles.—Every angle at a change of direction in a chimney shall be properly rounded.
- 2320. Lining of Flues.—The inside of every flue, and also the outside where passing through any floor, roof or space enclosed by the roof or behind or against any woodwork, shall be rendered or pargetted, or lined with fire-resisting piping or stoneware.
- 2321. Plugs in Chimneys.—A wooden plug shall not be driven nearer than 5 in., or an iron fastening nearer than 2 in., of the inside of any flue or chimney opening.
- 2322. Timber near Chimneys.—Timber or woodwork shall not be placed—
 - (a) under any chimney opening, within 6 in. of the upper surface of the hearth of the chimney opening; or
 - (b) within 2 in. of the face of the brickwork or stonework about any chimney or flue, unless the face of the brickwork or stonework is rendered.

- 2323. Flashings of Chimney Stacks.—Every chimney stack shall be effectively flashed at its junction with the roof.
- 2324. Construction near Boiler or Furnace.—(1) Every floor or portion of a floor under or within a distance of 6 in. of any boiler or furnace shall be constructed of materials having a fire-resistance rating of two hours.
- (2) Every portion of a ceiling over, and within 6 ft. of, a furnace shall be constructed of materials having a fire-resistance rating of two hours.
- (3) Every portion of a wall within a distance of 6 ft. of any boiler or furnace shall be constructed of materials having a fire-resistance rating of one hour.
- (4) Where the heating unit is adequately self-insulated the provisions of sub-bylaws (2) and (3) of this by-law do not apply.
- 2325. Construction of Floors near Fuel Stoves.—The floor under every stove not heated by gas or electricity and the floor surrounding that stove for a space of 15 in. in front of every fire and 9 in. elsewhere shall be formed of materials of an incombustible and non-conducting nature, having a thickness of not less than 3 in.
- 2326. Solid Fuel Burning Slow Combustion Stoves and Space Heating Appliances.—Notwithstanding anything contained in Divisions I and II of this Part, insulated solid fuel burning stoves and slow combustion space heating appliances of a type and construction approved by the Surveyor may be installed in a dwelling or residential flat, subject to the following conditions, that is to say:—
 - (a) Hearths.—Every stove or space heating appliance to which this by-law applies shall stand on a hearth or slab of concrete not less than 3 inches in thickness or other approved durable material providing not less than the same measure of thermal resistance (that is, a fire-resistance rating of 1½ hours).
 - (b) Backing Wall.—The backing wall to that stove or appliance shall have a fire-resistance rating of not less than 2 hours over an area of not less than the back of the stove or appliance unless separated therefrom by a space of not less than 12 inches; but that space may be reduced to 6 inches in the case of a stove or appliance with an approved insulated back, subject to the space at the rear being enclosed along its top and sides with heavy gauge wire mesh or perforated metal to prevent the entry of combustible materials when the back of the stove or appliance is within 12 inches of the backing wall.
 - (ba) Separation from Surrounding Structures.—The stove or appliance shall be installed so that there is no wall or other structure of a fire-resistance rating of less than 2 hours within a distance of 12 in. of either end, unless the end is insulated, in which case that distance may be reduced to 6 in.
 - (c) **Hoods.**—Every free standing stove shall be provided with a hood or canopy of cross sectional area of not less than the area of the top of the stove.
 - (d) Flues.—(i) Any flue shall provide not less than 20 square inches of airway with no cross sectional dimensions less than 4 inches and shall be connected directly to the smoke outlet of the stove or appliance and be carried up continuously and vertically to a point not less than 12 inches above the highest part of the roof at the point of emergence.
 - (ii) In the case of a stove, the flue shall be surrounded throughout its full height from the top of the stove or from the top of the hood or canopy over the stove to a

height not less than 6 inches above the roof with a sleeve or casing providing not less than 2 inches of clear airway between the flue and the casing.

- (iii) A flue shall be of steel not thinner than 20 S.W.G. or asbestos cement pipe not thinner than 5/16th in. and the casing of the flue shall be of steel not less than 20 S.W.G. or asbestos cement pipe not less than 5/16th in. in thickness, in the case of a stove, and of asbestos not less than $\frac{1}{2}$ in. in thickness, in the case of a space heater.
- (iv) A flue shall be constructed in such a manner that it is removable for replacement and be held in position centrally in the casing by metal spacers of the minimum cross sectional area necessary for stability.
- (v) Combustible material shall not be placed within 2 in. of the flue casing or 9 in. of the outlet or flue of a space heating appliance, where it passes through the external wall of a timber framed building.
- (vi) An external flue shall be carried up ${\bf 6}$ in clear of combustible materials.

2327. Solid Fuel Burning Open Fires.—Notwithstanding anything contained in Divisions I and II of this Part, solid fuel burning open fires may be installed in a dwelling or residential flat subject to the following conditions, that is to say:—

- (a) Hearths.—(i) Every solid fuel burning open fire shall be provided with a hearth of stone, brick or concrete of not less than 3 inches in thickness and 14 inches in width, extending around the open portions of such fireplace.
 - (ii) A hearth may be constructed of approved, durable material, other than those mentioned in subparagraph (i) of this paragraph, if of an equivalent or greater measure of thermal value than those materials and having a fire-resistance rating of not less than $1\frac{1}{2}$ hours.
- (b) Hoods.—Every solid fuel burning open fireplace shall be provided with a hood or canopy of cross sectional area of not less than the area of the fireplace.
- (c) Flues.—(i) The flue leading from a hood or canopy shall provide not less than 60 square inches of airway with no cross sectional dimension less than 6 inches and shall be carried up continuously and vertically to a point not less than 12 inches above the highest part of the roof at the point of emergence.
 - (ii) The flue shall be surrounded from the ceiling level to a height of not less than 6 inches above the roof with a sleeve or casing providing not less than 2 inches of clear airway between the flue and the casing.
 - (iii) Flues shall comply with the requirements of by-law 2326 (d) (iii), (iv), (v) and (vi) of these by-laws; but flues may be of copper or other approved metal not less than 20 S.W.G.

Division III.—Factory Chimneys and Chimneys Used for Commercial Purposes.

2328. Flues Generally.—A flue used for the purpose of any factory, trade or business, or for the range or cooking apparatus of any hotel, tavern or eating-house shall be surrounded with brickwork at least 9 in. thick, or by reinforced concrete at least 6 in. thick, from the floor of the storey on which the oven, furnace, steam boiler or other fire served by the flue is situate, to 18 in. above the highest part of the roof structure.

- 2329. Construction of Masonry Chimney Shafts.—Every brick or masonry factory, or commercial, chimney shaft shall be constructed in conformity with the following provisions, that is to say:—
 - (a) every detached shaft shall be carried up throughout in masonry or brickwork and if detached shall be built with a batter from the base to the top of the shaft at the rate of at least 1\frac{1}{4} in. in 10 ft. of height;
 - (b) the brickwork of the topmost 25 feet of any shaft of which the perimeter does not exceed 20 feet or the circumference 16 feet (as the case may be) shall be not less than 9 inches in thickness and, in the case of a shaft having greater dimensions, shall be not less than 14 inches;
 - (c) the thickness of the brickwork of any portion of a shaft, below the topmost 25 feet, shall be at least $4\frac{1}{2}$ inches greater than that of any 25 feet of the shaft above it;
 - (d) every cap, cornice, pedestal, plinth, string course or other variation from plain brickwork shall be provided as additional to the thickness of brickwork required by this bylaw; and the foundation of the shaft shall be on concrete or other sufficient foundations;
 - (e) the footings inside and outside the shaft shall be spread around the base, by regular offsets to a projection at least equal to the thickness of the enclosing brickwork at the base of the shaft;
 - (f) the width of the base of the shaft, if square or rectangular, shall be at least one-tenth of the proposed height of the shaft, or, if round or of any other shape, then one-twelfth of the height, but the footing shall also be so proportioned as not to exceed the allowable pressure on the soil.
 - (g) the height of the shaft shall be measured from the top of the footings to the shaft; and
 - (h) the top six courses of the shaft shall be laid in cement mortar.
- 2330. Chimney Shafts Constructed of Materials Other Than Masonry.—A chimney shaft of reinforced concrete, steel or any material conforming to the requirements of by-law 2301 (c) of these by-laws shall be constructed in accordance with plans and computations approved by the Surveyor.
- 2331. Distance of Flues from Combustible Material.—A flue for conveying smoke or other products of combustion shall not be placed nearer than 9 in. to any combustible material and any lagging used shall be of incombustible material.
- 2332. Lining of Flues.—(1) The inside of every chimney shall be rendered or pargetted or lined with approved fire-resisting material.
- (2) Any firebrick lining built inside the lower portion of any chimney shaft shall be additional to and independent of the thickness of the masonry prescribed by these by-laws and shall not be bonded therewith.
- 2333. Construction of Floors and Ceilings Near Ovens, Boilers or Furnaces.—(1) Every floor or portion of a floor under or within 6 ft. of any oven, boiler or furnace shall be constructed of materials having a fire-resistance rating of not less than three hours.
- (2) Any floor, ceiling, or roof or portion thereof above and within a distance of 6 ft. of any oven, boiler or furnace, shall be constructed of materials having a fire-resistance rating of not less than three hours.
- (3) Where any heating unit is adequately self-insulated the provisions of sub-bylaw (2) of this by-law do not apply.

- 2334. Construction of Walls Near Ovens, Boilers, or Furnaces.— Every wall of any room or enclosure housing or surrounding any oven, boiler or furnace shall have a fire-resistance rating of not less than—
 - (a) four hours, in the case of any wall or portion of a wall, within a distance of 6 ft. of the oven, boiler or furnace; and
 - (b) one hour, in the case of every wall or portion of a wall distant more than 6 ft. of the oven, boiler or furnace.
- 2335. Boiler Rooms.—Notwithstanding the provisions of by-laws 2333 and 2334 of these by-laws, the Council may require any oven, boiler or furnace to be housed within a room constructed of materials having a fire-resistance rating of three hours, in the case of floors, walls and ceilings.

PART 24.

STRUCTURAL CONCRETE AND STEELWORK.

Division I.—General Provisions.

- 2401. Structural Steel and Steel Frame Construction.—Except where prescribed to the contrary by these by-laws any structural steel and steel frame construction in any building shall be designed, fabricated and erected in accordance with the requirements of the S.A.A. specifications, being Item 36, 37 or 22 of the Appendix, whichever is applicable.
- 2402. Reinforced Concrete Construction.—Any reinforced concrete construction shall, except where prescribed to the contrary by these by-laws, conform to the requirements of the S.A.A. code, being Item 18 of the Appendix.
- 2403. Drawings and Calculations to be Prepared by Qualified Persons.—A structural drawing or calculation of the stresses of a steel-framed or reinforced concrete structure shall not be accepted unless that drawing or calculation has been prepared by or under the control of a qualified engineer or architect who has had experience in the design and construction of that type of framed construction.
- 2404. Working Stresses.—Subject to the provision of by-laws 2401 and 2402 of these by-laws, working stresses shall not exceed, in the case of—
 - (a) structural steel members, the values set out in the S.A.A. specifications, being Items 35 and 36 of the Appendix;
 - (b) reinforcing steel, the values set out in the S.A.A. specification, being Item 35, and the S.A.A. code, being Item 18 of the Appendix;
 - (c) steel or iron castings, the values set out in the S.A.A. specification, being Item 35 of the Appendix;
 - (d) concrete, the values set out in the S.A.A. code, being Item 18 of the Appendix.
- 2405. Pre-cast Concrete Units.—The use of pre-cast reinforced concrete units is permitted in the construction of floors and other suitable portions of buildings, subject to compliance with the provisions of these by-laws in regard to—
 - (a) quality of materials;
 - (b) loading and stresses on the materials; and
 - (c) workmanship;
- if it be shown that the building has the necessary strength and stability.

- 2406. Exemptions from Stress Limitations.—(1) The stress limitations prescribed by these by-laws do not apply to a pre-cast reinforced concrete unit if—
 - (a) the unit is manufactured under approved factory conditions and competent engineering control to the satisfaction of the Council and is branded with the permanent identification mark of the manufacturer;
 - (b) proper testing facilities are provided for testing the unit;
 - (c) at its age on delivery, the unit is capable of sustaining, without damage, a superimposed test load, calculated as half the dead load, plus $1\frac{1}{2}$ times the live load; and
 - (d) when so required, tests are carried out, by the manufacturer, in the presence of the Surveyor.
- (2) In any test conducted under the provisions of paragraph (d) of sub-bylaw (1) of this by-law— $\,$
 - (a) specimens to be tested shall be selected by the Surveyor;
 - (b) as many as 10 per cent. of the batch of units under test may be tested as provided by paragraph (c) of sub-bylaw (1) of this by-law;
 - (c) one per cent. of the batch of units under test may be tested to the point beyond which those units will sustain no further load and the load at failure shall be not less than $2\frac{1}{2}$ times the design load consisting of dead load plus live load; and
 - (d) failure of selected units to pass any test, under the provisions of this sub-bylaw, shall occasion the rejection of the whole batch of units under test.
- 2407. Reinforcement in Hydraulic Works.—In any hydraulic works, the tensile stress in the steel reinforcement shall be reduced sufficiently to keep cracks in the concrete within the limits required for water tightness.

Division II.—Reinforced Brick Masonry.

2408. Working Stresses.—The allowable unit working stresses in reinforced brick masonry constructed under the supervision of a qualified engineer, shall not exceed the values given in the Table to this by-law.

Table 2408.

	Allowable U nit Working					
Types of Stress.	Stress.					
	lb. per sq. in.					
Compression (extreme fibre stress in	bending) 400					
Direct compression on piers	300					
Shear (no web reinforcement)	25					
Shear (with web reinforcement taking entire						
shear)	50					
Bond-deformed bars, horizontal and	l vertical 60					
Modulus of elasticity, E	1,200,000					

- **2409.** Design.—The formulæ assumptions and requirements used in the design of reinforced brick masonry shall, as far as practicable, be the same as those set out in these by-laws for reinforced concrete.
- 2410. Mortar.—(1) Mortar shall be mixed in the proportions of 1 part cement to 3 parts of sand and 1/10th part slaked lime.
- (2) Lime shall be in the form of lime putty or sound hydrate, or may be added to the mixing water.
 - (3) Mortar shall be used within sixty minutes of mixing.
- 2411. Reinforcement.—Any reinforcement shall be of round, mild steel rods or high tensile wire.

- 2412. Construction.—(1) Any joint shall be completely filled with mortar and all reinforcing steel shall be entirely bedded in the mortar; and the clearance between the bar and the brick shall be at least one-half the diameter of the bar.
- (2) Reinforcement shall be braced and held in place firmly enough to prevent the breaking of the bond while the brickwork is being laid.
- (3) Any reinforced brick masonry shall be laid with full header courses, at least every fourth course in height, or there shall be at least one full header in every 60 square inches of wall surface, except that in brickwork laid up with all interior joints flushed, headers need not be used.
- (4) In lieu of headers metal ties may be used in the number of one tie for every two headers and those metal ties shall consist of not less than $\frac{1}{4}$ in. hot drawn mild steel wire, with hooks at both ends, or of $\frac{3}{8}$ in. corrugated steel bars without hooks, extending to within not less than $\frac{3}{4}$ in. of the wall faces, in number of one per stretcher, in every sixth course.
- 2413. Reinforced Brick Masonry Walls.—A reinforced, brick masonry wall shall conform with the following, that is to say—

(a) Thickness-

- (i) A reinforced brick masonry wall shall be designed to resist any lateral or other pressure to which it may be subjected, including eccentric loads;
- (ii) A reinforced, brick masonry wall shall be not less than $4\frac{1}{2}$ in. thick;
- (iii) a reinforced, brick masonry bearing wall shall have a minimum thickness of 1/25th of the unsupported height and buttresses, built-in columns, or piers, may be designed to carry all the vertical loads;
- (iv) a non-bearing panel wall of reinforced brick masonry shall have a thickness of not less than 9 in. and not less than 1/30th of the unsupported height; and
- (v) subject to any other requirement of this Part, a reinforced, brick masonry wall shall have a thickness at least equal to that specified elsewhere in these bylaws, for reinforced concrete bearing walls.
- (b) Working Stresses.—The working compressive stresses in a reinforced, brick masonry wall shall not exceed 75 lb. per sq. in. when the wall is 25 times the thickness in height, proportionately increasing to 150 lb. per sq. in. when the wall is 15 times the thickness in height.
- (c) Reinforcement.—A reinforced, brick masonry wall shall—
 - (i) be reinforced with at least one-quarter of 1 per cent. of steel in each of the horizontal and vertical directions:
 - (ii) if more than 9 in. thick, have the reinforcement for each direction placed in two layers or planes parallel to the wall faces, not less than 2 in. or more than one-third of the wall thickness, from the exterior wall face and not less than 1 in. or more than onethird of the wall thickness, from the interior wall face:
 - (iji) if the vertical steel is relied on to carry load, have that steel tied and arranged, as in columns; and
 - (iv) have the reinforcing bars spaced no further apart than 18 in. and no smaller than the equivalent of a $\frac{\pi}{8}$ in. round bar.

Division III.—Tests.

- 2414. Tests.—(1) Where tests carried out in any portion of a building indicate deficiency in the construction to such an extent as unduly to reduce the factor of safety, that portion of the work shall be subjected to a load test, in which the superimposed load shall be equal to one half of the dead load plus one and one-half times the live load and the load shall be left in position for a period of 24 hours, before removal.
- (2) The structure shall be considered to have passed the test if the maximum deflection at the end of the 24-hours period mentioned in sub-bylaw (1) of this by-law does not exceed the value of D as given by the following equation:

$$D = \frac{.001 L^2}{12t}$$

in which-

- L is the span, t is the total depth of the slab or beam, and D is the maximum deflection—all expressed in the same units.
- (3) If the deflection exceeds the value of D as given in the equation set out in sub-bylaw (2) of this by-law the construction shall be considered to have passed the test if, within 24 hours after the removal of the load, the slabs or beams show a recovery of at least 75 per cent. of the observed deflection.
- (4) Any construction which does not pass the test by this by-law prescribed shall be reconstructed and reinstated in accordance with the provisions of these by-laws.

PART 25.

TIMBER FRAME CONSTRUCTION.

- 2501. General.—A building of wood framed or unprotected metal construction, when approved by the council under the provisions of Section 399 of the Act shall comply with the provisions of this Part.
- 2502. Buildings to be Wholly in One Occupation.—Every building to which this Part applies shall be constructed or adapted for one occupation only, except in the case of duplex houses where the two dwelling units are separated by a party wall having a fire rating of not less than three hours and carried up to the underside of the roof covering.
- 2503. Support for Framework.—(1) The framework of any wall to which this Part applies shall rest upon—
 - (a) a sleeper wall of masonry or concrete not less than 4 in. in thickness; and where the height of that sleeper wall exceeds 3 ft. 6 in. the wall shall be stiffened with piers not less than 8 in. in. width and 4 in. thicker than, and bonded into, the sleeper wall.
 - (b) piers of masonry or concrete, measuring not less than 9 in. square;
 - (c) reinforced concrete piers, not less than 5 in. square, with integrally cast sole plates having a bearing area of not less than 72 square inches; or
 - (d) stumps of jarrah or other approved timber not less than 4 in. square sunk to a depth below the natural surface of the ground equal to one-fourth of their length but in no case less than 18 in., and resting upon and securely fastened to—
 - (i) a base of concrete not less than 72 square inches in

- (ii) a base of masonry constructed in cement mortar 9 in. square by 6 in. thick; or
- (iii) a sole plate of jarrah or other approved timber not less than 72 square inches in area and 2 in. in thickness
- (2) In addition to the requirements of paragraph (a) of subbylaw (1) of this by-law, piers shall be provided under any concentrated load.
- (3) Any stump projecting more than 4 ft. above the surface of the ground shall be adequately braced.
- 2504. Ant Stopping.—Every wood framed building of Type 5 Construction, including its stumps, sleeper walls, chimneys and piers, shall be adequately ant stopped with non-corrodible sheet metal projecting not less than one inch and turned down at an angle of 45° to the horizontal.
- 2505. Damp Course.—Where the framework of any wall is supported upon a sleeper wall, a damp course conforming to the requirements of Division VIII of Part 20 of these by-laws shall be provided.
- 2506. Vermin Plates.—Vermin plates shall be provided in any case where the floor is of timber construction.
- 2507. External Covering for Walls.—Every building of Type 4 or 5 Construction to which this Part applies, shall, unless otherwise provided in these by-laws, be enclosed externally with—
 - (a) weatherboard or other approved class of boarding, having not less than an average thickness of ½ in.;
 - (b) asbestos cement sheets of not less than 3/16 in. in thickness;
 - (c) stucco or roughcast, fulfilling the requirements of composition, or cement mortar, as prescribed in by-law 1412 (2),
 (3) and (4) of these by-laws; or
 - (d) other durable materials having a satisfactory resistance to the penetration of moisture and approved by any Advisory Committee appointed under the Act or any other Act enacted in substitution therefor.
- 2508. Stucco or Roughcast.—(1) Stucco or roughcast shall be applied in accordance with good commercial practice, in three coats, unless it is pneumatically placed, in which case two coats are sufficient.
- (2) The minimum thickness of stucco from the face of the base shall be $\frac{\pi}{4}$ in., at every point.
- (3) Stucco shall be applied to metal lathing or reinforcement weighing not less than 3 lb. per square yard, except where approved strengthening is provided behind the stucco, in which case the weight of sheathing may be 1.8 lb. per square yard.
- (4) Any metal lathing or reinforcement shall be galvanised or otherwise effectively protected against corrosion.
- (5) Before stucco is applied, the timber frame shall be covered with a 3-ply waterproof paper, having a central ply consisting of some bituminous compound or other approved waterproof substance.
- 2509. Internal Wall and Ceiling Lining.—The internal lining of any wall or ceiling shall be lath and plaster, finished to a hard surface, hardwood panelling, T. & G. timber lining, plaster sheets, open screening of non infiammable material, open screening of

infiammable material where this does not exceed 10 per cent. of the area of the wall or ceiling in which it is to be used, or asbestos and cement sheets or other approved material.

- 2510. Distance of Walls from Boundary.—A wall of a building of unprotected metal or wood framed construction shall not be constructed nearer than 4 ft. to the boundary of a site not in the same occupation as that of the adjoining site or, in the case of a building erected in a commercial or an industrial area, nearer than 7 ft. or a distance equal to the height of the wall, whichever is the greater.
- 2511. Re-erection of Removed Buildings.—Every building or erection removed or transported shall, when re-erected, comply with all the provisions of these by-laws, relating to new buildings of the appropriate class of occupancy and type of construction.
- 2512. Minimum Sizes and Spacing of Materials.—(1) In the construction of a wood frame or other building where timbers are used, the minimum sizes, dimensions and maximum spacings of the timbers shall, in the case of a dwelling or other similar building, be in conformity with the requirements of S.A.A. code, being Item 30 of the Appendix, or, alternatively, in the case of a domestic building in accordance with dimensions and spacings set out in the table to this by-law.
- (2) Other forms of unprotected metal and timber construction may be used, if proved structurally sound by supporting computations or by practical tests to the satisfaction of any Advisory Committee appointed under the Act or any other Act enacted in substitution thereof.

Table 2512.

Minimum Dimensions and Maximum Spacing of Timbers in Dwellings and Similar Buildings.

Stumps—4 in. by 4 in. at not more than 4 ft. centres.

Bearers—4 in. by 3 in. fixed on edge and spaced not more than 5 ft. centres apart.

Floor Joists—4 in. by 2 in. spaced not more than 18 in. centres; double joists are to be fixed in all cases where joists are parallel to the vermin plates; all floor joists are to be supported at least every 5 ft.

Wall Framing-

either (a);

Vermin Plates and Top Plates—4 in. by 2 in. housed three-eighths of an inch for studs.

Intermediate Studs-4 in. by 2 in. spaced up to 24 in. centres and housed three-eighths of an inch into plate.

Corner Studs-4 in. by 4 in. or two 4 in. by 2 in.

or (b);

Vermin Plates and Top Plates—3 in. by 2 in. housed three-eighths of an inch for studs.

Intermediate Studs—3 in. by 2 in. spaced up to 18 in. centres and housed three-eighths of an inch into plates.

Corner Studs-3 in. by 3 in. or two 3 in. by 2 in.

Ceiling Joists-3 in. by 2 in. spaced up to 18 in. centres.

Angle Stops—2 in. by $1\frac{1}{4}$ in.

Hangers—Not less than 8 in. in depth by $1\frac{1}{4}$ in. in thickness spaced up to 6 ft. on centres with hanging straps to joists of either No. 16 gauge galvanised hoop iron or $1\frac{1}{4}$ in. square hardwood securely spiked to hangers and joists.

Rafters—For the tile or slate or similar roofs 4 in. by 2 in. spaced not more than 24 in. centres.

For sheet metal roofs the spacing may be 4 in. by 2 in. increased to 36 in. or 3 in. by 2 in. spaced not more than 30 in. centres.

Roof Battens—For tile roofs, a bearing batten of 2 in. by 1 in. to each row of tiles and tiles shall be securely wired to such tie battens.

For sheet metal roofs battens 3 in. by $1\frac{1}{2}$ in, shall be used, spaced up to 36 in, centres.

Roof Purlins-4 in. by 3 in.

Roof Struts-3 in. by 3 in.

Collar Ties-3 in. by 2 in.

Valleys, Barge Boards and Fascias-7 in. by 14 in.

Ridges, Hips-7 in. by 1 in.

Flooring Boards—Shall not exceed 6 in. in width nor be less than 9/16th in. thick and shall be tongued and grooved well cramped up and securely nailed and cleaned off.

Weatherboards—Shall have a lap of not less than 3/16 in. for each inch of the board width.

Bracing—The framework of all external and internal walls shall be well braced with battens not less than 3 in. by $\frac{\pi}{3}$ in. or with metal braces approved by the Surveyor. All gable roofs shall be braced against lateral movement with timber not less than $1\frac{1}{2}$ in. in width.

Sashes and Doors—The minimum thickness for sashes shall not be less than $1\frac{3}{8}$ in. and for panelled doors not less than $1\frac{1}{4}$ in.

Unsupported Floors—The fioor joists for all unsupported fioors of residential buildings shall not be less than 8 in. by 2 in. where the span is less than 10 ft.; 9 in. by 2 in. then for spans up to 13 ft.; and 10 in. by 2 in. then for spans up to 16 ft. and to the approval of the Surveyor for greater spans than 16 ft.; such joists shall not be spaced at more than 18 in. on centres and shall be laterally supported by herring bone or other approved strutting or bridging.

2513. (1) A single storey dwelling house may be erected or constructed with load bearing walls of pre-cast plaster of paris slabs, constructed in accordance with the following provisions, that is to say:—

- (a) a wall shall be supported by an adequate footing or joist or similar structural member;
- (b) each slab shall be constructed of plaster of paris and shall be not less than $2\frac{1}{4}$ in. thick;
- (c) each slab shall be constructed on a casting table and shall be constructed to the full height of the wall;
- (d) each slab shall be re-inforced by pre-fabricated 6 in. x 6 in. high tensile steel square mesh of not less than No. 10 gauge;
- (e) each plaster slab shall be sarked on the outer face with a waterproof membrane;
- (f) a wall shall not exceed 9 ft. in height, from the floor to the ceiling;

- (g) a wall shall not exceed a length of-
 - (i) 22 ft., if it is an external wall tied to and supported by a brick or masonry outer leaf or if it is covered with asbestos cladding, secured to battens which are tied to the plaster wall as in this by-law provided; or
 - (ii) 16 ft., if it is an internal wall;
- (h) each wall shall be ventilated in accordance with the provisions of these by-laws; and
- (i) an opening using a plaster lintel shall not be of a greater width than 8 ft. and every lintel used in a pre-cast plaster wall shall be so designed and reinforced that it will carry the load imposed upon it.
- (2) Internal walls shall be constructed of slabs in accordance with sub-bylaw (1) of this by-law.
- (3) The external walls shall be constructed of slabs, each constructed in accordance with sub-bylaw (1) of this by-law under the following conditions, that is to say:-
 - (a) there shall be an outer leaf of brick, stone or concrete separated from the plaster slab by a cavity of 2 in. in width and tied to the plaster slab by galvanised steel wire ties of not less than No. 10 gauge and those ties shall be embedded in the slab at every 24 inches horizontally and at every 18 in. vertically, and be hooked around the reinforcing mesh: or
 - (b) there shall be, on the exterior of the slabs, timber battens of not less than 2 in. x $1\frac{1}{2}$ in. in size or 22 gauge iron channel of not less than 2 in. x 1 in. in size and in each case spaced at not more than 4 ft. 6 in. centres, if covered with super-six corrugated asbestos cement sheets, or spaced at not more than 2 ft. centres, if covered with other asbestos cement sheets or any other material approved by the Surveyor and the battens shall be wired to the slabs with not less than 10 gauge galvanised steel wire, hooked around the reinforcing mesh at every 24 in. horizontally and at every 18 in. vertically.
- (4) In the case of a duplex dwelling the party structure separating the two occupancies shall be constructed of a cavity wall, consisting of two plaster of paris slabs constructed as provided by sub-bylaw (1) of this by-law and separated by a cavity of not less than $4\frac{1}{2}$ in.
- (5) A dwelling having external walls constructed with an outer leaf of brick, stone or concrete, and with an inner leaf of plaster slabs, in accordance with this by-law, may be erected in brick areas, but where the outer walls are covered with asbestos cement sheets, they may be erected only in areas in which the erection of wood framed buildings is permitted.

PART 26.

REINFORCED CONCRETE AND MASONRY VENEER CONSTRUCTION.

2601. Limitation.—Private dwellings of Class I and IA Occupancy By-law 2601. may be constructed with external walls of reinforced concrete or masonry veneer, in accordance with the provisions of this Part.

Amended by G.G. 9/12/68, p. 3590.

- 2602. Limitation of Height.—Buildings of veneer construction shall not exceed one storey in height.
- 2603. Wall Construction.—The external walls of a building of veneer construction shall consist of an inner framework of timber construction, conforming with the requirements of by-law 2512 of these by-laws, and an outer veneer of masonry or reinforced concrete.

- 2604. Loading on Timber Framework.—The timber framework of the external walls, together with that of the internal walls, shall sustain and transmit to the base structure the live loads prescribed by Part 15 of these by-laws, together with the dead load of the building, exclusive of the masonry or concrete veneer.
- 2605. Supports of Timber Framework.—The timber framework of an external wall shall—
 - (a) rest upon-
 - (i) masonry piers 8 in x 4 in. in size, spaced at not more than 5 ft. centres and bonded to the outer veneer; or
 - (ii) masonry not less than 8 in. in thickness carried to the level of the underside of bearer plates;

and

(b) otherwise conform to the requirements of Part 25 of these by-laws.

By-law 2606. Amended by G.G. 6/2/69, p. 456.

- 2606. Construction of Outer Veneer of External Walls.—The outer veneer of an external wall shall consist of masonry or reinforced concrete, which shall be—
 - (a) constructed on footings capable of carrying a load of more than ½ ton to the square foot and otherwise conforming to the requirements of Part 19 of these by-laws;
 - (b) not less than 35 in. in thickness;
 - (c) in the case of masonry veneer, constructed with cement or composition mortar;
 - (d) bonded to the timber framework with approved galvanised wire or other approved non-corrodible wall ties, spaced not further apart than 24 in. horizontally and 18 in. vertically;
 - (e) so constructed as to leave a clear airspace between the veneer and the timber of not less than 1 in. and not more than 2 in.
- 2607. Requirements for Base Structures.—The base structure of an external wall shall be provided with—
 - (a) ventilation openings, as prescribed in by-law 2109 (1) (a) of these by-laws; and
 - (b) dampcourse below finor plates as prescribed in Division VIII of Part 20 of these by-laws.
- 2608. Fixings for Pipes in Veneer Walls.—Except where approved types of fixings are used, fiashing to a depth of $1\frac{3}{4}$ in. and bolts for the full thickness of the wall shall be built in, during the construction of a veneer wall, to provide adequate fixings for down-pipes, vents and sewer pipes.

By-law 2609. Amended by G.G. 6/2/69, p. 456.

- 2609. Maximum Dimensions of Veneer Walls.—(1) A veneer wall having a thickness of $4\frac{1}{2}$ in. or less shall not be constructed—
 - (a) to a greater height than 14 ft.; or
 - (b) to a greater length than 24 ft., between cross walls.
- (2) A masonry veneer wall shall be not less than $3\frac{5}{8}$ in. in thickness and shall be built in accordance with the S.A.A. codes being Items 12A and 25A of the Appendix.
- 2610. Distance of Veneer Walls from Boundary.—A wall having a timber framework and outer veneer of masonry or concrete, in accordance with the provisions of this Part, shall not be constructed within 3 ft. of the boundary of any allotment of land not in the same occupation.
- 2611. Internal Linings.—Internal linings of walls and ceilings shall conform to the requirements therefor, set out in Part 25 of these by-laws.

PART 27.

AWNINGS AND SUNBLINDS.

PART 28.

SPECIAL OCCUPANCY REQUIREMENTS AND OUTBUILDINGS. Division I.—Special Occupancy Requirements.

General Provisions-Residential Buildings of Classes I, IA, II and Heading. IV Occupancy.

Amended by G.G. 9/12/68, p. 3590.

2801. Kitchens.—Every kitchen shall comply with the requirements of by-laws 1102 (1) and 1102 (2) of these by-laws and have a minimum width of 7 ft., but notwithstanding the provisions of this by-law, a kitchen may be replaced by a kitchen annexe in a dwelling of Class I, IA or II Occupancy or a duplex house, if one wall is an external wall and the annexe has a floor area of not less than 50 square feet and is separated from a living room by an opening having a width of not less than 5 ft. and a height of not less than 7 ft.

Amended by G.G. 9/12/68,

- 2802. Bathrooms.—(1) Every bathroom shall comply with the provisions of by-law 1111 of these by-laws.
- (2) The floor of every bathroom shall be constructed of concrete not less than 3 in. thick, complying with the provisions of by-law 2111 of these by-laws.
- Water Closets .- Every water closet shall comply with the requirements of by-laws 1111 and 2836 of these by-laws.
- Laundries.—Every laundry or wash-house shall be enclosed by walls to provide protection against storm and rainwater and comply with the provisions of by-law 1112 of these by-laws.

Class I and IA-Private Dwellings.

Heading.

- 2805. Minimum Number of Rooms and Size.—Every dwelling G.G. 9/12/68, hereafter erected, altered or extended shall conform to the following p. 3590. requirements, that is to say-
 - (a) the minimum accommodation shall comprise four habitable rooms complying with the requirements of by-law 1102 of these by-laws, in addition to any bathroom, laundry or water closet required to be provided by any by-laws made under the Health Act, 1911; but a Council, by special resolution, may approve of lesser accommodation; and
 - (b) where an existing dwelling is converted into a duplex house the floor area of each dwelling unit of that duplex house shall not be less than 600 sq. ft.
- 2806. Walls Dividing Duplex Houses .- The dividing wall separating the two dwellings of a duplex house shall comply with the requirements of by-law 905 of these by-laws; and, if constructed of brick, shall have a thickness of not less than 9 in. and shall be carried to the underside of the roof.

2806A. Floor Separating Duplex Houses.—Where one dwelling of By-law 2806A. a duplex house is located above the other, the floor of the top dwelling shall be of concrete of not less than 4 in. in thickness.

G.G. 26/2/68, p. 564.

Class II—Residential Flat Buildings.

2807. Minimum Accommodation.—Every residential flat hereafter erected, constructed, adapted or altered shall comprise not less than three habitable rooms or two habitable rooms, together with a kitchen annexe, complying with the requirements of by-law 1102 of these by-laws, in addition to any bathroom, laundry or water closet required to be provided by any by-laws made under the Health Act. 1911.

- 2808. Single Unit Flats.—Notwithstanding the provisions of by-law 2807 of these by-laws, a Council may (by zoning) prescribe areas wherein single unit flats may be erected, comprising a bed-sitting-room of not less than 180 square feet, a kitchen of not less than 50 square feet, together with any bathroom, laundry or water closet required to be provided by any by-law made under the Health Act, 1911; but the kitchen of such a flat may be of a minimum width of 6 ft., if it is so arranged that all flttings can be arranged on one wall, but in other cases the minimum width shall be 7 ft.
- 2809. Floors.—The floors of a residential flat building shall be so constructed as to minimise the passage of impact and air-borne noises; and any reinforced concrete floors shall not be less than 4 in. in thickness.

By-law 2809A. Added by G.G. 6/2/69, p. 456. 2809A. Plumbing Fittings.—In any part of a unit or flat in buildings of Class II Occupancy, all plumbing fittings such as drains, vents and traps shall be separated from the unit or flat immediately above or below, by concrete 4 in. in thickness.

By-law 2810. Substituted by *G.G.* 18/1/67, p. 80. 2810. Walls Separating Flats.—A wall dividing separate flats or separating flats from a common hall shall comply with the requirements by by-laws 905 and 2049 of these by-laws.

By-law 2811. Amended by G.G. 7/5/68, p. 1309.

- 2811. Stairs.—(1) A stairway other than an alternative escape stair, shall not be less than 3 ft. 4 in. in width and a stairway serving more than one flat and a common hall or passageway shall not be less than 4 ft. in width, unless the flats and the common hall or passageway are served by an elevator and by an alternative escape stair of not less than 3 ft. 4 in. in width, in which case the stairway may be of a width of not less than 3 ft. 4 in.
- (2) An escape or back service stairway shall be not less than 2 ft. 8 in. wide.
- (3) Any external access stairway to a flat shall be constructed in brick or reinforced concrete and shall have treads of not less than 10 in. and risers of not more than 7 in. and every flat not situated on a ground floor shall have an escape stair or unobstructed access, at all times, to a stairway providing an alternate means of escape.
- 2812. Balconies and External Corridors.—In buildings of Class II Occupancy all balconies and external corridors shall be provided with a dado or balustrade of a height not less than 3ft. 6 in.

Class III Occupancy-Residential Buildings.

- 2813. Lodging and Boarding Houses, Residential Clubs, etc.—Any lodging house, boarding house, residential club, or like establishment offering or letting accommodation for reward shall be provided with bathrooms, washbasins, water closets and a laundry, in accordance with the provisions of any by-laws made under the Health Act, 1911.
- 2814. Residential Hotels.—The residential portions of any hotel licensed under the provisions of the Licensing Act, 1911, shall be provided with bathrooms, washbasins, water closet and a laundry in conformity with the requirement of the Licensing Court and any by-laws made under the Health Act, 1911.
- 2815. Kitchens and Dining-rooms.—Every building of Class III occupancy hereafter erected, constructed, adapted or altered shall be provided with a kitchen, dining-room and sitting-room of sufficient

size to serve the persons accommodated therein in accordance with the requirements of any by-laws made under the Health Act, 1911, and, in the case of a licensed hotel, with the requirements of the Licensing Court.

2816. Balconies and External Corridors.—In buildings of Class III Occupancy all balconies and external corridors shall be provided with a dado or balustrade of a height not less than 3 ft. 6 in.

Class IV Occupancy—Dwellings Attached to Buildings of Other Classes.

2817. Minimum Accommodation.—Every building of Class IV Occupancy hereafter erected, constructed, adapted or altered shall comprise not less than three habitable rooms complying with the requirements of by-law 1102 of these by-laws, in addition to any bathroom, laundry or water closet required to be provided by any by-laws made under the Health Act, 1911.

Class VI Occupancy-Shops.

- 2818. Shop Fronts.—(1) No part of any shop front shall be fixed—
 - (a) nearer than 3 in. to the centre line of a reinforced concrete party wall;
 - (b) nearer than 4 in. to the centre of a masonry party wall; or
 - (c) nearer than 4 in. to a wall of adjoining premises, when those premises have a separate wall.
- (2) A shop front, within a distance of 20 ft. of an opening in an external wall of another building, shall be constructed in conformity with the provisions of by-law 707 of these by-laws, but the shutters mentioned in that by-law may be in the form of window backs, not more than 2 ft. from the building line.
- (3) The upper section of a shop front may, if that portion is constructed not less than 9 ft. above the pavement, project—
 - (a) not more than 18 in., if the street which the shop front faces is 33 ft. or more in width; or
 - (b) not more than 12 in. if the street which the shop front faces is less than 33 ft. in width.
- (4) a moulding shall not project more than $\frac{1}{2}$ in, beyond the street alignment in any portion of a shop front, at a lesser height than 9 ft. above the pavement.
 - (5) Timber may be used in the construction of shop fronts, but-
 - (a) any timber so used shall be hardwood of first quality;
 - (b) brick, stone, masonry, concrete or other impervious material, and not timber, shall be used in any construction within 18 in. above footpath level; and
 - (c) the floor having the shop front shall be separated from other floors, either by a horizontal floor projection of 2 ft. beyond the wall alignment, or by a vertical wall, not less than 3 ft. in height having a fire resistance rating of not less than two hours.
- 2819. Show Cases and Mirrors.—Mirrors and show cases shall be affixed flat against the wall, pier, or pilaster, in such a way that no portion projects beyond the street alignment.
- 2820. Stall-boards.—Any stall-boards under a shop front shall be constructed of brickwork, stonework, concrete or other materials having a fire resistance rating of not less than one hour, and be provided with sub-floor ventilation.

- 2821. Shop Fronts Abutting on Exits.—Where a shop front, abutting on an exit from a stairway required to be fire-isolated, is returned along a passage or a lobby to a depth greater than the width of that passage or lobby, the shop front shall be protected by a sprinkler system, an approved self-coiling rolling corrugated steel shutter running in metal grooves and fitted with proper appliances on the outside thereof, suitable for raising and lowering the shutter, or by material having a fire-resistance rating of one hour.
- 2822. Floors and Walls in Shops Used for the Sale of Perishable Foodstuffs, Eating Houses, etc.—The floor and walls of any shop used for the sale of perishable foodstuffs, eating house, restaurant, or like premises hereafter erected, constructed or adapted shall comply with the requirements of any by-laws made under the Health Act, 1911.
- 2823. Openings in Shops Close to Street.—An opening in any wall, shop front, or window for the purpose of sale at retail of any goods or articles shall not be made within 4 ft. 6 in. of any street or public way.
- 2824. Kiosks.—(1) A kiosk shall not be placed within 4 ft. 6 in. of a street or public way.
- (2) A kiosk may, subject to approval of the Council, be placed in an arcade, and every kiosk so placed shall have—
 - (a) minimum height of 8 ft., measured from the floor to the ceiling;
 - (b) a minimum internal dimension of 3 ft. 6 in., and a minimum floor area of 16 sq., ft.;
 - (c) adequate ventilation communicating directly with the external air; and
 - (d) a minimum floor area of 20 sq. ft. per person, when occupied by more than one person.
- (3) For the purpose of this by-law, a kiosk means a stall or enclosed apartment for the sale or distribution of goods, which the public does not enter.
- 2825. Class VIII Occupancy—Factories.—General.—Any factory shall comply with the requirements of the Chief Inspector of Factories.
- 2826. Class IX Occupancy, Public Buildings.—Every public building within the meaning of Part VI of the Health Act, 1911, shall be constructed in conformity with the requirements of the regulations made under that Act.

By-law 2827. Amended by G.G. 19/3/68, p. 763.

- 2827. Lining and Ceiling of all Classes of Buildings.—(1) Ceilings of open screening of non-inflammable material, or of open screening of inflammable material that does not exceed ten per centum of the area of the ceiling in which it is to be used, may be used in buildings of any class.
- (2) All habitable rooms shall be lined and be provided with a ceiling.
- 2828. Swimming Pools.—(1) Every swimming pool shall, if of concrete, be constructed in accordance with the requirements of the S.A.A. specifications being item 18 of the Appendix; and, if not of concrete, shall be so constructed as to withstand the loading and stresses to which it will ordinarily be subject.
 - (2) A swimming pool shall-
 - (a) not be sited so that any part of it is nearer to the site boundary than a distance equal to the depth of the pool, except where the pool is constructed in front of the build-

- ing line and at a distance at least equal to the depth of the pool from the building line, when the pool may be sited adjacent to the site boundary;
- (b) be waterproof, having the walls stable, irrespective of the quantity of water thereby contained; and
- (c) be so arranged that the disposal of wastes and the drainage of the pool comply with the relevant Health Act by-laws.
- (3) Any person seeking approval to construct a swimming pool shall submit such drawings and specifications as are prescribed by Part 1 of these by-laws and with those drawings produce-
 - (a) calculations in support of the design; or
 - (b) a certificate of an engineer that the pool will satisfy all requirements as to stability and structural strength.

DIVISION II-OUTBUILDINGS.

Heading. Amended by G.G. 9/12/68, p. 3590.

- Subdivision I—Outbuildings Appurtenant to Private Dwellings of Class I and IA, Lodging and Boarding Houses of Class III and Buildings of Class IV.
- Outbuildings (Distance from Dwellings).—An outbuilding appurtenant to a dwelling and detached therefrom shall be at least 6 ft. from that dwelling.
- 2830. Construction. (1) The Council may by by-law declare By-law 2830. special areas where any outbuilding shall be constructed of brick. Amended by
 - Amended by G.G. 26/2/68,
- (2) Except in the case of a garden shed not exceeding 50 sq. ft., in G.G. 9/12/68, ea, and of a kennel, aviary or fowl house, an outbuilding shall p. 3590. area, and of a kennel, aviary or fowl house, an outbuilding shall not be less than 7 ft. in height from the floor to the ceiling, and where there is no ceiling, from the floor to the underside of the rafters at the lowest point; and, in the case of a wash-house, the average height shall be not less than 7 ft. 6 in.
- (3) In a brick area, any outbuilding exceeding four squares in area shall be built of masonry.
- (4) Any brick outbuilding shall comply with the provisions of bylaws 2025 and 2028 of these by-laws.
- (5) Except at the rear of a dwelling to which it is appurtenant, an outbuilding of Type 4 or 5 Construction shall not be erected within 4 ft. of the boundary of a site and the provisions of sub-bylaw (2) of by-law 1201 of these by-laws apply to the external walls and eaves of outhouses as though they were the external walls and eaves of the building to which they are appurtenant.
- (6) A wall of an outbuilding which is erected within 3 ft. of a boundary shall be constructed of brick, stone, or concrete, shall have a fire-rating as prescribed by these by-laws, and be carried up, as a parapet, 15 in. in height above the roof, flat or gutter of the outbuilding; but a boundary wall may be of material other than brick, stone or concrete if it abuts on a right-of-way or lane over which the owner of the outbuilding has rights.
- (a) With the exception of such outbuildings as are mentioned in by-laws 2837 and 2838 of these by-laws, a person shall not with-out the special approval of the Council, erect more than two outbuildings, or an outbuilding exceeding; or outbuildings exceeding in the aggregate, 500 sq. ft., appurtenant to a building of Class I or IA Occupancy.
 - (b) The provisions of this sub-bylaw do not apply to-
 - (i) an area zoned for rural activities; or
 - (ii) an unzoned area, used for rural activities.
- (8) The walls of an outbuilding are deemed to fall under the notation "B," in Table 604A of these by-laws.

By-law 2831. Amended by G.G. 26/2/68, p. 564.

- 2831. Stables.—A stable may be built if—
 - (a) the external walls do not exceed 10 ft. in height from the level of the ground to the top plate of the wall or the underside of the eaves:
 - (b) the floor is laid with approved impervious material and is not less than 3 in. above ground level;
 - (c) the building, of whatever material constructed-
 - (i) is distant not less than 80 ft. from the property alignment of the street or road;
 - (ii) is distant not less than 30 ft. from any other street in the case of a corner allotment;
 - (iii) is distant not less than 3 ft. from the boundary of the site other than a street boundary, unless the external wall adjoining that boundary is carried up, as a parapet, at least 15 in. in height, above the roof, flat or gutter of the building; and
 - (iv) is distant not less than 50 ft. or any greater distance required by any by-laws made under the Health Act, 1911, from any other building used as a dwellinghouse, whether on the same allotment of land or on any adjoining allotment;

and

- (d) the provisions of any health by-laws of the municipality relating to stables are complied with.
- (2) [Deleted by G.G. 26-2-68, p. 564.]

By-law 2832. Amended by G.G. 6/2/69, p. 456.

- 2832. Private Workshops, Sheds, etc.—(1) Outbuildings for use as private workshops which are not required to be registered under the Factories and Shops Act, 1963, sheds and similar structures may be built where the Council is first satisfied as to the soundness of the method of construction proposed and as to the material to be used for wall cladding and roofling; but where those structures are—
 - (a) attached to the main building, they shall be constructed of similar materials to the main buildings and conform to the requirements as to distance from the boundaries prescribed by these by-laws for the main building; or
 - (b) detached from the main building they shall be distant not less than—
 - (i) 6 ft, from any dwelling on the same allotment;
 - (ii) 50 ft. from the boundary of the street or road to which the land upon which the structure is to be constructed has it main frontage; and
 - (iii) 20 ft. from any other street, or road to which that land has a frontage, unless especially approved by the Council.
- (2) The floor area of an outbuilding used as a private workshop shall not exceed $2\frac{1}{2}$ squares, except, in an area zoned for rural activities, or, in an unzoned area, used for rural activities.
- 2833. Wash-houses.—A detached wash-house not exceeding 1½ squares in superficial area may be built as appurtenant to any dwelling, and, if distant 6 ft. or more from the main building, shall comply with all the provisions, other than those of paragraph (b) (1), of sub-bylaw (1) of by-law 2832 of these by-laws; but, if built within a distance of 6 ft. from the main building or attached thereto, then the washhouse shall comply with such conditions as to distance from boundaries, as apply to the main building.

- 2834. Garages.—Any private motor garage shall be built so that
 - (a) no portion of the garage projects beyond the street alignment to which the site has its principal frontage, or is nearer to that alignment than-
 - (i) the building line, or the minimum distance, pre-scribed by by-law 202 of these by-laws, or the front of the house of which the garage forms an integral part, whichever distance is the lesser;
 - (ii) the building line prescribed by by-law 202 of these by-laws or the front of the dwelling, whichever distance is the lesser, where the garage is detached and of brick construction; or
 - (iii) the rear of the dwelling, where the garage is of Type 4 or 5 Construction; but in optional areas the Council may approve of the erection of the garage within the limits prescribed by sub-paragraph (ii) of this paragraph,

except where the configuration of the ground renders it impossible or impractical; in which case the Council may permit the erection at a lesser distance from the street alignment

- (b) if detached, no portion of the garage is within 20 ft. of any street or road to which the site has a frontage, except with the approval of the Council.
- (c) the walls are not more than 10 ft. in height, if the super-ficial area of the garage does not exceed 4 squares;
- (d) the walls are built of brick or concrete and comply with any of these by-laws applying to buildings of those materials, where the garage exceeds 15 ft. in height to the highest point of the roof or has a superficial area exceeding 4 squares, unless the garage is appurtenant to a wood framed dwelling of Type 5 construction;
- (e) it complies with such provisions of these by-laws, as to distance from boundaries or other buildings, as apply to the main building, where the garage is built at a distance less than 6 ft. from or is atached to, or forms part of, that building;
- (f) the floors are constructed of approved incombustible material:
- (g) it complies with the provisions of by-law 909 of these bylaws, where attached to, or forming part of, any dwelling, shop or other building; and
- (h) the doors do not open over or upon or obstruct any street, footway or right of way.

Car Ports.—(1) A car port comprising an open-sided garage By-law 2835. without doors, may be located in conformity with the requirements for garages, as set out in by-law 2834 of these by-laws, and, in the case of a building of Class I or IA occupancy, the Council may permit the erection of a car port in a position other than that prescribed for garages.

Amended by G_*G_* , 18/1/67, p. 80; G.G. 9/12/68, p. 3590; G.G. 6/2/69, p. 456.

- (2) A car port may, in any event, be so located that its supports are on a boundary line, if-
 - (a) the supports are steel columns of which no more than four are on the boundary line;
 - (b) no part of the roof (other than the beams, where these are of steel) is nearer to the boundary line than 2 ft. 6 in.;
 - (c) where the boundary line is a side boundary line, any dividing fence forming a sidewall of the car port is not higher than

(3) Subject to sub-bylaw (2) of this by-law, a car port may be a pergola type of flat-roofed construction supported by posts or columns, but without walls or doors, if complying with the following requirements:—

Timber (Jarrah-Dressed)-

Spans up to 8 ft.—4 in. x 4 in.

Spans over 8 ft.-5 in. x 5 in.

Structural steel.

Brickwork or masonry—9 in. x 9 in.

Concrete—6 in. x 6 in. reinforced.

By-law 2836. Amended by G.G. 9/12/68, p. 3590.

- 2836. Water Closets and Urinals.—(1) A water closet or urinal not forming part of a main building may be built in the yard or area appurtenant to each building if—
 - (a) the water closet or urinal is distant not less than fifty (50) feet from the building line of the street or road, to which the site upon which it is intended to erect it has its main frontage, and 20 ft. from the boundary of any other street, or road to which the site has a frontage and, if built within 3 ft. of the boundary of any adjoining allotment of land, is separated therefrom by a wall of brick, or concrete, not less than 4 in, in thickness, carried up to a height of 12 in, above the level of the roof as a parapet wall;
 - (b) the water closet or urinal is properly screened from public view:
 - (c) the water closet or urinal is constructed with walls of brick, or concrete not less than 4 in. in thickness and floored and roofed to the requirements of the Surveyor.
 - (2) Nothing in this by-law prevents-
 - (a) the erection of a water closet attached to, or within, a dwelling house or other building, subject to any conditions governing that building in these by-laws; or
 - (b) the construction in the case of a building of Class I or IA Occupancy and Type 5 Construction, of a water closet or urinal of a wood frame construction, if the water closet or urinal has a smoothly finished, impervious concrete floor and is lined with an impervious material.
- 2837. Conservatories, Shade Houses, Pigeon Lofts and Aviaries.—A conservatory, shade house, pigeon loft or aviary may be constructed, subject to the Council's approval of the location, design and materials of construction, and subject to compliance with any bylaws under the Health Act, 1911.
- 2838. Fowlhouses, Kennels, etc.—A fowlhouse, kennel, or like structure may be constructed, if it—
 - (a) has a height not exceeding 8 ft. and a total superficial area not exceeding 100 square feet;
 - (b) is not less than 60 ft. distant from the boundary of any street, or road to which the building has a frontage, except in cases where any health by-laws permit a lesser distance; and
 - (c) complies with the requirements of any by-laws made under the Health Act; 1911.

Subdivision II.—Outbuildings Appurtenant to Buildings of Other Classes.

2839. General.—Except as provided by by-laws 2840 and 2841 of these by-laws, any outbuildings shall comply with requirements set out in Subdivision I of Division 2 of this Part.

- 2840. Outbuildings to be of Brick.—Any outbuilding shall be constructed of brick; but the Council may, by Special License approve of garages and sheds of wood frame construction, appurtenant to buildings in areas where the erection of buildings of Types 4 and 5 Construction is permitted by the Council.
- 2841. Location from Boundaries.—An outbuilding shall not be built nearer to the street alignment than the alignment of the front of the building to which it is appurtenant or closer than 20 ft. to any other street, to which the site has a frontage, but the Council may, if the circumstances so warrant, grant special approval for outbuildings closer to the street frontages.

Subdivision III.—Construction of Buildings for Storage of Inflammable Liquids, Dangerous Goods, etc.

- 2842. Inflammable Liquids.—For the purposes of these by-laws inflammable liquids are subdivided into classes as follows, namely:—
 - Class A: Any liquid which will flash or emit an inflammable vapour at or below a temperature of 73 degrees Fahrenheit, Abel Close Test.
 - Class B: Any liquid which will not either flash or emit an inflammable vapour at a temperature less than 73 degrees Fahrenheit, Abel Close Test.
- 2843. Buildings for the Storage of Inflammable Liquids.—(1) Any room or building designed for the purpose of and capable of storing, or in which there is stored, inflammable liquids in quantities exceeding, in the case of Class A, 50 gallons, or, in the case of Class B, 250 gallons shall—
 - (a) be ventilated, to the satisfaction of the Surveyor;
 - (b) be constructed with walls having a fire-resistance rating of four hours and floors and ceilings having a fire-resistance rating of three hours; and
 - (c) have any door which-
 - (i) is an internal door; or
 - (ii) is an external door, which is within 20 feet of another opening, other than an opening in the same wall as, and parallel to, that external door,
 - of a fire-resistance rating of two hours, complying with by-law 609 of these by-laws.
- (2) Any room or building designed for the purpose of and capable of storing, or in which there is stored, inflammable liquids of Class A, in quantities not exceeding 250 gallons, shall, where practicable, be constructed so as to have a door opening directly into the outer air; and, where not practicable to have a door so opening, shall be constructed so that its floor level is sunk below that of any adjoining floor to such depth, being not less than 12 inches, as may be required by the Surveyor.
- (3) Any room or building designed for the purpose of and capable of storing, or in which there is stored, inflammable liquids of Class A or B in quantities exceeding 250 gallons shall be so constructed that—
 - (a) where the liquids are in bulk or in containers exceeding 50 gallons capacity, the cubic capacity of that room or building, below the lowest opening in any wall, exceeds, by at least one-eighth, the maximum cubic capacity of those liquids capable of being there stored; or
 - (b) where the liquids are in containers of less than 50 gallons capacity, the cubic capacity of that room or building, below the lowest opening in any wall, is not less than half the maximum cubic capacity of those liquids capable of being there stored.

- (4) Notwithstanding the provisions of sub-bylaw (3) of this by-law, where the whole of a ground floor of any building is to be used for the storage therein mentioned, the minimum cubic capacity prescribed by that sub-bylaw may be provided by means of an external well formed by a wall or walls of brick, stone or concrete, completely surrounding the ground floor, having no openings and having a height not less than 12 inches above the level to which the liquids, if stored to maximum capacity, would rise if permitted to run free.
- (5) In any area, or on any site, approved by the Council, a building of Type 4, unprotected metal construction, may be erected or used for the storage of inflammable liquids, if surrounded by a wall or walls, as prescribed by sub-bylaw (4) of this by-law or by an earthen dam, of an approved construction, having a like capacity as is prescribed for a surrounding wall and having a height not less than 2 feet above the level to which liquids, if stored to the maximum capacity of that building, would rise if permitted to run free.
- 2844. Buildings for the Storage of Dangerous Materials.—Any room or building designed for the purpose of storing, or in which there is stored, any quantity of dangerous material, not being an inflammable liquid, exceeding 5 cwt., shall be upon a site approved by the Council and shall—
 - (a) be of a construction fire-protected by walls having a fire-resistance rating of four hours and floors and ceilings having a fire-resistance rating of three hours, except in such area and on such site as the Council may approve for a room or building for that purpose to be of unprotected metal construction:
 - (b) not be used or continue to be used for that purpose, after the commencement of these by-laws, unless the building shall first have been approved by the Surveyor for that purpose.
- 2845. Nitro-cellulose Products.—(1) In this subdivision, unless inconsistent with the context or subject matter—
 - "film" means inflammable motion picture, photographic or x-ray film having nitro-cellulose as a main constituent;
 - "nitro-cellulose product" means celluloid or any other inflammable solid substance having nitro-cellulose as a main constituent and includes film:
 - "fireproof room" means a room, other than a workroom, used for the storage of any nitro-cellulose product;
 - "workroom" means any room in which any nitro-cellulose product is manufactured, examined or repaired.
- (2) For the purposes of this Subdivision, one thousand lineal feet of standard motion picture film is deemed to weigh 5 lb.
- 2846. Construction of Fireproof Rooms.—A fireproof room shall be constructed so that—
 - (a) its cubic capacity does not exceed 750 cu. ft.;
 - (b) its walls have a fire-resistance rating of four hours;
 - (c) its floor and roof have a fire-resistance rating of three hours;
 - (d) every doorway is provided with two doors, one on each face of the wall, each having a fire-resistance rating of two hours, and complying with the provisions of Part 6 of these by-laws;

- (e) it is ventilated to the outside air, by an opening or openings having—
 - (i) a minimum sectional area or, where there is more than one, an aggregate minimum sectional area of 15 sq. in., for every 100 lb. of film capable of being stored in the room;
 - (ii) a metal frame, a glazed sash, capable of opening automatically, in the event of fire in the room and a light wire screen and guard, all of which are made and fitted in accordance with the Fire Underwriters' Association specification, being Item 48 of the Appendix;
 - (iii) an aspect on to a street, lane or other open space, not being an enclosed light area;
 - (iv) a situation which is not within 25 ft. of any fire escape or stairway and is not such that any flame or gas issuing from the opening will or will be likely to endanger any other building or adjoining premises; and
 - (v) provision for the prevention of anything stored in the room being placed against it or them;
- (f) any flue used for its ventilation is of not less than 5 in. reinforced concrete;
- (g) any rack, used for the storage of nitro-cellulose products, is of metal or other non-combustible material and does not obstruct any opening for ventilation;
- (h) it is not artificially lighted other than by a permanent system of incandescent electric lighting, having every lamp enclosed in an additional casing of glass or similar material and a pilot light situate immediately outside the room, indicating whether or not any lamp in the room is alight;
- (i) a system of automatic sprinklers is installed, in accordance with the Fire Underwriters' Association specification, being Item 23 of the Appendix;
- (j) it is so situated that any fire occurring in the room will not or will not be likely to endanger any workroom, ventilating shaft, stairway, passage or exit, in any building of which it forms a part; and
- (k) any door opening from the room, directly into a room where any person is or is likely to be employed, is screened to the satisfaction of the Surveyor.
- 2847. Construction of Workrooms.—(1) Every workroom shall be constructed of fire-resisting material.
- (2) Any fittings of a workroom shall be of fire-resisting material and any door shall have a fire-resisting rating of one hour and shall be self-closing.
- (3) There shall be in every workroom a system of automatic sprinklers installed in accordance with the specification of the Fire Underwriters' Association, being Item 23 of the Appendix.
- (4) There shall be in every workroom a chemical fire extinguisher for every 20 squares of floor area, or part of that area.
- (5) A workroom shall not be artificially lighted other than by a permanent system of incandescent electric lighting installed and wired in accordance with the S.A.A. code, being Item 26 of the Appendix, and the regulations of the supply authority.
- (6) Any electric resistance, including the heating element of an electric heater or radiator, in a workroom shall—
 - (a) be so guarded or enclosed as to prevent ignition or decomposition of any nitro-cellulose product;
 - (b) have the top of any guard or enclosure sloped at an angle of not less than 45 degrees to the horizontal; and

- (c) be so constructed that the external part of any guard or enclosure thereon at no time exceeds a temperature of 212 degrees Fahrenheit.
- (7) Every workroom and every building containing a workroom shall be provided with adequate means of escape in case of fire; and that means of escape shall not be deemed adequate unless—
 - (a) at least two separate safe exits are provided from every workroom and two safe means of escape from the building are available to every person employed or likely to be employed, in that workroom or building;
 - (b) every door in an exit or means of escape is so arranged as readily to open outwards; and
 - (c) the word "Exit" is conspicuously written above every escape door in a workroom and in the case of a dark room that word is provided with adequate illumination.
- (8) Any hatchway, lift well, or similar opening out of a workroom shall be so fitted, constructed and arranged as to prevent the escape through that opening of fire or products of combustion of any nitrocellulose product in the workroom.
- 2848. Approval of Drawings of Workrooms, Etc.—Notwithstanding, and in addition to compliance with, the foregoing provisions of this Subdivision of this Part, a person shall not use any building or any part of a building, whether constructed before or after the passing of these by-laws, for the manufacture, examination or repair of any nitro-cellulose product; and a person shall not construct or cause to be constructed any building or part thereof intended to be so used or materially alter or add to any building so used or intended to be so used or use any building as so altered or added to; unless and until drawings of the premises to be so used or of the alterations or additions, as the case may be, together with full particulars of the arrangements for that use and for the compliance with the provisions of this subdivision of this Part, have been submitted to and approved in writing by the Surveyor.

PART 29.

SANITATION.

2901. Sanitation—Buildings of Classes IV, V, VI, VII, and VIII Occupancy.—A building of Class IV, V, VI, VII or VIII Occupancy shall have water closets, urinals, and wash basins, provided in conformity with the requirements of any by-laws made under the Health Act, 1911.

By-law 2902. Added by G.G. 6/2/69, p. 456. 2902. Pedestal Pans in Buildings of Class II Occupancy.—In buildings of Class II Occupancy all pedestal pans shall be erected directly against, and discharge into, a masonry duct.

PART 30.

SERVICES AND EQUIPMENT.

- 3001. Gas Installations.—Where any gas appliance is installed in any building, that installation shall be in accordance with the rules and regulations of the State Electricity Commission and Gas Department; and gas heaters and gas cooking stoves shall be installed in accordance with the provisions of by-laws 2311 and 2312 of these by-laws.
- 3002. Electrical Installations.—Any electric apparatus or wiring for lighting, heating or power supply or other application of electricity shall be in accordance with the regulations of the State Electricity Commission and the S.A.A. wiring rules, being Item 26 of the Appendix.

3003. Lifts and Lift Shafts.—(1) A lift shall be provided for the By-law 3003. use of the occupants of every building exceeding 3 storeys in height but in the case of a building of Class II Occupancy—

Amended by G.G. 6/2/69, p. 456.

- (a) a basement that does not comprise habitable rooms; and
- (b) the ground storey, where a level access is provided from the street level to the first storey of the building,

shall not be counted as a storey for the purpose of this sub-bylaw.

- (2) Every lift installation shall conform to the requirements of the S.A.A. Lift Code, being Item 19 of the Appendix, and the requirements of the Chief Inspector of Machinery.
- (3) Except as provided by sub-bylaw (4) of this by-law the shaft of every lift shall be constructed and enclosed throughout its height with walls having a fire-resistance rating of two hours and the shaft shall be enclosed, at the bottom, in cases where it is not carried down to the foundations of the building, and at the top, in cases where it is not carried up to the roof, with material having a similar fireresistance rating.
- (4) Notwithstanding the provisions of by-law 706 of these by-laws, the shaft of any passenger lift constructed within the well hole of a fire-resisting stair enclosure may be enclosed with open metal grilles or guards and open metal doors.
- (5) A goods lift shall not be constructed in, or communicate directly with, a fire-isolated stairway.
- (6) Any door to a lift shaft shall comply with the provisions of by-law 706 of these by-laws.
- (7) Glazed openings may be inserted in the walls of a lift well, subject to compliance with the requirements of by-law 702 of these
- 3004. Escalator Installations.—One or more escalators for the transport of passengers may be installed in any building, if every escalator so installed is designed, constructed, installed and operated in conformity with the relevant provisions of the S.A.A. Lift Code, being Item 19 of the Appendix.
- 3005. Fire Services in Buildings.—(1) Fire services as prescribed by by-law 3006 of these by-laws shall be provided in-
 - (a) every residential flat building of Class II Occupancy exceeding three storeys in height of Type 1 or 2 Construction or exceeding two storeys of Type 3 Construction;
 - (b) every building of Class III Occupancy exceeding one storey in height in which more than 25 persons usually reside;
 - (c) every building of Class V, VI or VII Occupancy of two or more storeys in height; and
 - (d) every building of Class VIII Occupancy.
- (2) Every public building shall be provided with fire services as required by any regulations made under the Health Act, 1911.
- 3006. Fire Equipment.—Every building specified in by-law 3005 of these by-laws shall be provided with pipes of not less than 4 in. diameter, conducting water from a street water main to pipes and rising mains with a diameter of not less than 3 in., fitted with $2\frac{1}{2}$ in. fire hose cocks (hydrant valves) and hoses in such number and such position as the Chief Fire Officer may direct or chemical extinguishers or both those pipes and extinguishers, as required by the Chief Fire Officer; but extinguishers shall be provided in the proportion of not less than one to every 2,250 sq. ft. of floor area, with not less than two on any one floor.

- 3007. Exemption.—Where, in the opinion of the Surveyor and, in the case of factories, of the Chief Inspector of Factories, after consultation with the Chief Fire Officer, the application of any of the provisions of by-law 3006 of these by-laws is unnecessary or unsuitable, having regard to the occupancy of any particular building, those provisions may be dispensed with or alternative requirements for that building may be required.
- 3008. Timber and Storage Yards, Buildings Over Three Storeys in Height, etc.—Every timber or storage yard, every building more than three storeys in height, and not coming within the provisions of the foregoing by-laws, and every other building where, by reason of the construction of the building, the nature of its use, the nature of its contents or any other special circumstances, the Chief Fire Officer so directs, shall be provided with a water supply service and such equipment for fire extinction purposes, as may be required by the Chief Fire Officer.

By-law 3009. Substituted by *G.G.* 9/12/68, pp. 3590-2.

- 3009. Fire Service in High Buildings.—(1) A building that exceeds 80 ft. in height, and, if required by the Chief Fire Officer, any other building, shall be provided with an approved hydrant service, and an approved hose reel service on each storey and, if so required, on the roof of the building.
- (2) The fire hose couplings and ancillary equipment that are provided pursuant to sub-bylaw (1) of this by-law shall comply with the British Standard 336-1965 specifications and the fire hose reels that are provided pursuant to that sub-bylaw shall comply with Australian Standard A155-1966 specifications.
- (3) A building to which this by-law applies shall be provided with a water storage tank, that has a capacity of not less than 3,500 gallons, is connected to a fire service main of a size approved of by the Chief Fire Officer, and is fitted with a check valve to the delivery side of the tank.
- (4) Wheel valve hydrants that are provided pursuant to subbylaw (1) shall be located in each storey so that 100 ft. of fire hose will allow all sections of the floor of the storey to be reached and the $2\frac{1}{2}$ in, hose connection will permit the fire hose to adopt an easy curve and be free from kinks when charged with water.
- (5) The minimum running pressure on a hydrant with a \S in. outlet shall be not less than 30 lb. per square inch or more than 95 lb. per square inch; and, where the height of a building is such that the natural head of water from the water storage tank would result in the minimum running pressure exceeding 95 lb. per square inch, an intermediate stage or intermediate stages, as are approved, shall be provided in the building.
 - (6) A circuit booster pump that—
 - (a) is supplied with both electrical and diesel power;
 - (b) is automatic in operation;
 - (c) has a capacity to deliver water at the rate of 300 gallons per minute with a minimum pressure of 30 lb. per square inch:
 - (d) can be brought into operation by a flow of water through a $\frac{1}{4}$ in. nozzle fitted to the hose reel; and
 - (e) has a test cock provided and so located that when opened the water discharged therefrom will escape into a drain or onto the roof of the building,

shall be fitted to the fire service main.

(7) The diesel engine that supplies power to the circuit booster pump pursuant to sub-bylaw (6) of this by-law, shall be so constructed that the exhaust fumes emitted therefrom are discharged into the open air and the engine is fitted with sealed nickel cadmium cell type batteries that are coupled to a fixed-rate charger.

- (8) The circuit booster pump and ancillary equipment fitted pursuant to sub-bylaw (6) of this by-law shall be examined and tested once at least in every year during the period 1st April to 30th June; and, if not then working in a satisfactory manner, the pump and ancillary equipment shall forthwith be restored to a proper working condition.
- (9) The owner of a building to which this by-law applies shall, on or before the 31st July in each year, furnish to the Chief Fire Officer a certificate to the effect that the circuit booster pump and ancillary equipment have been examined and tested in accordance with sub-bylaw (8) of this by-law and that the circuit booster pump and ancillary equipment were then in, or have since been restored to, a proper working condition.
- (10) A fire service main installed in a building to which this by-law applies shall have a Fire Brigade Booster Connection, conveniently placed in a vertical position approved by the Chief Fire Officer, connected to it; and the door of any cabinet enclosing a Fire Brigade Booster Connection shall—
 - (a) be fitted with a lock that is of the "budget" type; and
 - (b) have the words, "Fire Brigade Booster Connection", in letters easily legible, painted on, or affixed, to it.
- (11) A building to which this by-law applies shall have a chemical fire extinguisher, of a capacity and type as is approved by the Chief Fire Officer, provided on each storey and so located as to be conveniently accessible in an emergency; but, where the floor area of any storey exceeds 2,250 sq. ft., an additional fire extinguisher of the same capacity and type shall be provided in that storey for each 2,250 sq. ft. or portion thereof that the floor area exceeds 2,250 sq. ft.
- (12) During the course of the construction of a building that will, when completed, exceed 100 ft. in height, the contractor responsible for the erection of the building shall—
 - (a) when the building reaches the 50 ft. level, provide chemical fire extinguishers throughout the building, in such number and locations as may be required by the Chief Fire Officer;
 - (b) when the building reaches the 100 ft. level, provide for the hydrant service and the hose reel service required by subbylaw (1) of this by-law, to be installed and fully charged with water to that level, and thereafter, as the construction proceeds, provide for the hydrant service and the hose reel service to be extended so that those services are always available up to a floor that is not more than two floors below the highest formed floor of the building.
- (13) Where the height of a building will exceed 300 ft. the Chief Fire Officer may require the hydrant service of that building to be equipped with a relay booster pump, of such capacity as he determines will be sufficient for the purpose of boosting the supply of water that can be supplied into the hydrant main by a Brigade pumper, to be located in such a position and within such space as the Chief Fire Officer may approve.
- (14) The door of any cabinet enclosing a hose reel or a hydrant valve shall bear a sign, in letters easily legible, indicating the presence, in the cabinet, of that reel or valve; and a sign shall be affixed to a wall of a building, in a position that is adjacent to the circuit booster pump provided pursuant to sub-bylaw (6) of this by-law, with readily legible lettering setting out—
 - (a) the location of the test cock of that pump; and
 - (b) instructions on the procedure required to start and stop the pump by manual operation.

- (15) Where in a building to which this by-law applies any extraordinary fire hazards, such as furnace rooms, plant rooms, electrical sub-stations or rooms housing oil filled switch gear, will exist, the building shall be provided with such additional fire protection equipment as the Chief Fire Officer may require.
- 3010. Fire Extinguishers.—(1) Any chemical fire extinguisher required by the foregoing provisions of this Part shall be of a type approved by the Fire and Accident Underwriters' Association of Western Australia list, being Item 49 of the Appendix.
- (2) The owner of any building fitted with a fire service shall arrange with the Fire Brigades Board or a person approved by that Board for the periodical testing and inspection of all appliances for the extinction of fire and fire alarm systems (if any) and, in the event of any such appliance or fire alarm system being found defective by the inspecting officer of that Board or the person approved by that Board shall on receipt of a report to that effect immediately cause the defects to be rectified.
- (3) The owner of the building shall maintain in proper order and condition all appliances required by these by-laws to be provided for the control or extinction of fire or for the saving of life at fires.
- 3011. Certain Buildings to be Connected to a Fire Station.—
 (1) Where required by any regulations made under the Health Act, 1911; or where, by reason of—
 - (a) the construction of any building;
 - (b) the nature of the use of any building;
 - (c) the nature of the contents of any building; or
 - (d) any other special circumstances,

the Council, after consultation with the Chief Fire Officer, considers necessary, a building shall be connected by direct fire alarm to the nearest Fire Brigade Station.

- (2) The position and numbers of alarms in any building to which this regulation applies shall be determined by the Chief Fire Officer and the installation of the alarms shall be carried out to his satisfaction.
- 3012. Sprinkler Installation.—A sprinkler system complying with the requirements of the Fire and Accident Underwriters' Association of Western Australia, being Item 23 of the Appendix shall be provided in—
 - (a) every building of more than two storeys in height, used as a parking station or public garage; and
 - (b) unless specially exempted by the Council after consultation with the Chief Fire Officer, every building of Class VI, VII or VIII Occupancy which has a floor area on any floor exceeding 15,000 sq. ft. in the case of a building of Type 1 or 2 Construction or 12,000 sq. ft. in the case of a building of Type 3, 4 or 5 Construction; but the provisions of this paragraph do not apply to a building with floors subdivided into cells less than 10,000 sq. ft. in area and separated by walls having a fire rating of two hours.
- 3013. Sewerage and Drainage.—The sewerage and drainage of any building shall be in accordance with the requirements of the Local Health Authority.
- 3014. Hot Water Installations.—Flues to any hot water installation shall conform with the provisions of Part 23, and the construction of any boiler room shall comply with the provisions of by-laws 2324, 2333, 2334 and 2335, of these by-laws.
- 3015. Mechanical Ventilation.—The installation of any system of mechanical ventilation shall conform with the provisions of Division II of Part 12 of these by-laws.

PART 31.

RESTORATION OF BUILDINGS AND ALTERATION TO EXISTING BUILDINGS.

- 3101. Restoration of Buildings.—If, in the opinion of the Surveyor, 50 per cent. or more of the cubic content of any building, exclusive of foundations, is destroyed or demolished, that building shall not be restored, repaired or reconstructed, except in accordance with the provisions of these by-laws.
- 3102. Re-erection of Buildings.—Where any building, exceeding the maximum height permitted under Part 5 of these by-laws, is destroyed by fire or other calamity, that building shall not be reconstructed, except in conformity with these by-laws.
- 3103. Other Reconstruction.—If any external wall, external enclosure or floor is at any time destroyed or demolished for the height of one storey or for an area equal to one-half of its whole surface, as the case may be, the whole of that wall, enclosure, or floor shall be made to conform in all respects with the requirements of these by-laws.
- 3104. Alterations and Additions to Buildings.—(1) General.—Any alteration, addition or repair to a building shall conform with the provisions of these by-laws.
- (2) Major Alterations and Repairs.—(a) Where, in any period of three years, any repairs, alterations, additions or all of them, affecting more than 50 per cent. of the cubic content of a building are made, that building shall be made to conform with the requirements of these by-laws.
- (b) Where repairs necessary for the preservation of any building are, at any one time, in excess of 50 per cent. of the value of the building which, where loss of value has been occasioned by fire or other calamity, shall be the value prior to that loss, that building shall either, be demolished, or made to comply with the requirements of these by-laws.
- (3) Changed Occupancy.—(a) Where the use or occupancy of a building is changed and the building does not conform with the requirements of these by-laws for the proposed new use or occupancy, the entire building shall be brought into conformity with these by-laws, except that where the use or occupancy of a portion only of the building is changed and that portion is separated from the remainder of the building in accordance with the provisions of Part 9 of these by-laws, then that portion of the building shall be made to comply with the requirements of these by-laws.
- (b) Any existing building, not being a building covered by paragraph (a) of this sub-bylaw, of which the floor area or storeys are increased or the use or occupancy is changed shall be provided with such exits and fire-protection facilities as are required by these by-laws for a building of the resultant size, use or occupancy.
- (4) Minor Alterations and Repairs.—(a) Minor alterations and repairs to which sub-bylaws (1), (2) and (3) of this by-law do not apply may be made with material of the type used in the original construction, but if more than 25 per cent. of the roof or wall covering is replaced in any period of twelve months the entire roof or wall covering (as the case may be) shall be made to conform with the requirements of these by-laws.
- (b) Any roofing complying with the requirements of these by-laws may be placed over the existing roof when that existing roofing and the existing roof framing are such as to permit the new roofing to be properly supported and securely fastened.

PART 32.

RUINOUS AND DANGEROUS BUILDINGS.

PART 33.

ENFORCEMENT AND PENALTIES.

3301.—Workmanship.—Every person constructing, altering, adding to, repairing, underpinning or removing any building shall, in carrying out that work, do so in accordance with the standard of workmanship approved by the Builders' Registration Board of Western Australia.

By-law 3302. Amended by G.G. 11/3/66, pp. 699-700. 3302. Scale of Fees.—The scale of fees set out hereunder shall be chargeable by and received by a Council for any license issued or services rendered or provided under these by-laws, but in respect to buildings used for primary production, other than residences and outbuildings appurtenant thereto, the fees charged shall be one-half of the rates prescribed in the Scale of Fees in this bw-law.

SCALE OF FEES.

1.	For application form in every case	\$ 0.10
2.	For a license for a new building and additions to an existing building—	
	(a) For each square or portion of a square up to 50 squares (with a minimum fee of \$2)	0.60
	(b) For each additional square or portion of a square up to 100 squares	0.50
	(c) For each additional square or portion of a square in excess of 100 squares	0.40
3.	For a license for alterations to an existing building—	
	(a) For each square or portion of a square up to 100 squares (with a minimum fee of \$2)	0.40
	(b) For each additional square or portion of a square in excess of 100 squares	0.25
	(c) For cutting an opening in an external, internal or party wall when no other work is undertaken	1 50
	at the same time	1.50
4.	For a license for the construction of a furnace, chimney shaft, or shaft for ventilation or for any other purpose (in addition to the fee for any other work undertaken at the same time)—	
	(a) If the height does not exceed 75 ft	6.00
	(b) If the height exceeds 75 ft. but does not exceed 100 ft	8.00
	(c) If the height exceeds 100 ft. for every additional 10 ft. or portion of 10 ft	1.20
5.	For a license to carry a flue from an oven, stove, steamboiler, furnace or close fire into an existing flue	2.00
6.	For examination and report on preliminary plans—25 per cent. of the fee for a license to carry out the work described in such plans.	
7.	For a license to install a new shop front—	
	(a) If no structural alteration is required(b) If new girders or columns are required for each	3.00
	foot thereof (with a minimum fee of \$6)	0.15
8.	For a license to erect a transmitting wireless mast attached to a building, for each foot	0.10

SCALE OF FEES-continued.

9.	For survey and report on a dangerous structure	6.00
10.	Computation Fees—	
	(a) In the case of buildings of reinforced concrete or steel framed construction:—	
	(i) 60c per square for the first 50 squares or part thereof with a minimum of \$2.	
	(ii) The fee per square shall be reduced by 2c per square for each additional 50 squares by which the area of the building exceeds	

- 50 squares in area with a minimum charge of 35c per square. (b) In the case of buildings of brick or stone in which the floors are carried by internal pillars or columns, the fee shall be two-thirds the amount of the fee calculated under paragraph (a) of this
- (c) For the purposes of calculating computation fees, a square means 100 square feet measured over the outside of external walls at each floor level.
- (d) In the case of alterations to existing buildings, the fee shall be assessed over the area covered by such alterations.
- (e) For reinforced concrete or fire-resisting floors 4.00 including girders and beams
- (f) For reinforced concrete or fire-resisting floors, without girders or beams
- 11. For a license for deposit of building material on a street, five cents for each month or part of a month, for each superficial yard of the area of the street enclosed by any hoarding or fence as required by by-law 1602 of these bylaws and three cents for each superficial yard for each week of any renewal of such a license.

Penalties.—(1) Where, by these by-laws, anything is directed, By-law 3303. or forbidden, to be done, or authority is given to any person to Amended by direct, or forbid, anything to be done and that authority is G.G. 11/3/66, p. 700. exercised, any person failing or neglecting to do anything directed, or doing anything so forbidden, commits an offence. so

2.00

(2) Any person guilty of an offence against these by-laws is liable to a penalty not exceeding two hundred dollars.

APPENDIX.

LIST OF AUSTRALIAN AND OTHER STANDARD SPECIFICA-TIONS AND CODES REFERRED TO IN THESE BY-LAWS.

A.1-1956—Structural Steel and Rolled Steel sections for structural purposes. (Interim amendment, January, 1963.)

- A.2-1963-Portland Cement.
- A.3 and 4-1928T-Quick Lime (No. 3) and Hydrated Lime (No. 4).
- A.13-1950—Terra Cotta Roofing Tiles—(Bound with C.A.
- A.14-1952—Concrete Interlocking Roofing Tiles, with weathering check. (Bound with C.A. 6-1948.)
- 6. A.20-1947—Zinc-coated (Galvanized) Sheets (Plain and Corrugated).
- A.22-1934—Cast Stone (with Portland Cement Base).
- 8. A.30-1958—Fire Tests on Buildings and Structures.

Appendix. Amended by G.G. 18/1/67, p. 80; G.G. 7/5/68, p. 1309.

- 9. A.34-1938—Dimensions of Rivets from $\frac{1}{2}$ inch to $1\frac{3}{4}$ inch diameter.
- A.35-1957—Concrete Drainage Pipes (Pre-cast). (Amendment 1, February, 1961.)
- 11. A.64-1960—Ready-mixed Concrete.
- 12. A.77-1957—Aggregate for Concrete (excluding lightweight aggregate).
- 12A. A.87-1963-Concrete Blocks for Masonry.
- 13. A.101 and A.102—(Incorporated in A.100 to A.110) Making and storing specimens of cement concrete for compression test.
- 14. B.27-1942—Carbon Steel Castings.
- B.28-1955—Covered Electrodes for Metal Arc Welding of Carbon Steel.
- B.100-1958—Black Bolts and Nuts, hexagon and square, B.S.W. and B.S.F. (being British Standard 916-1953).
- 17. B.117-1953—Dimensions of Bolts, Nuts and Setscrews (Machine Bolts) B.S.W. and B.S.F. (being British Standard 1083-1951).
- 18. C.A.2-1963—Australian Standard Rules for the design, fabrication and erection of concrete in building (known as the S.A.A. code for concrete in buildings).
- C.A.3-1954—Australian Standard Rules for the design and installation, testing and operation of lifts and escalators (known as the S.A.A. lift code).
- C.A.5-1950—Code of recommended practice for flxing terra cotta roofing tiles. (Bound with A.13-1950.)
- 21. C.A.6-1948—Code of recommended practice for fixing cement concrete roofing tiles. (Bound with A.14-1952.)
- C.A.8-1939—Australian Rules for the design and application of Metallic Arc Welding (hand or machine) to mild steel construction. (Partly superseded by S.A.A. Interim 352.)
- 23. C.A.16-1963—Automatic Sprinkler Installations.
- 24. C.A.30-1957—Code for interior illumination of buildings by artificial light.
- 25. C.A.26-1957—Australian Standard Code of recommended practice for the glazing and fixing of glass for buildings.
- 25A. C.A.32-1967—Code for Concrete Block Masonry.
- 26. C.C.1-Part 1-1961—S.A.A. Wiring Rules.
- 27. (E) 0.54-1942—Grading rules for sawn and hewn structural timbers. (Partly superseded by Interim 360-367.)
- 28. A.S.G.8-1962—Being British Standard 1452-1961 endorsed by S.A.A. without amendment.
- 29. 010/45-1948—Australian Standard grading rules for jarrah, karri and wandoo.
- 30. 0.56-1948—Dimensions of structural timber.
- 31. 059-1952-Waterproof Plywood, standard and marine grade.
- 32. S.A.A. Interim 306—Pre-cast Concrete Building Units.
- 33. S.A.A. Interim 315—Calcium Silicate Bricks.
- 34. A.S.-A.21-1964—Burnt Clay and Shale Building Bricks. (Bound with A.140-1964—Tests for Burnt Clay and Shale Building Bricks.)
- 35. S.A.A. Interim 350-Minimum design loads on buildings.
- 36. S.A.A. Interim 351—Use of structural steel in buildings.
- 37. S.A.A. Interim 352—Metallic arc welding in building construc-
- 38. S.A.A. Interim 353—Artificial lighting of dwellings.
- 39. British Standard 476-1953 (Part I)—Fire tests on building materials and structures.
- 40. British Standard 476-1955 (Part II)—Flammability tests for thin, flexible materials.
- 41. British Standard 548-1934—High tensile steel for bridges and general building construction.

- 42. British Standard 690-1953-Asbestos Cement Sheets.
- 43. British Standard 1198/1200-1955—Building Sands from natural sources.
- Forests Department of W.A. Bulletin 56-1948, Appendices A and B—Australian Grading Rules for Jarrah, Karri and Wandoo.
- 45. C.S.I.R.O. Timber Engineering Design Handbook 1958.
- 46. Fire and Accident Underwriters' Association—Specification for Construction of Fire Doors—Issued 1st June, 1955.
- 47. Fire and Accident Underwriters' Association—Specification for Construction and Installation of Fire Shutters—Issued 1st June, 1955.
- 48. Fire and Accident Underwriters' Association—Specification for Construction and Installation of Fire Windows, Electro Copper Glazing and Wired Glass Skylight—Issued 1st June, 1955.

49.

- 50. Civil Engineering Code of Practice (British)—No. 4 (1954)—Foundations.
- 51. British Standard Code of Practice 2001-1957—Site Investigations.

SC	HE	DU	LE
----	----	----	----

Form 1.

(Name of Municipality.)

Schedule. Amended by G.G. 18/1/67; p. 80; G.G. 26/2/68. p. 564.

BUILDING SURVEYOR'S OFFICE.

Application Form No	Date	19								
To the Building Surveyor:										
As the builder or person comentioned to be executed, I hasame.	ausing and directinereby apply for a	ng the work under- Building License for								
The following are the parti	he following are the particulars of the proposed works:—									
Situation:										
Ward										
Town Lot Si	ubdivision	House No.								
New Building to be used										
Additions and/or alteration										
The nature of the work is	3									
		e \$								
Dimensions of building or		•								
Areaft.; Depth										
Number of Storeys										
Owner: Name										
Occupier: Name										
Signature of person givin										
	_									
Address		· · · · · · · · · · · · · · · · · · ·								

Form 1A

STATEMENT SETTING OUT PURPOSE FOR WHICH BUILDING AND LANDS ARE INTENDED TO BE USED.
I/We (name in full)
of do hereby declare that the building to be constructed on Lot Street in accordance with the plan and specification deposited on to be laid before the Council of the for its approval, will be used for
and no other purpose.
(Signature of Owner/s:)
Witness:
Date:
Form 2.
CERTIFICATE OF OCCUPANCY.
Lot No
Street
This building is being erected as a residence of one occupancy only.
Owner.
19
Form 3.
CERTIFICATE OF OCCUPANCY
Lot NoStreet
This building is being erected as a Duplex House of two occupancies
only.
Owner
19
WHILE ADDRESS SERVICE
Form 4.
CERTIFICATE OF OCCUPANCY
Lot No.
Street
This building is being converted into a Duplex House of two occupancies only.
Own er
19

Form 5.
CERTIFICATE OF OCCUPANCY
Lot NoStreet
This building is being converted into fiats each for one
occupancy only.

Form 6.

CERTIFICATE OF OCCUPANCY

Lot No
Street
This building is being erected to contain flats each for one occupancy only.
Owner
19

Form 7.
(Name of Municipality.) BUILDING LICENSE.
Date 19
No
Granted to
Address
Authorising the erection of certain buildings in the
Ward,
Whenever required so to do by the Building Surveyor, the holder of this license shall produce the approved plans for inspection.
Dellation Comment
Building Surveyor.
Form 8.
(Name of Municipality.)
SPECIAL LICENSE.
(Issued in pursuance of the provisions of Building By-laws made under the Local Government Act, 1960.)
Date19
No
In pursuance of the powers in that behalf contained in these Building By-laws the Council hereby grants permission, subject, however, to the conditions set out hereunder to to erect and maintain until the day of , 19, on Town Lot Subdivision situate in Street, a building in accordance with the plans and specifications which have been lodged with the Building Surveyor and approved by him.
Conditions.
1. The Council may in its discretion on or after the day of next, and on or after the day of in each succeeding year, grant a license, to be called a Special Renewal License, to maintain the above-described building for a further period of twelve months, upon payment by the abovenamed of the appropriate fee in that behalf contained in Part 33 of these by-laws.

2. The Council may at any time revoke this license or any Special
Renewal License granted in respect to the above-described building
and direct the removal of such building, and in default of such
removal may proceed to enforce the provisions of any by-law made
under the Local Government Act, 1960, or under any other Act, in
the same manner as if this license had not been granted.

Building Surveyor.

Form 9.

(Name of Municipality.)

LICENSE FOR DEPOSIT OF BUILDING MATERIAL ON STREET.

of is hereby licensed to deposit building material on that portion of Street abutting on Town Lot Subdivision and to excavate if required, on such portion of the said for a period commencing the day of and ending the day of , 19 , subject to the following conditions and also subject to the provisions of any by-laws made under the Local Government Act, 1960, or under any other Act.

Conditions.

Every excavation shall be securely fenced off from the street to the satisfaction of the Building Surveyor.

Around that portion of the street on which the building materials are to be deposited, a hoarding and gangway shall be strongly and securely constructed of materials and to a design to be approved by the Building Surveyor, and the hoarding and gangway shall be maintained in good order and condition throughout the currency of this license, and at any time during the currency the Building Surveyor may, if he thinks fit, order any alteration or additions to be made to the hoarding and gangway for the better protection and convenience of the public.

The gangway and all water channels shall at all times during the continuance of the license be kept clear.

A sufficient light shall be displayed and maintained at the exterior angles of the hoarding each night from sunset to sunrise. The fee to be paid for this license shall be the amount as set out in Part 33 of these by-laws, and shall be paid in advance.

A renewal of the license may be granted at the discretion of the Building Surveyor, and the abovementioned fee shall be paid for such renewal.

At the expiration of the period for which this license is granted or renewed, the hoarding shall be cleared away and all necessary repairs shall be effected by the licensee to the footpath, kerbing, channelling, and road, and the same put in good order to the satisfaction of the Building Surveyor.

If default be made by the licensee in complying with the last condition or any part thereof, the work required may be done by the Council and all expenses thereof may be recovered by the Council from the licensee.

The licensee shall deposit with the Building Surveyor the sum of _____ as a security for the satisfactory performance of these conditions.

Dated	this	 day	of		19
				Building Surve	

Form 10.

APPLICATION FOR DEMOLITION LICENSE.

		Application	No
To the I	Building Surveyor:		
Applic referred	ation is hereby made to in the underme	de for a license to dem ntioned particulars:—	olish the building
		Street Subdivision	
		truction, i.e., Brick, Tin	
(Note: 1	nber of Storeys If demolition is of out particulars of	part of building only, demolition work to be	applicant should performed.)
OWNER	'S NAME AND AD	DRESS	
	ITION CONTRACT ME AND ADDRESS	OR'S	
SIGNAT	URE OF APPLICA	NT	
		Form 11.	
	DEMO	LITION LICENSE.	
		DATE	
GRANT:	ED TO	DATE	
GRANT AD The a part of Town Lo	ED TObovenamed is hereb the building situate		sh the building or Street, lars of which pro-
GRANT: AD The a part of Town Lo posed de	DRESS bovenamed is hereby the building situate by Subdivise molition work are blicense is issued su	y authorised to demoli d in Ward ion particu	sh the building or Street, lars of which pro- No. Building By-laws,
GRANT: AD The a part of Town Lo posed de	DRESS bovenamed is hereby the building situate by the building situate by the building situate by the building work are building where the building one storey, the den removal of one stores.	y authorised to demolid in	sh the building or Street, lars of which pro-No
GRANT: AD The a part of Town Lo posed de This 1 1965, an	DRESS bovenamed is hereby the building situate by the building situate by the building situate by the building one storey, the den removal of one storey, prior to con No part of an ext	y authorised to demolid in	sh the building or Street, lars of which pro-No
GRANT: AD The a part of Town Le posed de This 1965, an	bovenamed is hereby the building situate by the building situate by the subdivise molition work are blicense is issued sure the building one storey, the denotes the storey, prior to conduct the building one storey, prior to conduct the building one storey, prior to conduct the building of the storey, prior to conduct the building of the storey, prior to conduct the building of the storey. The storey prior to conduct th	y authorised to demolid in	sh the building or Street, lars of which pro- No
GRANT: AD The a part of Town Lo posed de This 1965, an 1.	bovenamed is hereby the building situate by the building situate by the situate b	y authorised to demolid in	sh the building or Street, lars of which pro- No
GRANT: AD The a part of Town Lo posed de This 1965, an 1. 2. 3.	bovenamed is hereby the building situate by the building situate by the situate by the storey, by the denoremoval of one storey, prior to con No part of an extend by the Buil Unless otherwise a material removed be placed upon a fately lowered to the site. Materials removed be placed in any sease may require, so prevent any nuisar	y authorised to demolid in	sh the building or Street, lars of which pro- No

INDEX.

		1	I V AD ADZAI	,		The
Ast Deficition						By-law.
Act Definition				••••		103
Additional Storey to Exis				••••		506, 2062
Adjoining Occupier Defi						103
Adjoining Owner Definit					••••	103
Administration—						104-112
Certificate of Occupan	cy (Ac	et s.374	1)			111
Change of Class						110
Exemptions		••••				108
Inspections						106
Inter-departmental Co	o-opera	at i on				105
Lading Notice Plate						109
Powers of Entry						106
Powers of Surveyor						106
Service of Notices						107
Advertisement device,	defini	t i on				103
Advisory Committee						2507, 2512
Air Conditioning						1225
Aisles and Passages						828
Alteration, Definition						103
Alterations and Addition	s to E	uildin	gs			3104
Analytical Tests of Conc	rete Sr	ecime	ns			1428 (3)
Ant Stopping						2504
Angles of Light						1227
						103
Applications for Building						113-121
Application to be lodge	-					113
Departure from Drawi						120
	•					114 (1) (f)
Examination of Document						114 (1) (1)
Information to Accon						114
	compar		emoliti		nd	111
Removal Permit	_	-				115
Requirements for Con					• • • •	114 (1) (d)
Structural Information	-					114 (1) (d) 114 (1) (d)
				 In a 117		
Written Permit Requir						117
Approved Definition		••••				103
Arcade Definition		••••			••••	103
Arches and Lintels				••••		2011
Arches over Chimney O			••••	••••		2307
Arches over Recesses ar	_	_				2029
Architectural Terra Cott			••••			2008
Area, Definition						103
Area of Sites						201-211
Areas in which Number						502
Area of Floor Limitation				structi	ion	911
Area of Habitable Room						1102
Art Gallery, Class IX O						301 (i)
Artificial Lighting, see I			entilati	on		1201-1232
Asbestos Cement						1426
Assembly Hall, Class IX						301(i)
Attic, Definition					• · · ·	103
Aviaries						2837
						1303
						2305
Balconies Projecting ove						1304
Bank, Class V Occupany						301 (e)
, close . coupuit						

					By-law.
Base Structure, Definition					103
Base Structures					2014-2018
Base Structures Classified for	Fire	Rating			606
T					103
Basement Floors					2108
Basements, Light and Ventilat	tion				1216
Basements, Means of Egress					805
Basements used for Storage Pu					1113
Bathroom Floors					2111
Bathrooms in Class I, II, IV					2802
Bathrooms in Class III					2813
Bathrooms, Light and Ventila					1201 (b)
					1111
Bathrooms, Size and Height Bath-heater Flues	••••				2313
Bearing Wall, Definition					103
Bearing Walls, Construction					2019-2035
Bearing Wall Protected Constr					401 (4), 504
Bearing Wall Protected Constru		-			401 (4), 504
tion		-	i resu		504 (b)
					504 (b)
Block Plan to Accompany Perr				TTT	114 (b)
Boarding House, see Residentia	ar 15u			111	301 (c)
Boilers, Construction Near	••••		••••	••••	2324, 2333, 2334
Boiler Rooms	••••				2335
Bolts and Nuts					1419
Bonding of Walls	••••				2012, 2019
					2008 (3)
Brick on Edge					2029
Bricks					1402
Directo Saira, Lillic				****	1403
Bricks—Sand, Cement					1404
Broadcasting Studios, Class V	Occ	upancy			301 (e)
Builder, Definition					103
Building, Definition					103
Building Height Restrictions-	-				501-506
Bearing Wall Protected (Tyr			iction		504
Decorative Features, etc.					503
Flats, Class II					502
Framed Fire Resisting (Type	e I) (Construc	etion		504
Frontage to Two Streets of	Equa	l Width			502 (2)
Frontage to Two Streets of	Diffe	ring Wi	dths		502 (2)
Other Types of Construction					505
					123
Building License, Cancellation					119 (2)
Building License, Issue of				••••	119 (1)
Building Line					202
Buildings, Change of Class				••••	110
Buildings Classified by Occur					301-303
Buildings Constructed Contrar			••••	••••	122
Buildings Divided into Types			 On Po	 500	144
					401
					401
Buildings Exempted from By-				••••	108
Buildings of Other Classes in F					302
Buildings of Other Classes in F Buildings of Mixed Construction					210
_				••••	403, 404
Bulkheads on Roofs					2205
Bulk Stores, Class VII Occur			• • • • •		301 (g)
Business District, Definition					103

						By-law.
Cancellation of License						119 (2)
Car Parking Buildings						1114
Car Ports				••	••••	2835
					••••	824
Caretaker's Dwelling, Cl						301 (d)
Caretaker's Dwelling, Mi						2817
Cast Iron				,		1420
Cast Stone						1401
Castings						1421
Clade TTanada						1306
C 1/ YTT 11						2026-2028
Ceilings Classified for Fi						604
		Ü				ole 604B
Ceilings, Materials Permi	itted			****		2509, 2827
Ceilings of Stairs, Perm						607 (2)
Cement						1407
Cement Mortar						1412
Ceramic Veneer Facings						2008 (1) (c)
Certificate of Occupanc				****		111
on	-		••••			110
Change of Occupancy or						
				••••		110
			••••		••••	1210, 3104 (3)
Chases in Walls Chases in Concrete Wal		••••				2030
		••••		••••	••••	2035
Chief Fire Officer Defini					••••	103
Chimneys, Fireplaces, Fi	-					0010
Angle of Chimneys (In					••••	2316
Arches and Lintels	••••	••••	••••			2307
Breasts of Chimneys		••••				2306
Construction of Chimi		• • • • •	****	••••	••••	2302, 2329
Construction of Heart				••••	••••	2303
Design of Masonry Chi	-					2329
Distance of Flues from		bustik	ole Ma	terial		2309, 2331
Fireplace Backs						2305
Flashing						2323
Gas Appliances, Flue I						2312
Gas Stove Requiremen						2311
Gas Stoves, Canopies i	01.		••••			2311 (5)
Hearths						2303
Height of Chimneys						2315
Jambs of Fireplaces						2304
Lining of Chimneys				• • • •	****	2320, 2332
Materials for Chimney	'S					2301
Party Walls, Cutting A						2310
Steam Pipes						2308, 2309
Thickness of Chimney	s					2317
Plugs in Chimneys						2321
Soot Doors						2318
Timber Near Chimney	/S					2322
Trade Use	•		•…•	,•••	••••	2328-2335
Church, Class IX-Occup						301 (i)
Classification of Building						301-3
Class I—Private Dwell						301 (c)
Class II—Residential 1	-					301 (b)
Class III—Residential						301 (c)
Class IV—Dwellings A						301 (d)
Class V—Office Building						301 (e)
TIMES & CITICS DUTINI						002 (0)

					By-law.
Classification of Building by	Occup	ancv	-contin	ueđ	·
Class VI—Shops					004 (0)
Class VII—Warehouses					004 4 3
Class VIII—Factories			****		
Class IX—Public Buildings					004 (1)
Class X—Outbuildings					301 (j)
Buildings not Specifically C					0.00
Club, see Residential Building	s, Cla	ss III			301 (c)
Coarse Aggregate for Concrete					1410
College, Class IV Occupancy					301 (i)
Columns Classified for Fire F	Rating				604
					Table 604C
Columns Combination Classifie	ed for	Fire 1	Rating		604
					Table 604C
Columns Composite Classified	for Fi	re Rat	ing		604
					Table 604C
Column Protection from Movin	ng Veh	icles,	etc.		603
Commencement of Work					117
Composition Mortar					
Compressive Strengths Require	ements	of Co	oncrete		1413, 2404 (d) 1429 (2) 114 (1) (d)
Compression Tests on Concret	e Spec	imens			1429 (2)
Computations to Accompany B	uilding	Appl	ication		114 (1) (d)
Concert Hall, Class IX Occupa	ancy				301 (i)
Concrete					
Concrete, Precast Units and I	Blocks				1404, 2032
Concrete, Consistency of by	Slump	Tests			
Concrete Floors not Required	to hav	e a F	ire Res	is-	
tance Rating					2104
Concrete, Fire Proofing Concrete Walls					604
Concrete Walls					2033-2035, 2040-2043
Conservatories					
Construction of Building Type Convalescent Homes, Class IX	S				401
Convalescent Homes, Class IX	Cocu	pancy			301 (i)
Corbelling of Walls					2013, 2015 (1) (b), 2029
Corner Sites, Frontage					201
Cost Estimate to Accompany	Buildi	ng Ap	plicatio	ns	114 (1) (f)
Council, Definition					103
Cover at Ends of Structural Me	embers		****		2006
Coverage Definition					103
Coverage of Sites-					
Buildings of Class V, VI, VI					
Private Dwellings, Class I Oc					203-204
Residential Flats, Class II (Occupa	ıncy			203-205
					Table 205 (b)
Residential Hotels, Class III			• • • •		203-206
Coverings to Roofs					2203
Cross Walls	•				2037-2043
					103
Cupboard Walls					2046
Dampness and Drainage of Si	te				1701-1705
Damp Course in Parapets					2053-57
Damp Course for Walls of Bui	ild i ngs				2505
Damp Course in Walls and Fi		es			2055-58
Dance Hall, Class IX Occupan					301(j)
Dangerous Business, Definition					103
Dangerous Material, Definition					103
Dangerous Materials, Storage	of				2842-2848

		Dr. low
Dood Load Definition		By-law.
Dead Load, Definition		103
Decorative Features, Height Restriction		503
Definitions		103
Demolition, Information to Accompany Appli	cation	115
Demolition of Buildings		1607
Departure from Drawings (Act s. 374(5))		120
Deposits, Footpath (Act. s. 377)		
Depth of Foundation Excavation		1801
Designed Walls		2031
Design for Cases not Provided in S.A.A. Codes	3	1503 (c)
Dimensions of Structural Members		1503
Dining Rooms in Class III Occupancy		2815
Dining Rooms, Light and Ventilation		1202, 1205
Dispersed Buildings		203 (2)
Distance of Buildings from Boundary		201 (1) (c)
Distance from Boundaries of Buildings of Class	ss I, II	
and III Occupancy		204-206, 2510
		Table 205 (B)
Distance from Street Alignment in Resid	dential	
Districts		202
Doors Abutting on Streets		1309
Doorways as Exits		829, 830
Doorways in Party Structures		701
Downpipes		2201
Downpipes Inside Buildings (Act s. 341)		1704
Drainage from Roof of Building and Allotme	nt	1704, 2201
Drainage from Roofs		2201
Drainage of Foul Water and Sewerage		3013
Drainage of Site (Act s. 341)		1701-1704
Drainage of Subsoil at Site of Buildings		1703
Drainage of Subsoil with Floor below Adj	oining	
Ground		1703
Duplex House—		
Definition		103
Division Wall		2806
Duplex House Dividing Floor		2806A
Duplex House GR Duplex Definition		213
Special Requirements (see Dwellings)		
Duplex House, Class II Occupancy		301 (a), (b)
Dwelling, Definition		103
Dwelling of Class IV Occupancy not Allowed		
First Floor in Type 3 Construction		505 (1) (b)
Dwellings (Class I), Room Size, Height and N		1101-1104, 2805
Dwellings, See Classes I, II, III and IV		301
Dwellings, see Particularly—		
Alterations		3101-3104
Application for Permit		113-121
Bathrooms		1111, 1201, 2111, 2802
Brick Veneer		2601-2611
Car Ports		2835
Cavity Walls		2028
Classified—Class I		301 (a)
Chimneys		2301-2307
Concrete Units, Precast		1404 0000 0000 0519
Coverage Limits		204, 503
Cupboard Walls		2046
Damp Course		2054

By-law.

Damp Land							1701-1705
Definition							103
Distance from	Site B	ounda	ries				202-204, 2510, 2834
Distance from	Street	s					202-204
Doors							829-830
Drainage							1702-1705
Duplex, Definiti	ion, et	c.					103-202-204
Exits							801, 806
Fees							3302
Fire Retardant							608
Floors—							
Bathrooms, etc.							2111
Timber							2105, 2512
Ventilation						• • • • • • • • • • • • • • • • • • • •	2108, 2109
Flooded Land							1701
Footings, Found							1801, 1802, 1903
Frame Constru							2512
Garages—	001011						2012
Attached							909, 2834
Car Ports							2835
Detached							2834
Garages, Space							204
Height, Limitat							502, 505
Height of Room							1103
Hollow Blocks							1406, 2028, 2032
Internal Partiti							2044-2047
Kitchens							1102, 2801
Lapse of Permit							119
Laundries							2111, 2802, 2804, 2833
Light and Venti							1201
Lighting Corrid							1215
Minimum Accor			••••	••••	••••		2805
Occupancy Cert			••••	••••	••••		115, Form 2
Outbuildings				••••			2830-2838
Partition Walls		••••	••••	••••			2045-2047
Passages			••••	••••			828
Plot Ratio				••••			
			••••	••••			204, 502
Precast Plaster					****		2513
Reconstruction							3102-3104
Restoration							3101
Roof Covering	(Act s.	381)					2203
Roof Timbers							2208, 2512
Room Sizes							1101-1103, 2805
Secondhand Ma	aterials	Rest	ricted				1401
Shop and Dwell	ling						
Classified Cla							301 (d)
Site Restricti							900 911 1107
~- ,							
Solid Fuel Open							1104, 1203
					••••	•	2327
Solid Fuel Stove					••••		2326
Stairways							815, 817, 818, 2811
Stoves							2325, 2326
Sub-fioor Venti							2109
Swimming Pools							2828
Two Dwellings	on One	Lot 1	Prohib				203
							

						By-law.
Dwellings—continued.						
Walls						
C						2028
Cupboard						2046
Designed						2031
Internal Non-bearin	ıg			••••	••••	2044
Internal, Partition	-					2045-2047
Materials						2001-2003, 2032, 2501
Precast Plaster						2513
Thickness					2020,	2026, 2031, 2033, 2039
Wood Frame						2512
Water Closets						1111, 1213, 2836
Wet Land						1701
Wood Frame Constru	ction					2512
Ant Stops						2504
Duplex—						
Ceilings						608, 2509
Fire Wall, Separa						2502
						2503
Lining						608, 2509
Timber Sizes						2512
Wall Coverings						2507, 2508, 2512, 2513
Eating Houses, Light an						1206
Egress from Buildings (801-830
						828
Basements						805
Door Fastenings						830
Doorways					••••	829
Exits for Class I						806
Exits for Class II and						807
Exits for Class IV	•					808
Exits for Class V. VI						809
Exits for Class IX	, ,					813
Fire Isolated Stairs					••••	819, 820
Gangways						826
Height of Exits						827
Horizontal Exits					•.•.	825
Kinds of Exits						802
Location of Exits and				•	•	803-804
Maintenance of Exits			••••			831
			••••		,	812
Numbers to Provide f			•			813
_			••••			823
Ramps Stairs, Construction o			• • • • • • • • • • • • • • • • • • • •	•	••••	815
· · · · · · · · · · · · · · · · · · ·					•	822
Stairs, Exterior Stairs, Space Under		•			••	817
· -		 m - fino-	 Incluted		• • • • • • • • • • • • • • • • • • • •	607
Stairs, Walls Enclosing	-				•	810, 811
Width of Exits, Calcu		1 01				1422
	 nder	•		• • • • •		2113
Electric Stove, Floor Un			•			
Electric Installations			•		•	3002
Electrodes					••••	1422
Emporium, Class VI Oc			 4 C Thi		 	301 (f)
Encasings of Steel Bean	ns, C	iassifie	a for Fi	re F	tating	604
		vi 10				Table 604C
Encasings of Steel Colum	nns, C	Jassifie	ea for F	ire F	ating	604
						Table 604C

		By-law.
Enclosure of Verandahs		1201
End Cover to Structural Members		2006
Escalator Installations		3004
Examination of Application Plans, etc.		118
Excavations Adjacent to Buildings		1605
Excavations for Foundations, Depth		1801-1804
Excavation Inspections		1802
Excavations, Protection of		1606
Excavations, Removal of Water		1804
Excavations to be Supported by Retainin		1803
Exceptions in Types of Construction		405, 406
Exemptions, Buildings Exempted from E		108
Exemptions in Light and Ventilation Requi		1220
Exemptions Re Fire Services		3007
Exhibition Hall, Class IX Occupancy		301 (i)
Exits (see Egress from Buildings)		(00 (-)
Expanded Metal Expansion Joints, Effect on Design		602 (c)
		$1512 \\ 2007$
Expansion Joints in Walls External Bearing Walls Classified for Fire	 Peting	604
Experital Dearing Walls Classified for Pile	itauing	Table 604A
External Bearing Walls and Party Walls		2019-2036
External Wall, Definition		103
Exterior Panel Walls Classified for Fire 1		604
		Table 604 A
Exterior Stairs Near Openings		705
Extra Loads for Roofs		1513
Facings to Walls		2008
Factories, Special Requirements		2825, 2901
Factory and Dwelling, Class IV Occupancy	7	301 (d)
Factory Area Limitation		911
Factories, Class VIII Occupancy		301 (h)
Factories, Light and Ventilation		1208
Factories, Room Height		1109
False Ceilings in Rooms, Corridors, etc.		1116
Feature Walls		2002
Fees for New Buildings, Alterations a		8000
Services		3302
Fees for Preliminary Report on Plans		3302
Fine Aggregate		1409 103
First Storey, Definition Fire Alarm to Certain Buildings		3011
Fire Alarm to Certain Buildings Fire Doors		609
Tive Deer and Windows Definition		103
Fire Extinguishers		3010
Fire-isolated Stairs		819, 820
Fire-isolated Stairs, Openings		704
Fireplaces		2301-2335
Fire Protection of Openings—		701-710
Abutting on Adjoining Land		707, 1219
Abutting on Common Light Courts		707, 1219
Connecting Dwellings and Businesses		710
Doorways in Party Structures		701
Doorways in Lifts		706
In Fire Walls		703
In Walls of Fire-isolated Stairs		704
Near Exterior Stairs		705

					By-law.
Fire Protection of Openings—c	ontin	ued.			
Claustinia ka					709
Windows in Party Structures					702
					707
The A. The Atlanta of the Section 1.					604
Fire Resistance Rating, Definit					103
					601-611
Fire Resistance Rating of Type					401
Time Takendank Naskaniala					608
T D 0.00					608
					608
Fire Station, Class VII Occupa					3 01 (s)
					3005-3012
Titue Classifican					611
Time Chartena Definition					103
Titue TTT-11 TheCoulding					103
The TTT-11 Demonstra					2049
Titus TTT-11s Constantion					2037-2043
Title YTT-11s Once in an					703
Tilden ST71 Alexand					610
Wind Chause DeSmition					103
Till all in a of Olaissan and Ohaalus					2323
771 1 1 C (C):11					2059
The factor of the control of the con					103
Tilled Deed Carrenters					2203 (2) (b)
Flat Roofs, in Type 1, 2, Constru					2202
Flats (Class II Occupancy), Ro					
371					1101-1103
Flats—				••••	1101 1100
0					205, 502
				••••	Table 205 (B)
Distance from Boundaries					205
					Table 205 (A)
				• • • • •	205
Plot Ratio	••••				205, 502
Parking Spaces					Table 205 (B) 205
Flats, Minimum Accommodation					1101, 2807-2811
Flats (Residential), Class II		 na n <i>e</i> w			301 (b)
Flats, Separating of					905, 2810
Flats, Special Class Requiremen					2112, 2807-2811
					2808
Flooding of Land, Restrictions		••••			1701
T1 A . D. G 'A'					103
Whom Area Timitation of	••••		••••		911, 912
TT .					2101-2113
Bathrooms, Laundries and W	 7 C's	 1			2111
					2108
					2104
Fulfilling More than One Fun					2104
Mezzanine Floors and Galler					2102
		••••			2110
Residential Flats					2809
01 1 1 01 1					2103
 : 1					2103
					1427 (k), (l), 2512
Types 1, 2 Construction Flo					2101
Ventilation Under					2101
Verrottavion Onder					2109

				By-law.
Floors Classified for Fire Rating				604
Tions of the time to the time time time time time time time tim				Table 604 (B)
Floors in Shops for Sale of Good	ls			2822
Floors Near Boilers or Furnaces				2325, 2333
Floors Near Fuel Stoves				2325
Floors Under Gas and Electric S	Stoves			2113
Flues				2301-2335
Flues for Fuel Bath-heaters				2313
Flues for Gas Stoves and Gas App	pliances			2311-2312
Flues for Smoke not to Discharg	ge into	Street		2308
Flues Near Combustible Material				2309, 2331
Footings, Definition				103
Footings to Buildings				1903-1905
Footpath Deposits (Act, s. 377)				
Foundation, Definition				103
Foundation, Excavation Depth				1801
Foundation Tests				1901
				1801-1804, 1901-1905
Foundations, Loading on				1901
Fowlhouses				2838
Framed Fire Resisting Constructi	ion			401
Framed Fire Resisting Construction	on, Heig	ht Rest	tric-	
tions				504 (a)
Frontages, Definition				103
Frontage to Corner Sites				201 (1) (b)
Frontage to Sites				201-210
Frontages to Two Streets for Hei		triction	s	502 (3), (4)
Furnaces, Construction Near				2325, 2333, 2334
				2020, 2000, 2001
Galleries				0107
Galleries				2107 1424
Galleries Galvanised Sheets				2107 1424 901-904
Galleries Galvanised Sheets Gangways for Uniting Buildings	 VII Oce	 cupancy	 y	2107 1424 901-904
Galleries Galvanised Sheets Gangways for Uniting Buildings Garage, Other than Repair, Class	 VII Oce	 cupancy ner Cla	 y sses	2107 1424 901-904
Galleries Galvanised Sheets Gangways for Uniting Buildings Garage, Other than Repair, Class	VII Oct	 cupancy ner Cla	 y sses	2107 1424 901-904 301 (g) 2028, 2048, 2050, 2510, 2834
Galleries Galvanised Sheets Gangways for Uniting Buildings Garage, Other than Repair, Class Garages Attached to Buildings	VII Octor	cupancy ner Cla 205,	 y sse s 909,	2107 1424 901-904 301 (g) 2028, 2048, 2050, 2510, 2834 204
Galleries Galvanised Sheets Gangways for Uniting Buildings Garage, Other than Repair, Class Garages Attached to Buildings Garages, Space for	VII Octor	cupancy er Cla 205,	 y sse s 909,	2107 1424 901-904 301 (g) 2028, 2048, 2050, 2510, 2834 204
Galleries	VII Octor	cupancy er Cla 205,	 y sse s 909,	2107 1424 901-904 301 (g) 2028, 2048, 2050, 2510, 2834 204 2312, 2313 3001
Galleries	 VII Oct of Oth	cupancy er Cla 205, 	 y sses 909, 	2107 1424 901-904 301 (g) 2028, 2048, 2050, 2510, 2834 204 2312, 2313 3001 2113
Galleries	 VII Octor Oth	cupancy ner Cla 205, 	y sses 909, 	2107 1424 901-904 301 (g) 2028, 2048, 2050, 2510, 2834 204 2312, 2313 3001 2113
Galleries	 VII Octor Oth	cupancy ner Cla 205, 	y sses 909, 	2107 1424 901-904 301 (g) 2028, 2048, 2050, 2510, 2834 204 2312, 2313 3001 2113 2311
Galleries Galvanised Sheets Gangways for Uniting Buildings Garage, Other than Repair, Class Garages Attached to Buildings Garages, Space for Gas Appliances, Flues for Gas Installations Gas Stove, Floor Under Gas Stoves, Hoods and Flues Gates Abutting on Streets	VII Occord Oth	cupancy ner Cla 205, 	y sses 909, 	2107 1424 901-904 301 (g) 2028, 2048, 2050, 2510, 2834 204 2312, 2313 3001 2113 2311
Galleries	VII Occord Oth	eupaneg er Cla 205, 	 y .sses 909, 	2107 1424 901-904 301 (g) 2028, 2048, 2050, 2510, 2834 204 2312, 2313 3001 2113 2311 1309
Galleries	VII Occord Oth	eupancy er Cla 205, 	y sses 909, 	2107 1424 901-904 301 (g) 2028, 2048, 2050, 2510, 2834 204 2312, 2313 3001 2113 2311 1309
Galleries	VII Occord Oth	eupancy er Cla 205, 	y sses 909, 	2107 1424 901-904 301 (g) 2028, 2048, 2050, 2510, 2834 204 2312, 2313 3001 2113 2311 1309 103 215 213 213
Galleries	VII Occord Oth	eupancy er Cla 205, 	y y 909, 	2107 1424 901-904 301 (g) 2028, 2048, 2050, 2510, 2834 204 2312, 2313 3001 2113 2311 1309 103 215 213
Galleries	VII Occ of Oth	cupancy er Cla 205,	y	2107 1424 901-904 301 (g) 2028, 2048, 2050, 2510, 2834 204 2312, 2313 3001 2113 2311 1309 103 215 213 213
Galleries	VII Occ of Oth	cupancy er Cla 205,	y sses 909,	2107 1424 901-904 301 (g) 2028, 2048, 2050, 2510, 2834 204 2312, 2313 3001 2113 2311 1309 103 215 213 213 214 610 704
Galleries	VII Occord Oth	cupancy er Cla 205,	y y 909, 	2107 1424 901-904 301 (g) 2028, 2048, 2050, 2510, 2834 204 2312, 2313 3001 2113 2311 1309 103 215 213 213 214 610
Galleries	VII Occord Oth	cupancy er Cla 205,	909, 	2107 1424 901-904 301 (g) 2028, 2048, 2050, 2510, 2834 204 2312, 2313 3001 2113 2311 1309 103 215 213 213 214 610 704 3003 702
Galleries	VII Occord Oth	cupancy er Cla 205,	y .sses 909, 	2107 1424 901-904 301 (g) 2028, 2048, 2050, 2510, 2834 204 2312, 2313 3001 2113 2311 1309 103 215 213 213 214 610 704 3003
Galleries	VII Occord Oth	cupancy er Cla 205,	y sses 909, 	2107 1424 901-904 301 (g) 2028, 2048, 2050, 2510, 2834 204 2312, 2313 3001 2113 2311 1309 103 215 213 213 214 610 704 3003 702 609 (f) 610
Galleries	VII Occord Oth	cupancy er Cla 205,	y sses 909,	2107 1424 901-904 301 (g) 2028, 2048, 2050, 2510, 2834 204 2312, 2313 3001 2113 2311 1309 103 215 213 213 214 610 704 3003 702 609 (f) 610 609 (f), 706
Galleries	VII Octor Other	cupancy er Cla 205,	y sses 909, 	2107 1424 901-904 301 (g) 2028, 2048, 2050, 2510, 2834 204 2312, 2313 3001 2113 2311 1309 103 215 213 213 214 610 704 3003 702 609 (f) 610 609 (f), 706 610
Galleries	VII Octor Other	cupancy er Cla 205,	y sses 909,	2107 1424 901-904 301 (g) 2028, 2048, 2050, 2510, 2834 204 2312, 2313 3001 2113 2311 1309 103 215 213 213 214 610 704 3003 702 609 (f) 610 609 (f), 706 610 707
Galleries	VII Octor Oth	cupancy er Cla 205,	yyy	2107 1424 901-904 301 (g) 2028, 2048, 2050, 2510, 2834 204 2312, 2313 3001 2113 2311 1309 103 215 213 213 214 610 704 3003 702 609 (f) 610 609 (f), 706 610

		By-law.
Ground Storey, Definition		103
COLUMN TO THE STATE OF THE STAT		2209
C		1406, 602 (b)
The late below Document Definition		103
Habitable Rooms, Light and Ventilation		1201 (a)
Handrails to Stairs		815 (e)
Hanger, Class VII Occupancy		301 (g)
Headroom Above and Beneath Mezzanine Floors		2107
Headroom to Stairs		815 (c)
		2303
- ,		103
		502
Height of Buildings, see Building Height Restriction	ıs	501-506
	•••	2315
	• • •	827
	• • • •	2051
	• • •	1302, 1309
	• • •	1103-1117
		1610
		3009
		103
	• • • •	1417
	• • • •	2026, 2037
	•••	2016
		2032
The state of the s		2003
		2311
-		2054, 2057-2058
		301 (i)
	• • • •	3014
		301 (c)
		301 (f)
		1203
		3013
=		1505
•		103
~		2060, 2061
= '		103
		2842-2848
		114
	• • • •	114
Information to Accompany Permit to Pull Down	or	
	••••	115
Inspection of Foundation Excavations		1802
	• • • •	301 (i)
		906
Inter-departmental Co-operation		105
		2037-2043
Internal Bearing Walls Classified for Fire Rating		604
		Table 604A
Internal Non-bearing Walls Classified for Fire Ratir	ng	604
		Table 604A
		2044
		2304
		2838
		2824
Kitchens in Class I, II, IV Occupancy		2801

		By-law.
Kitchens in Class III Occupancy		2815
Kitchens in Class III Occupancy, Light	and Ventila	
tion		1202
Land Liable to Flooding		1701
Land Without Proper Drainage		1703
Lapsing of License		121
Laundries, Classes I, II and IV Occupand		2804
Laundries, Light and Ventilation, Class		II,
IV Occupancy		1201 (a)
Laundries, Size and Height		1112
Laundry Accommodation in Classes I, I	I, IV Occi	1-
pancy		2833
Laundry Area and Distance from Dwellin	g	1111, 2833
Laundry Floors		2111
Laundry Walls		2028
Length of Wall, Definition		103
Library, Class IX Occupancy		301 (i)
Lifts and Lift Shafts		3003
Lift Enclosures Classified for Fire Ratin	g	604
		Table 604A
Lift Shafts, Doors		706
Light and Ventilation:		1201-1232
Basements		1216
Common Dining Rooms, Class III		1202
Exemptions		1220
Factories		1208
Habitable Rooms and Laundries, Class	ses I, II, I	II
and IV Occupancy		1201 (a)
Hotel Bars		1206
Kitchens, Class III Occupancy		1202
Offices, Class V Occupancy		1204
Public Buildings		1209
Shops, Class VI Occupancy		1205
Sleepouts		1203
Warehouses		1207
Water Closets, Urinals, Slop Sinks		1213
Light Courts		1226-1232
Light Court Openings		707
Lighting of Corridors		1215
		401
Light weight construction		1408
Lime Mortar		1412 (i)
Lime Mortar in 1-storey Buildings		2019
Limitation of Floor Area in Type 3, 4 or		
4		
Timing of TY7-11s and Callings		911
Timtala		2507-2509, 2827
Lintels		2011
Lintels, Classified for Fire Rating		605
Lintels over Fireplaces	••••	2307
Lintels over Recesses and Openings		2029
Liquid Fuel Storage		2842-2848
Live Load, Definition		103
Live Load, Reductions		1506
Live Loads for Design		1504
Loading Docks		833
Loading Notice Plate		109, 1502
Loading on Building During Construction	n	1509

					By-law.
Loading on Foundations					1901
Loads for Design					1501-1513
Locality Plan to Accompany	Drawii	ngs			114 (b)
Lodging House, see Residenti			Class	III	
Occupancy					301 (c)
Special Requirements					2813-2815
Maintenance of Exits					827
Market, Class VI Occupancy					301 (f)
Masonry, Definition					103
Masonry Cross Walls, Fire Wa	lls, etc				2037-2039
Masonry Panel Walls					2036
Masonry Veneer Construction					2601-2611
Masonry Walls					2001-2062
Materials for Construction:					1401-1428
Asbestos Cement					1426
Bolts and Nuts					1419
Bricks				•	832
Cast Iron		•			1420
Cast Stone				••••	1405
Castings			,	•	1421
Cement					1407
Cement Mortar					1412 (3)
Chimneys, Fireplaces, Flues,	etc				2301
Coarse Aggregate for Cond	erete				1410
Composition Mortar					1412 (2)
Concrete					1413
Concrete, Pre-cast Units					1404
Electrodes and Electric Arc					1422
Fire resistance Rating, requ	iiremei	nts for	·		602
Fire Resistance, Rating of					604
Fire Resistance Testing					601
Galvanised Sheets					1424
Hollow Blocks					1406
Lime					1408
Lime Mortar					1412 (1)
Old or Second-hand Materia	1				1401 (2)
Ready Mixed Concrete					141 4
Reinforced Concrete					1415
Rivets					1418
Roofing Tiles				• · · •	1425
Sand and Fine Aggregate					1409
Sand Cement Bricks					1404
Steel					146, 1417
Storage During Work					1609
Testing					601
Timber					1423
Water for Mortar and Con-	crete				1411
Weight of for Design					1507
Working Stresses				••	1427
Maximum Building Height				••	501-506
Mechanical Ventilation (see I				on)	1201-1232
Mechanical Ventilation Instal					
					1221-1225
Metal Construction, Unprotect					401
Metropolitan Region Definition					103
		****			103
Mezzanine Floors				•	406,2107

	By-law.
Minimum Number of Rooms, Class I, II and I	
Occupancy	•
Minimum Height of Rooms	
Minimum Size of Rooms	
Mixed Construction	
Motion Picture Film Storage and Manufacture	
Motor Garages to Buildings	
New Building, Definition	-
Nitro-cellulose Product, Storage	
Non-bearing Wall, Definition	
Notice, Method of Serving	
Notice to Owner or Builder re Breaches of Regula- tions	40#
Obstantians Description	4040
Occupancies, Information Required for Building	
Application	444 (45 (5
Occupancy Changed	0104 (0)
Occupancy, Classification of Buildings	004 000
Occupancy, Separation of all Classes	000 700
Office and Dwelling, Class IV Occupancy	001 (4)
Office Buildings, Class V Occupacy	001 ()
Offices (Class V), Room Heights	1105
Offices, Light and Ventilation	1004
Open Space for Dwellings Attached to other	
Buildings	. 209
Open Space Requirements (see Coverage)	. 204-210
Openings in Floors	. 2110
Openings in Party Structures	701, 702
Abutting on Adjoining Land	. 707
Abutting on Common Light Courts	. 707
Connecting Dwelling and Business	710
In Fire Walls	703
In Lift Shafts	706
In Walls of Fire Isolated Stairs	704
Near External Stairs	705
Within 20 feet of Other Openings	707
Openings in External Walls	707
Openings in Walls	2028, 2039
Openings, Maximum Area with Fire Doors	609 (e)
Openings, Maximum Area with Fire Windows	609 (c)
Openings, Stopping up	903
Ordinary Construction, Type 3	401 (5)
Orphanage, Class IX Occupancy	301 (2)
Outbuildings, Class X Occupancy	301 (j)
Outbuildings	2830-2841
Aviaries	2837
Conservatories	2837
Construction	2830-2841
Distance from Street Boundary	2841
Distance from Dwellings	2511, 2830-2839
Fowlhouses	2838-2841
Garages	2834, 2841
Kennels	2838
Laundries to Dwellings	2833
Motor Garages to Classes I, II, III	2834
Shade Houses	2837
Sheds	2832
Stables	2831, 2841

							- ,
Outbuildings—con	tinued						By-law.
Washhouses	****	• • • •		,			2833
Water Closets		• • • •	••••		••••		2836
-					• • • •		2832
Ovens, etc., Const				• • • • •	••••	• • • • •	2326, 2333, 2334
Owner, Definition							103
Owner's Consent				Building	•		114 (1) (e)
Application Panel Wall, Defin	 vition		• • • • • • • • • • • • • • • • • • • •		••••		103
						••••	2036
Panel Walls Class		 Or Fire	 o Doi	ina		••••	604
railei Walls Class	inieu i	01 1.11	e Iva	uiig			Table 604A
Parapet, Definition	n						103
Parapet, Damp Pr							2053, 2056
Parapet to Flat I							2209
Parapets							2048-2053
Partition, Definiti							103
Partition Walls,							2045
Partitioning of I							2047
Partitions Classifi							604
T di vivionio Gidoonia					••••		Table 604A
Partitions, Constr	uction						2047
Partitions, Load A							1508
Party Structure,							103
Taily Strattain,		.011		••••			
Party Structures	for Se	paratio	on of	Flats-			905
Occupancies fo		-				IX	
			-, .				907
Occupancies in	Build	ings					908
Party Wall, Defin	nition						103
Party Structures,	Open	ings					701, 702
Party Wall Para	pets						2049
Party Walls							2019-2036
Party Walls, Clas		esiden [.]	tial F	lats			2049
Party Walls, Cut					st		2310
Party Walls, Fire							604
							Table 604A
Pavement Lights							1217, 1308
Pedestal Pans in		ngs of	Class	II Occi	ipanc;	y	1902
Penalties and En	forcem	ent of	Reg	ulations			
Penalties							3303
Serving of Not	ices						107
Permit in Writi	ng Re	quired	Bet	fore Cor	nmen	cing	
Work							117
Petrol Selling Sta	ation, (Class V	/I O	cupancy			301 (f)
Piers Adding to	Wall T	'hickne	ess				2021
Pile Foundations							1902
Pillar Verandahs				ngerous			1310
Pipes for Steam	and \$	Smoke					2308
Pipes Projecting	Over \$	Streets	· · · · ·				1307
Pitched Roofs in	Type 1	and 2	Con	struction	ı		2202
Plans, etc., to be	Retain	ed by	Surve	yor for i	Record	d	116
Plans of Building	gs may	be I	nspec	ted with	n Owr	ier's	
Consent							112
Plans Required f	or Pre	limina	иу Р	roposals			121
Plastic Roofing							2002,2203, 2507
Plot Ratio, Defin	ition						103
Plot Ratios							204, 205, 502
							Table 205 (B)

					By-law.
Plans Required with Application	n for	Permit	;		114, 115
					106
Powers of Surveyor					106
Precast Concrete for Encasem	ent o	f Steel			602 (e)
Precast Concrete Fireproofing					602 (e)
					Table 604C
Precast Concrete Units					2405
Precast Plaster Slabwalls					2513
Precautions During Constructi	on an	d Pulli	ng	Down	1601-1609
Preliminary Plans of Building	Prop	osals			121
Professional Chambers, Class	V Occ	upancy			301 (e)
Projections and False Ceilings	in Ro	oms, e	t c .		1116
Projections Beyond the Street	Align	ment—			1301-1309
Cat Heads					1306
Plinths				•	1302 (b)
Gates, etc., Abutting on St	reet				1309
Limits of Projection					1303
Minimum Height Above Pav	ement	;			1302
Mouldings					2818 (4)
Pavement Lights					1308
- · · · · · · · · · · · · · · · · · · ·				•	1905
Projections to be Fire Resis	ting				1301
Service Pipes					1307
Shop Fronts				•	2818
Timber Window Shutters					1305
Windows and Balconies				•	1304
Parking Spaces—					
Dwellings					204
Flats					205 (l) (h), (i)
Projection of Adjacent Proper					1605
Protection Against Fire of Bear					2206
Protection of Columns from In					603
Protection of Public During C					1602
Protection of Workmen					1603
Provisional Approvals					121
Public Buildings					2826
Public Buildings, Class IX O					301 (i)
Public Buildings, Light and					1209
Public Buildings, Room Heig					1110
Pulling Down of Buildings					115
Pylon Definition					103
Qualified Engineers, Definition					103
					213
Railing Enclosing Flat Roof					2209
Ramps					823, 824
Rear Access to Shops					212
Rear Courts					212
Recesses in Concrete Walls					2035, 2043
Recesses in Walls					2029, 2039 (c)
Re-erection of Buildings					3102
Re-erection of Removed Build	lings				2511
Refrigerators, etc., Exits					832
Reinforced Brick Masonry					2408-2413
					1415
			····		
Reinforced Concrete Beams Cla	assifie	a for Fi	re F	tating	604
					Table 604C

			By-law.
Reinforced Concrete Columns Clas	ssified for	Fire	23-104.
Rating		••••	604
			Table 604C
Reinforced Concrete, Definition		••••	103
Reinforced Concrete, Design and	d Constr	uction	
(Part 26)—			
Anchorage of Reinforcement		****	2406
General Requirements		••••	2402
Reinforcement of Hydraulic Wor		••••	2407
Variations from S.A.A. Codes			2405
Working Stresses			2404
Reinforced Concrete, Drawings ar Required with Application	id Caicui	ations	114 (1) (d), 2403
Reinforced Concrete Panel Walls			2036 (2)
Reinforced Concrete Structural Desi			1503 (a)
Reinforced Concrete Veneer Constru	_		2601-2611
Reinforced Concrete Walls			2034-2035, 2040-2043
Reinforcement in Concrete Walls			2040-2042
Removal of Building, Information for			115
Removal of Water from Excavations			1804
Repair. Definition			103
Repair to Buildings			3101-3104
Residential Building, Bathrooms and		es	2802-2804
Residential Building, Subdivision			906
Residential Buildings, Cavity Walls			2028
Residential Buildings, Class III Occ	cupancy S	Special	
Class Requirements			2813-2815
Residential Buildings, Class III, F	Room Size	e and	
Height			1102, 1103
Residential Flats, Class II Occupan	юу	••••	1101 (2)
Floors		••••	2802
Minimum Accommodation	••••		1101, 2807
Restoration of Buildings		••••	3101
Restriction on Building Heights		••••	501-506
Retaining Wall, Definition			103
Retaining Walls, Required for Pern		xcava-	1000
tions		••••	1803
Retaining Walls, Seepage from	••••	••••	1705
Revolving Doors			830
Rivets		••••	1418
Roadway, Definition	••••	••••	103
Roof Structures	••••	••••	405, 2010
Roof Covering			2203
Access			2207
Drainage		••••	2201
Protection	• • • • • • • • • • • • • • • • • • • •	••••	2209
Structure		••••	2205
Roof Covering, Load on	Tiffoot	••••	1513
Roof Trusses, Long Span Temperatu		••••	1512
Roofing Tiles			1425
Roofs and Roof Structures	••••	••••	2201-2208
Roofs, Fire Rating	••••	••••	604
Deefe Fine Designing			Table 604B
Roofs, Fire Resisting	••••		2202
Pitched	••••		2202
Timber in Fire Resisting			2202
Type 1 Construction	••••		2203 (1)
Type 2 Construction			2203 (2)

						By-law.
Room Sizes and Height						1101-1117
Minimum Number, Cl	ass I,	II, and	I IV C	ocupai	ncy	1101, 2805-2806
						1102-1112
Rooms, Minimum Heigh Basements						1113
Basements Bathrooms and Water	Closet			••••		1111
Factories, Class VII						1109
Laundries						1112
Office Buildings, Clas						1105
						1110
Residential Class I, II						1102-1103
Shops, Class VI Occu	pancy					1106
Sleepouts						1104
Warehouses						1107
Rounding Angles in Chi	mneys					2319
S.A.A. Code or Specifica						103
Sale Room, Class VI Occ	eupanc	y				301 (f)
Sand and Fine Aggrega	te					1409
Sand Cement Bricks						1404
Sand Lime Bricks						1403
Sanitary Accommodation	n in B	uilding	:S			
Class III						2813
Classes V, VI, VII, V	III					2901
Class IX						2826
Construction of Water	r Close	ts and	l Urina	als		2836
Floors in Convenience						2111
General Provisions fo	ı Con	venien	ces			2836
Houses and Flats						2803
Sanitation						3013
Scaffolding						1604
Scaffolding Regulations,						105
						1401 (2)
Seepage from Retaining						1705
Separation of Flats Separation of Occupant	ios in			••••	••••	905
Separation of Types of (iuiiig		••••	907-910 910
Service Pipes Projecting				• • • •	,	1307
Service Station, Class VI				••••		301 (f)
Services and Equipmen						
Electrical Installations			_			3001-3015
						3002 3004
Escalators Fire Alarm						3011
Fire Extinguishers						3010
Fire Services						3005-3012
Gas Installations						3001
Hot Water						3014
Lifts and Lift Shafts						3003
Mechanical Ventilatio						1221-1225
Sewerage						3013
Sprinkler Installation						3012
Serving of Notices						107
Set Back Line Definition						103
		••••			• • • • • • • • • • • • • • • • • • • •	100
Sewerage in Buildings— Sewered Areas						2012
Sewered Areas Unsewered Areas						3013 3013
Shade Houses						2837
CIIMAC IIOUSES		••••			••••	2001

					By-law.
Shaft Enclosures Classified for	Fire F	Rating			604
					Table 604A
Sheds and Workshops					2832
Shop—Minimum Frontage					1107
Shop and Dwelling, Class IV	Occup	ancy			301 (d)
Shop Area Limitation					911
Shopfront					2818
Shopfront, Definition					103
Shopfronts, Openings					2029, 2823
Shopfronts Abutting on Exits					2821
Shopfronts					2818
Shops, Class VI Occupancy					301 (f) 2818-2824
Shops, Light and Ventilation					1205
Shops, Rear Access					212
Shops, Room Heights					•
Shoring of Buildings During	Alterat	tions			1608
Showcases and Mirrors					2819
Shutters for Fire Protection		• • • •			611
Shutters Projecting Over Street	ets	••••			1305
Single Unit Flats				••••	2808
Site Definition		••••			103
Site Requirements—					
Buildings of Class I, IA, II a	and III	Occu	pancy		203-206, 213
GR Zones					213
GR Duplex					213
GR Quadruplex					213
Shops Class I and VI Occupa	ncies				209
Sites Not Rectangular in Sha	pe				201
Skylights, Glazing					709
Skylights, Maximum Area					610 (4)
Skating Rink, Class IX Occup	pancy				301 (i) (b)
Sleepouts					1104, 1203
Size and Height					1104
Slump Test for Consistency o	f Cond	crete			1413 (1) (c)
Smoke Pipes and Flues					2308

Smoke Prevention	 Mataria				2314
Soffits of Stairs, Permissible N					607
Soil Unit Pressures for Footi	-				1901
Solid Fuel Burning Open Fires					2327
Special Class Requirements					2801-2828
Specification of Materials to Application					114 (1) (c)
Sprinklered Building Definitio					103
Sprinkler Installations					3012
Sprinkler System, Definition					103
Square, Definition					103
Stables					2831
Stadium, Class IX Occupancy					301 (i)
Stair Enclosures Classified for					604
Committee Classifica 101	1110 1			را 	Table 604A
Stairs (see Egress from Building	gs)—			_	word ours
Construction					815
Door Fastenings					826
Doorways					829
Enclosing Walls to Non-fire					607
Exterior	-150120				822
	••••				V

Stairs (see Egress from	Buildi	ngs)—	contin	ued.		By-law.
Exterior Balustrades						2812
Fire-isolated						819, 820
Fire-isolated—Electric	al Serv	ices N	OT Pe	ermitte	d	821
Guards and Handrails						815 (e)
Headroom						815 (c)
Interior						818
Landings						815 (d)
Lining Spandrils and						607
Materials						607
Number of Treads						815 (b)
Residential Flats						2811
Space Under						817
			••••			815 (b)
****		••••	••••			812, 816
		••••	••••			815 (a)
		••••		·		
Stairs, Permissible Mat						607
Stallboards Under Shop				••••		2820
Standards, British and			****	••••	••••	Appendix.
Steam Pipes	••••	• • • • •				2308, 2309
Steel		••••				1416, 1417
Steel Beams Encasings (Classifie	ed for	Fire F	l ating		604
						Table 604C
Steel Column Encasings	Classif	ied for	Fire	${f R}$ ating		604
						Table 604C
Steel Members, Drawing			ations	Requi	red	
for Application Permi						114 (i) (d), 2403
Stock Exchange, Class V	7 Occu	pancy				301 (e)
Stone Facings to Walls					•	2008
Stonework						1428 (1) (f)
Storage Building, Class	VII	Occupa	ncy			301 (g)
Storage of Infiammable	Liquid	ls				2842-2848
Nitro Cellulose Produ	cts					2845-2848
Storage Yards and Fire						3008
Storey, Definition					••••	103
Storey in Roof						2204
			••••			2010, 2201
~ * *****						2801
Street Alignment, Defin			••••			103
						103
Street, Width of				••••		501
Strong Rooms, Means of					••••	
Structural Steel Design	_ •	-				832
				 Danie 15		1503 (b)
Structural Steel Design a		istruc	rion (1	eart 15	,	0404
General Requirement	S	• • • • • • • • • • • • • • • • • • • •		• • • • •		2401
Structural Wall Piers		••••	• • • •			2027
Structures Above Roof						2010, 2205
Subdivision of Residentia	ıl and l	Institu	tional	Buildi	ngs	906
Sub Floor Ventilation						2109
Subsoil Drainage						1703
Surveyor, Definition		••••				103
Surveyor, Powers				••••		106
Swimming Pools						202, 2828
Tanks and Roofs						2206
Terra Cotta Blocks						1406, 1428 (1) (h)
Terra Cotta Facings to V	Walls					2008
Tests for Supporting C	apacity	of F	ounda	tions		1901
Tests for Concrete Speci						1413 (1) (c), (d) 142

						By-law.
Tests of Materials Requir	ed by	SAA (Codes			1429
Tests of Materials for Fi						601
Tests on Buildings						2414
Theatre, Class IX Occupa	ancy					301 (i)
Thickness of 4 in. in Lie	u of 4	l} in.	for W	alls		2005
Thickness of Chimney F	lues					2317
Thickness of Partition V	Valls					2045
Thickness of Walls						2019-2062
Thickening of Walls						2060, 2061
Ties for Wall Facings						2008
Tile Facings to Walls						2008
Tiling on Buildings						2008
Timber						1423
Timber Buildings and	Cons	tructio	on (S	ee W	ood	
Framed Construction)						2501-2512
Veneer Construction						2601-2611
Timber Design						1503 (d)
Timber Floors						2105
Timber for Stairs						607
Timber in Fire-resisting	Roofs					2202
Timber in Floors of Fire	e-resis	ting C	onstru	iction		2106
Timber Near Chimneys						2322
Timber Roof Constructio	n (see	Timbe	er Con	structi	on)	2208
Timber Sizes in Buildin						2512
Timber Yards and Fire	Service	•				3008
Topmost Storey, Definiti						103
Treatment of Ground E						1703
Trimming Members for	Open	ing i	n Floo	ors		2119
						401-406
Types of Construction to	o be S	epara	ted			910
U Factor Definition						103
Underpinning of Adjacen	nt Proj	perty				1605
Underpinning of Walls						2017
Uniting of Buildings						901-904
Unprotected Metal Cons	tructio	on, Ty	pe 4			401
Unsewered Areas						3013
Urinals						2836
Variations of Approved	Plans	not I	Permit	ted		120
Vehicles not to Back in	ito Str	eets				833
Veneer Construction-						2601-2503
Base Structures						2607
Distance from Bounda	ries					2610
Fixings for Pipes						2608
Internal Linings						2611
Limitation						2601, 2602
Outer Walls						2606
Timber Framework						2603, 2604
Wall Construction						2603, 2606
Wall Thickness and	D i men					26 09
Ventilation Beneath Flo	ors					2109
Ventilation of Base Stru	ctures					2109
Ventilation of Light Co						1230
Ventilation see Light a						1201-1232
Verandah, Enclosure						1201
Vertical Damp Course						2057, 2058
Vertical Separation of C	Openin	gs				708

					By-law.
Walls					Part 20
4 in. thick in lieu of 4½ in.					2005
Additional Storey					2062
Additional Thickness by Plen					2021
Bearing Wall, Definition of					103
*** 11					2012, 2019
					2025
Buildings of One Storey in			and	VIII	
					2024
Chases					2030, 2035, 2043
Classified for Fire Resistance	Ratin	ıg			604
Concrete Walls					2033-2035
					2036 (2) 2040-2043
Corbelling			• • • •		2013
					103
Cross Walls					2037-2043
Cupboard Walls	••••				2046
					2054-2058
					103
Designed Walls					2031
End Cover to Structural Me	mbers				2006
Expansion Joints		••••			2007
External Bearing and Party		• • • •			2017-2036
External Non-bearing Walls					2036
External Wall, Definition of					103
Facings					2008
Feature Walls					2002
Fire Wall, Definition of					103
Fire Walls					2037-2043
Fire Resistance Ratings					604
Fulfilling more than One Fu	nction				2004
Height During Construction					1610
Hollow Concrete Block Walls					2032-2033
Hollow Walls					2026-2028
Houses and Flats					2028
Increasing Thickness					2060, 2061
Internal Bearing Walls					2037-2043
Internal Non-bearing Walls					2044
Laundry					2028
Lift Shaft Walls					3003
Lime Mortar in One Storey	Buildi	ings			2019
Non-Bearing Wall, Definition					103
Panel Wall, Definition					103
Panel Walls					2036
					2048-2053
Partition Walls, Definition	of				103
Partition Wall, Construction	1				2045
Partitions, Thickness					2047
Party Wall, Definition of					103
Precast Plaster Slab					2513
Recesses and Openings					2029, 2039 (c)
Reconstruction					3103
Reductions in Thickness					2022
Reinforced Brick Masonry					2413
Retaining Wall, Definition of					103
Residential Flats					2810
Structural Piers					2027
Thickness, Height Ratio					2023, 2039 (b)

				By-law.
Walls— $continued$.				
Thickness in Relation to Storey H	leight			2023
Thickness of External and Bearing				2020
Timber Buildings				2503-2512
Types 1, 2 and 3 Construction				2001
Veneer Construction				2601, 2610
Wood and Brick Feature Walls				2002
Warehouse and Dwelling, Class IV	-	-		301 (d)
Warehouse Area Limitation				911, 912
Warehouses, Class VII Occupancy				301 (g)
Warehouses, Light and Ventilation				1207
Minimum Height of Rooms	• • • •	• • • •		1115 (a)
Washbasins, in Class III		••••		2813
Washbasins in Hotels				2814
Washhouses				2833
Class I, II and IV				2804
Floors				2111
Size and Height				1112
Walls				2028, 2804
Water Closets				1111, 1213, 2803, 2836
Water Closets, Floors				2111
Water Closets, Size and Height				1111
Water for Mortar and Concrete				1411
Water Supply Regulations, Complia				105
Water to be Removed from Excava				1804
Weight of Materials for Design				1507
TTT 1.7' Y714 7		••••	••••	1422
TTT: JAIL of Theoreticas		• • • • • • • • • • • • • • • • • • • •	••••	201-209
TTT: 741 - C T '-1-4 Com she			• • • • •	
TTT: 341 - + C CA4-				1228
Width of Streets Wind Loading				501
TTT 1 TO 11.41				1510
Windows, Fire Resisting				610
Windows in Party Structures				702
Windows Projecting Over Streets				1304
Wood-framed Construction—				2501-2513
Buildings to be in One Occupancy				2502
Construction				2503-2513
Damp Course				2505
Height				505
Distance from Boundary				2510
Outbuildings, Distance from Dwe				2829
Removal and Re-erection				2511
Sizes of Materials				2512
Veneer Construction				2601-2611
Vermin Plate				2506
777-11 Commonitor on			••••	2507-2509, 2512, 2513
Wood-framed Construction, Type 5				401 (5)
Working Stresses for Different Mat	 ລາສຸດໄດ			
_			• ••	1428
Workmanship		••••		3301
Workshops Other than Factories	••••			2832