

# **Electoral (Ballot Paper Forms) Regulations 1990**

Compare between:

[13 Aug 2004, 01-a0-04] and [22 Nov 2008, 01-b0-05]



Reprinted under the Reprints Act 1984 as at 13 August 2004

Western Australia

Electoral Act 1907

## **Electoral (Ballot Paper Forms) Regulations 1990**

## 1. Citation

These regulations may be cited as the *Electoral (Ballot Paper Forms) Regulations 1990*<sup>1</sup>.

## 2. Form of ballot papers

- (1) Ballot papers for elections shall be in the appropriate form set out in Schedule 1.
- (2) The forms in Schedule 1 replace the forms set out in Schedule 3 to the Act.

Compare 13 Aug 2004 [01-a0-04] / 22 Nov 2008 [01-b0-05] Published on www.legislation.wa.gov.au

## Schedule 1

[Regulation 2]

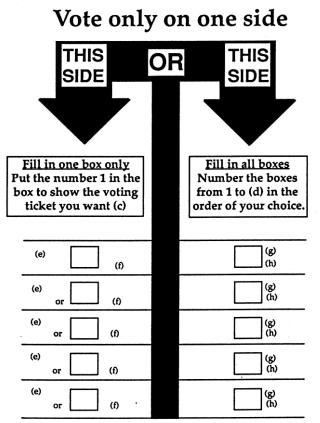
#### BALLOT PAPERS

Form A: Ballot paper for an election in a region if there are 3 or more candidates and no groups, and one or more voting tickets are registered.

Western Australia

Election of (a) members of the Legislative Council

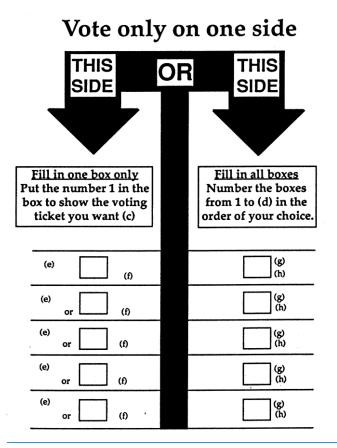
(b)



page 2

Compare 13 Aug 2004 [01-a0-04] / 22 Nov 2008 [01-b0-05] Published on www.legislation.wa.gov.au

Ballot Paper



- (a) Insert the number of members to be elected.
- (b) Insert the name of the region.
- (c) If there is only one voting ticket registered in relation to the election substitute the following instruction —

"Put the number 1 in the box to choose the voting ticket of the candidate."

- (d) Insert the number of candidates.
- (e) If there is a voting ticket square for the candidate, insert name of political party, or composite name of political parties, or "Independent", if to be printed.
- (f) Print voting ticket square if a voting ticket is registered by or on behalf of the candidate.
- (g) Insert name of candidate.

Compare 13 Aug 2004 [01-a0-04] / 22 Nov 2008 [01-b0-05] Published on www.legislation.wa.gov.au

(h) Insert name of political party, or composite name of political parties, or "Independent", if to be printed.

page 4

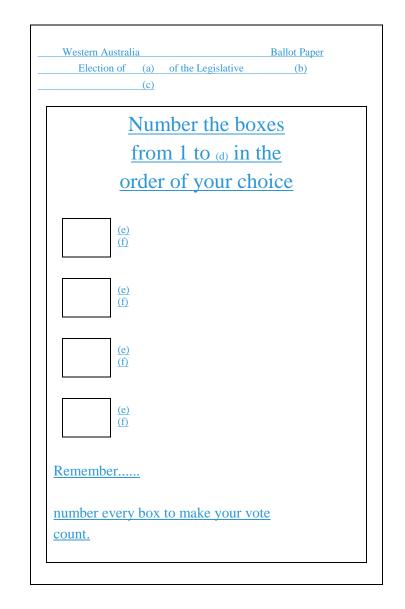
#### FORM B: Ballot paper for

- an election in a district,
- an election in a region if there are no groups and no voting tickets are registered,

if there are 3 or more candidates.

-	from 1	er the l l to <sub>(a)</sub> i f your	n the	;	
(e) (f)					
(e) (f)					
(e) (f)					
(e) (f)					1
Remember.	••••				
number eve count.	ry box to	make you	r vote		

Compare 13 Aug 2004 [01-a0-04] / 22 Nov 2008 [01-b0-05] Published on www.legislation.wa.gov.au



- (a) Insert the number of members to be elected.
- (b) Insert "Assembly" or "Council".
- (c) Insert the name of the district or region.
- (d) Insert the number of candidates.
- (e) Insert name of candidate.

(f) Insert name of political party, or composite name of political parties, or "Independent", if to be printed.

[Form B amended in Gazette 21 Nov 2008 p. 4923.]

Compare 13 Aug 2004 [01-a0-04] / 22 Nov 2008 [01-b0-05] Published on www.legislation.wa.gov.au

## FORM C: Ballot paper for

— an election in a district,

— an election in a region if one member is to be elected, if there are 2 candidates only.

	Western Australia Ballot Paper Election of a member of the Legislative (a)
	Put the number 1 in the box opposite the candidate of your choice
	(c) (d)
	(c) (d)
Rem	ember
	box must be marked with a number 1 to make vote count

page 8

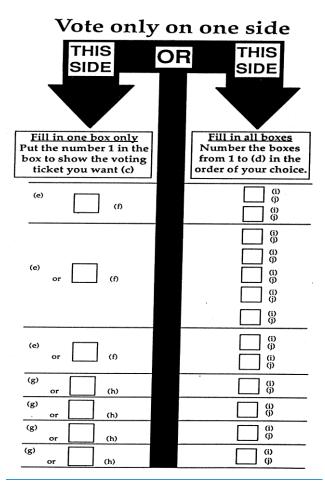
Western Australia Ballot Paper Election of a member of the Legislative (a)	
Put the number 1 in the box opposite the candidate of your choice	
(c) (d)	
(c) (d)	
ember	
box must be marked with a number 1 to make vote count	

- (a) Insert "Assembly" or "Council".
- (b) Insert the name of the district or region.
- (c) Insert name of candidate.
- (d) Insert name of political party, or composite name of political parties, or "Independent", if to be printed.

Compare 13 Aug 2004 [01-a0-04] / 22 Nov 2008 [01-b0-05] Published on www.legislation.wa.gov.au

FORM D: Ballot paper for an election in a region if there are one or more groups and one or more voting tickets are registered. Western Australia **Ballot Paper** Election of (a) members of the Legislative Council (b) Vote only on one side THIS THIS OR SIDE SIDE Fill in all boxes Fill in one box only Put the number 1 in the box to show the voting Number the boxes from 1 to (d) in the ticket you want (c) order of your choice. (i) (j) (e) (f) (i) (j) (i) (j) (i) (j) (e) (i) (j) (f) 01 (i) (j) (i) (j) (i) (j) (e) (f) or (i) (j) (g) (i) (j) (h) or (g) (i) (j) (h) or (g) (i) (j) (h) or (g) (i) (j) (h) o

Compare 13 Aug 2004 [01-a0-04] / 22 Nov 2008 [01-b0-05] Published on www.legislation.wa.gov.au



- (a) Insert the number of members to be elected.
- (b) Insert the name of the region.
- (c) If there is only one voting ticket registered in relation to the election, substitute the following instruction —
  "Put the number 1 in the box to choose the voting ticket of the candidate/group."
- (d) Insert the number of candidates.
- (e) If there is a voting ticket square for the group, insert name of political party, or composite name of political parties, or "Independent", if to be printed.

- (f) Print voting ticket square if a voting ticket is registered by or on behalf of the group.
- (g) If there is a voting ticket square for the candidate insert name of political party, or composite name of political parties, or "Independent", if to be printed.
- (h) Print voting ticket square if a voting ticket is registered by or on behalf of the candidate.
- (i) Insert name of candidate.
- (j) Insert name of political party, or composite name of political parties, or "Independent", if to be printed.

Compare 13 Aug 2004 [01-a0-04] / 22 Nov 2008 [01-b0-05] Published on www.legislation.wa.gov.au

- **Ballot Paper** Western Australia Election of (a) of the Legislative Council (b) Number the boxes from 1 to (c) in the order of your choice (d) (e) (d) (e) (d) (e) (d) (e) Remember.... number every box to make your vote count.
- FORM E: Ballot paper for an election in a region if there are one or more groups, and no voting tickets are registered.

Number the boxes from 1 to (c) in the order of your choice	
(d) (e)	
(d) (e)	
(d) (e)	
(d) (e)	
Remember umber every box to make your vote count	

- (a) Insert the number of members to be elected.
- (b) Insert the name of the region.
- (c) Insert the number of candidates.
- (d) Insert name of candidate.
- (e) Insert name of political party, or composite name of political parties, or "Independent", if to be printed.

Compare 13 Aug 2004 [01-a0-04] / 22 Nov 2008 [01-b0-05] Published on www.legislation.wa.gov.au

[Schedule 1 amended in Gazette 16 Oct 1992 p. 5119-20.]

page 16

#### Notes

1

This reprint-is a compilation-as at 13 August 2004 of the *Electoral (Ballot Paper Forms) Regulations 1990* and includes the amendments made by the other written laws referred to in the following table. The table also contains information about any reprint.

### **Compilation table**

Citation	Gazettal	Commencement
Electoral (Ballot Paper Forms) Regulations 1990	27 Apr 1990 p. 2063-8	20 Jun 1990 (see s. 213(6) of the Act)
Electoral (Ballot Paper Forms) Amendment Regulations 1992	16 Oct 1992 p. 5119-20	4 Dec 1992 (see s. 213(6) of the Act)
<b>Reprint 1: The</b> <i>Electoral</i> ( <i>Ballot Pa</i> ) (includes amendments listed above)	per Forms) Regul	ations 1990 as at 13 Aug 2004
<u>Electoral (Ballot Paper Forms)</u> <u>Amendment Regulations 2008</u>	<u>21 Nov 2008</u> p. 4923	<u>r. 1 and 2: 21 Nov 2008 (see</u> <u>r. 2(a));</u> <u>Regulations other than r. 1 and 2:</u> 22 Nov 2008 (see r. 2(b))

Compare 13 Aug 2004 [01-a0-04] / 22 Nov 2008 [01-b0-05] Published on www.legislation.wa.gov.au