

Road Traffic (Vehicles) Act 2012

Road Traffic (Vehicles) Regulations 2014

Western Australia

Road Traffic (Vehicles) Regulations 2014

Contents

	Part 1 — Preliminary	
1.	Citation	1
2.	Commencement	1
3.	Terms used	1
4.	Use or driving of a vehicle relates to roads	13
5.	Measuring distances between parallel lines	13
6.	Required equipment to be in working order	13
7.	Restored vehicles	13
8.	Diagrams	14
9.	Registered statutory write-offs	14
10.	Freight containers	14
11.	Subsequent offences	14
	Part 2 — Licensing of vehicles	
	Division 1 — Preliminary	
12.	Terms used	16
13.	Counting axles	16
14.	Notification and reconsideration of vehicle	
	licensing decisions	16
	Division 2 — Vehicle licences	
15.	Vehicles required to be licensed	17
16.	Period within renewal period and after the expiry	
	of vehicle licence in which offence under s. 4(2)	
	not committed	17
17.	Prescribed standards and requirements	17
18.	Who can issue certificates of inspection	17
19.	Certain vehicle examiners to display authorisation	
	at inspection stations	18

ct 2016 Version 00-j0-01
Extract from www.slp.wa.gov.au, see that website for further information As at 24 Oct 2016 page i

Contents

20.	Place of vehicle examination	18
	Division 3 — Grant, renewal, transfer and	
	variation of vehicle licences	
21.	Minimum age for application for grant, transfer of	
	vehicle licence	19
22.	Proof of age and identity of applicant for grant,	
	transfer of vehicle licence	19
23.	Proof of ownership	19
24.	Examination for licensing purposes	19
25.	Declaration as to immobiliser	20
26.	Weighbridge record	20
27.	Engine and vehicle identification numbers	21
28.	Form of licence	21
29.	Grant of vehicle licence	21
30.	Renewal of vehicle licence	22
31.	Period of grant or renewal of vehicle licence	23
32.	CEO may vary, grant or renew licences so that	
	they expire on the same day	24
	Division 4 — Classification of vehicle licences	
33.	Classes of vehicle licences	24
34.	Class A vehicle licences	24
35.	Class B vehicle licences	24
36.	Class C vehicle licences	25
37.	Vehicle use to be in accordance with licence	
	conditions	26
38.	Classes of licences for heavy vehicles	26
39.	Conditions imposed as to heavy trailers hauled	30
40.	Certain heavy vehicle licences to be endorsed	
	"seasonal"	31
41.	Vehicle use to be in accordance with licence	31
42.	Vehicle licence to be carried, produced in certain	
	cases	32
	Division 5 — Permits for unlicensed vehicles	
43.	Term used: permit	32
44.	Application for permit	32
45.	Grant of permit	33
46.	Vehicle use to be in accordance with permit	34
47.	Display of signs	34

Contents

	Division 6 — Miscellaneous	
48.	Duplicate or certified copy of vehicle licence	
	document	34
49.	Licences not current	35
50.	Change of personal details	35
51.	Licence documents to be handed over on disposal	35
	Division 7 — Vehicle licence charges	
	Subdivision 1 — General	
52.	Terms used	36
53.	Vehicle licence charges	37
54.	Calculation of vehicle licence charges	37
	Subdivision 2 — Vehicle licence charges for vehicles	
	other than heavy vehicles	
55.	Application	38
56.	Licence fees: calculation and reduction	38
57.	Car, bus, goods vehicle and motor home	38
58.	Prime mover	39
59.	Trailer other than towed special purpose vehicle	39
60.	Motor cycle	39
61.	Special purpose vehicle	39
	Subdivision 3 — Vehicle licence charges for heavy vehicles	
62.	Application	40
63.	Car or bus	40
64.	Goods vehicle and motor home	40
65.	Prime mover	42
66.	Trailer, not being a towed special purpose vehicle	42
67.	Special purpose vehicle	42
	Subdivision 4 — Exemptions	
68.	Exemptions not available for seasonally licensed	
	heavy vehicles	43
69.	Government, emergency vehicles	43
70.	Farm vehicles	44
71.	Vehicles owned by full-time carers	45
72.	Exemption or refund in exceptional circumstances	45
	Subdivision 5 — Concessions	
73.	Concessions not available for seasonally licensed	
	heavy vehicles	45

As at 24 Oct 2016 Version 00-j0-01

Extract from www.slp.wa.gov.au, see that website for further information page iii

Contents

74.	Certain heavy vehicles used outside South-west	
	Division	46
75.	Vehicles used for prospecting	46
76.	Vehicles used for pulling sandalwood	46
77.	Vehicles used for kangaroo hunting	46
78.	Vehicles used for beekeeping	47
79.	Certain vehicles used to transport stock	47
80.	Vehicles used for farm haulage	48
81.	Agricultural machines and agricultural special	40
0.2	purpose vehicles	49
82.	Certain semi-trailers	49
83.	Vehicles owned by pensioners, seniors	50
84.	Motor homes	50
85.	Reductions not cumulative	50
	Division 8 — Fees relating to vehicle licensing	
0.5	Subdivision 1 — Vehicle examination fees	
86.	Terms used	51
87.	Fees for vehicle examinations in non-regional	
0.0	areas	51
88.	Fees for vehicle examination in the Gascoyne	
0.0	region	52
89.	Fees for vehicle examination in the	
0.0	Goldfields-Esperance region	53
90.	Fees for vehicle examination in the Great Southern	~ .
0.1	and Peel regions	54
91.	Fees for vehicle examination in the Kimberley	~ A
0.2	region	54
92.	Fees for vehicle examination in the Mid West	~ ~
0.2	region	55
93.	Fees for vehicle examination in the Pilbara region	56
93A.	Fees for vehicle examination in the South West	5 .0
0.4	region	56
94.	Fees for vehicle examination in the Wheatbelt	-7
0.5	region	57
95.	Fees for examination for verification of identity	58
96.	Exemption for person with disability	59
	Subdivision 2 — Other fees relating to vehicle	
07	licensing	50
97.	Fees for inspection stations not operated by CEO	59

Version 00-j0-01 As at 24 Oct 2016 Extract from www.slp.wa.gov.au, see that website for further information page iv

		Contents
98.	Fee payable by motor vehicle dealer or vehicle	
	manufacturer licensing vehicle	59
99.	Recording fees	60
100.	Transfer fee	60
101.	Fee for issuing duplicate tax invoices for fees paid	60
	Subdivision 3 — Exemptions, refunds	
102.	Power to give exemption or refund in exceptional	
	circumstances	61
	Part 3 — Overseas vehicles when	
	temporarily in Australia	
103.	Terms used	62
104.	Applications for vehicle licence, extension or	
	renewal of vehicle licence for overseas vehicles	62
105.	Prescribed standards and requirements	63
106.	Further information	63
107.	Fees for temporary number plates	63
108.	Return of temporary plates for overseas vehicles	63
	Part 4 — Number plates	
	Division 1 — Preliminary	
109.	Terms used	64
110.	Power to give exemption or refund in exceptional	
	circumstances	65
	Division 2 — Number plates generally	
111.	CEO to provide number plates	65
112.	Fees for issue, reissue, replacement of certain	
	number plates	66
113.	Return of number plates	66
114.	Transfer of certain plates	68
115.	Replacement of stolen, lost number plates	68
116.	Replacement of dilapidated, damaged number	
	plates	69
117.	Number plate content, colour	69
118.	Surrender of non-reflective plates	70
119.	Number plate to be fixed on vehicle	71
120.	Preventing effective identification of number plate	72
121.	No painting or interfering with number plates	75
122.	Seizure of number plates	75

As at 24 Oct 2016 Version 00-j0-01 Extract from www.slp.wa.gov.au, see that website for further information page v

_		
Co	\sim + \sim	
1 .(1)	me	1111

123.	Restriction on manufacture, sale or supply of imitation plates	76
124.	Seizure and disposal of imitation plates	76 76
	Division 3 — Name plates and special plates	, ,
125.	Name plates or special plates not for certain	
123.	vehicles	77
126.	Special plate content and colour	77
127.	Name plate content and colour	78
128.	Disposal of right to display special plates	78
129.	Right to display special plates, name plates	78
130.	Fees for transfer of right to display special, name	
	plates	80
131.	Retention of special plates, name plates by CEO	81
	Division 4 — Trade plates for unlicensed	
	vehicles	
132.	Who may be issued trade plates	81
133.	Trade plate content, colour	82
134.	Fees for trade plates	82
135.	Replacement of lost, stolen, dilapidated, damaged	0.2
126	trade plates	83
136.	Labels for trade plates	84
137.	Vehicle standards and requirements for use of	05
138.	trade plates Purposes of use of vehicle with trade plates	85 87
138.	Trade plate to be fixed on vehicle	89
140.	Seizure of trade plates	89
140.	-	0)
	Part 5 — Vehicle and engine	
	identification numbers	
141.	Vehicle identification number	90
142.	Engine identification number	90
	Part 7 — Written-Off Vehicle	
	Register	
	Division 1 — Preliminary	
146.	Terms used	93
147.	Total loss vehicles	94
148.	Written-off vehicles	95
149.	Notifiable vehicles	95

Version 00-j0-01 As at 24 Oct 2016 Extract from www.slp.wa.gov.au, see that website for further information page vi

		Contents
150.	Statutory write-offs	95
151.	Repairable write-offs	96
	Division 2 — Dealing with notifiable vehicles	
152.	Notification and marking of write-offs	96
153.	Written-off vehicle notices	97
154.	Written-off warning labels	98
155.	Marking over vehicle identifiers of statutory	
	write-offs	99
	Division 3 — Registration of written-off vehicles	
156.	Written-Off Vehicle Register	99
157.	WOVR to include particulars of notifiable vehicles	99
158.	Cancellation of entry in WOVR	100
	Part 8 — Mass, dimension and	
	loading requirements	
	G 1	
	Division 1 — Mass requirements	
4.50	Subdivision 1 — General	404
159.	Mass requirements	101
160.	Mass requirements for all single vehicles	101
161.	Complying buses	101
162.	Declaring buses to be complying buses	102
1.60	Subdivision 2 — Heavy vehicles	100
163.	Mass limits for heavy vehicle tyres	103
164.	Mass limits for heavy vehicle wheels and axles	103
165. 166.	Mass limits relating to heavy vehicle axle spacing Mass limits for combinations	106 109
100.		109
1.67	Subdivision 3 — Light vehicles	110
167.	Maximum loaded mass of light vehicles	110
168.	Loaded mass of light trailers	111
	Division 2 — Dimension requirements	
169.	Dimension requirements	112
170.	Dimension requirements for all vehicles	112
171.	Width of certain vehicles	112
172.	Length of motor vehicles	113
173.	Length of trailers	113
174.	Length of combinations	114
175.	Trailer rear overhang	115
176.	Trailer drawbar length	115

As at 24 Oct 2016 Version 00-j0-01 Extract from www.slp.wa.gov.au, see that website for further information page vii

Contents

177.	Height of certain vehicles	116
178.	Ground clearance of certain motor vehicles	116
179.	Heavy vehicle size limits	118
180.	Front and side projections of heavy vehicles	119
181.	Warning signals for loads projecting to rear of	
	heavy vehicles	120
182.	Size and projection of loads of light vehicles	120
183.	Warning signals for loads of light vehicles	121
184.	Dangerous projection requirement for categories of	
	breach	121
185.	Warning requirements for categories of breach	121
	Division 3 — Loading requirements	
186.	Loading requirements	122
187.	Placement and securing of loads	122
	Division 4 — Exemption from mass, dimension	
	or loading requirements in emergency	
	areas	
188.	Exemptions from mass, dimension or loading	
	requirements in emergency areas	123
189.	Notification and reconsideration of emergency area	
	exemption decisions	124
	Division 5 — Modification of mass or dimension	
	requirements for certain vehicles	
190.	Terms used	124
191.	Vehicles for which mass or dimension	
	requirements may be modified	125
192.	Heavy vehicles that require accredited person	
	before mass or dimension requirement can be	
	modified	125
193.	Applications for permits to modify mass or	
	dimension requirement	126
194.	Permits for transportation of grain to bulk handler	126
195.	Additional content of orders, permits	126
196.	Applications for variation of modification of mass	
	or dimension requirement	127
197.	Fees for application for permit, variation	127
198.	Variation of modification of a mass or dimension	
	requirement on volition of Commissioner	128

		Contents
199.	Suspension, cancellation of modification of a mass	
	or dimension requirement	128
200.	Driver of pilot, escort vehicle to comply with order	
	or permit	129
201.	Notification and reconsideration of mass or	
	dimension requirement decisions	129
	Division 6 — Access restrictions on certain	
	vehicles that comply with mass or	
	dimension requirements	
202.	Terms used	130
203.	Complying restricted access vehicles	130
204.	Heavy vehicles that require accredited person	
	before access approval can be given	131
205.	Applications for access approval by permit	131
206.	Additional content of orders, permits	131
207.	Applications for variation of access approvals	132
208.	Fees for application for permit, variation	132
209.	Variation of access approval on volition of	
	Commissioner	132
210.	Suspension, cancellation of access approvals	133
211.	Notification and reconsideration of access approval	
	decisions	133
	Division 7 — Accreditation	
212.	Term used: accredited	134
213.	Who may be accredited	134
214.	Standards for ensuring, demonstrating compliance	
	with mass, dimension or loading requirements	134
215.	Applications for accreditation	134
216.	Accrediting persons on application	135
217.	Applications for renewal of accreditation	135
218.	Fees for application for accreditation, renewal	136
219.	Applications for variation of accreditation	136
220.	Accreditation duration, certificates	136
221.	Suspension, cancellation of accreditation	136
222.	Notification and reconsideration of accreditation	
	decisions	137

As at 24 Oct 2016 Version 00-j0-01 Extract from www.slp.wa.gov.au, see that website for further information page ix

	Part 9 — Miscellaneous prescribed	
	matters	
223.	Receivers: transport documentation	138
224.	Previous convictions of MDLR offences under	
	provisions of corresponding law	138
225.	Fee for substitution of vehicle for omnibus	138
	Part 10 — Standards and	
	requirements for motor vehicles,	
	trailers and combinations	
	Division 1 — Preliminary	
226.	Terms used	139
227.	Declaration of vehicles as emergency, transport	
	enforcement vehicles	141
	Division 2 — Application	
228.	Application	141
229.	Non-application of this Part: exemptions	142
230.	Non-application of this Part: inconsistent ADR	
	requirements	142
231.	Non-application of this Part: approvals under	
	Motor Vehicle Standards Act 1989	
	(Commonwealth)	142
	Division 3 — Offences and penalties	
232.	Motor vehicles, trailers and combinations to	
	comply with applicable standards and requirements	143
233.	Certain movement of defective vehicles permitted	143
234.	Tampering with a speed limiting device	144
235.	Alteration of vehicles	144
	Division 4 — Compliance with Australian	
	Design Rules and adopted standards	
236.	Compliance with second edition ADRs	147
237.	Interpretation of certain second edition ADRs	148
238.	Compliance with third edition ADRs	149
239.	Exception to compliance with ADRs: vehicles that	
0.40	are not road vehicles	150
240.	Exception to compliance with ADRs: <i>Motor</i>	. ــ د
	Vehicle Standards Act 1989 (Commonwealth)	151

		Content
241.	Partial exception to compliance with ADRs:	
	personally imported vehicles	151
242.	Exception to compliance with adopted standards	153
	Division 5 — General safety requirements	
243.	Motor vehicles and trailers to be properly	
	maintained	153
244.	Motor vehicle steering	154
245.	Motor vehicle turning ability	155
246.	Motor vehicles to travel backwards and forwards	155
247.	Protrusions to certain vehicles	155
248.	Motor vehicle view and controls	155
249.	Seating	156
250.	Mudguards and spray suppression for certain	
	vehicles	156
251.	Motor vehicle horns, alarms	157
252.	Motor vehicle rear vision mirrors	158
253.	Surfaces of rear vision mirrors	159
254.	Motor vehicle automatic transmission	159
255.	Motor vehicle diesel engines	160
256.	Motor vehicle bonnet securing devices	160
257.	Electrical wiring, connections and installations in	
	various vehicles	160
258.	Motor vehicle TVs, VDUs	161
259.	Motor vehicle windscreens and windows	162
260.	Motor vehicle window tinting	163
261.	Motor vehicle windscreen wipers and washers	164
262.	Size and capacity of wheels and tyres of certain	
	vehicles	165
263.	Pneumatic tyres for certain vehicles	165
264.	Pneumatic tyres for heavy vehicles	165
265.	Tyres for use on heavy vehicles	165
266.	Size and capacity of pneumatic tyres of certain	
	vehicles	166
267.	Tyres defects of certain vehicles	166
268.	Manufacturer's rating for motor vehicle tyres	166
269.	Retreads for certain vehicles	167
270.	Tyre treads for certain vehicles	168
271.	Motor cycle steering gear and handlebars	168
272.	Motor cycle foot rests	169
273.	Motor cycle chain guards	169

As at 24 Oct 2016 Version 00-j0-01 Extract from www.slp.wa.gov.au, see that website for further information page xi

Contents

	Division 6 — Vehicle marking	
274.	Identification numbers for vehicle and engine	170
275.	White or silver band on certain vehicles	170
276.	Warning signs for certain combinations	171
277.	Specifications for warning signs for certain	
	combinations	171
278.	Warning signs not to be displayed on other	
	vehicles	173
279.	Left-hand drive signs	173
	Division 7 — Vehicle configuration	
280.	Axle configuration for various vehicles	173
281.	Relation between axles in axle group for heavy	
	vehicles	175
	Division 8 — Lights and reflectors	
	Subdivision 1 — General requirements for lights and	
	vehicles not required to have lights or reflectors	
282.	Certain requirements apply only at night	175
283.	Prevention of glare	175
284.	Pairs of lights	176
285.	Certain vehicles not required to have lights or	
	reflectors	176
	Subdivision 2 — Headlights	
286.	Motor vehicle headlights to be fitted	176
287.	Motor vehicle headlights — how fitted	177
288.	Motor vehicle single headlights — how fitted	178
289.	Motor vehicle additional headlights — how fitted	178
290.	Performance of headlights	178
291.	Effective range of headlights	178
292.	Changing headlights from high-beam to low-beam	
	position for motor vehicles	179
	Subdivision 3 — Parking lights	
293.	Motor vehicle parking lights	179
	Subdivision 4 — Daytime running lights	
294.	Daytime running lights for certain vehicles	181
	Subdivision 5 — Tail lights	
295.	Tail lights for various vehicles	182
296.	Pattern of fitting tail lights to certain vehicles	182

Version 00-j0-01 As at 24 Oct 2016 Extract from www.slp.wa.gov.au, see that website for further information page xii

		Contents
297.	Performance of tail lights of various vehicles	183
298.	Motor vehicle tail light wiring	184
	Subdivision 6 — Number plate lights	
299.	Number plate lights for certain vehicles	184
	Subdivision 7 — Clearance lights	
300.	Front clearance lights for various vehicles	184
301.	External cabin lights	185
302.	Rear clearance lights for certain vehicles at least	
	1.8 m wide	186
	Subdivision 8 — Side marker lights	
303.	Side marker lights for various vehicles	186
304.	Location of side marker lights for various vehicles	187
305.	Performance of side marker lights for various	
	vehicles	188
306.	Side marker lights may be rear clearance light in	
	certain cases	189
	Subdivision 9 — Brake lights	
307.	Brake lights for various vehicles	189
308.	Performance and operation of brake lights of	
	various vehicles	190
	Subdivision 10 — Reversing lights	
309.	Reversing lights	191
	Subdivision 11 — Direction indicator lights	
310.	Motor vehicle direction indicator lights	192
311.	Trailer direction indicator lights	192
312.	Location of direction indicator lights for various	
	vehicles	193
313.	Operation and visibility of direction indicator	
	lights for various vehicles	194
	Subdivision 12 — Fog lights	
314.	Front fog lights for certain motor vehicles	195
315.	Rear fog lights for certain vehicles	196
	Subdivision 13 — Interior lights	
316.	Interior lights for certain vehicles	197
	Subdivision 14 — Reflectors generally	
317.	General requirements for reflectors for certain	
	vehicles	197

As at 24 Oct 2016 Version 00-j0-01 Extract from www.slp.wa.gov.au, see that website for further information page xiii

Contents

	Subdivision 15 — Rear reflectors	
318.	Rear reflectors for certain vehicles	197
	Subdivision 16 — Side reflectors	
319.	Compulsory and optional side reflectors on	
	pole-type trailers	198
320.	Optional side reflectors	198
	Subdivision 17 — Front reflectors	
321.	Compulsory and optional front reflectors on	
	trailers	199
322.	Optional front reflectors for various vehicles	199
	Subdivision 18 — Warning lights and signs on buses	
	carrying children	
323.	Term used: bus	200
324.	Fitting of warning lights and signs	200
325.	Operation and performance of warning lights	201
326.	Specifications for warning signs	203
	Subdivision 19 — Other lights, reflectors, rear	
	marking plates or signals	
327.	Other lights and reflectors	203
328.	Rear marking plates for certain vehicles	205
329.	Signalling devices for certain motor vehicles	206
330.	Mechanical signalling devices	206
331.	Turn signals	207
	Division 9 — Braking systems	
	Subdivision 1 — Brake requirements for motor	
	vehicles, trailers, combinations	
332.	Braking system materials, components for certain	
	vehicles	208
333.	Provision for wear	209
334.	Supply of air or vacuum to brakes of certain	• • • •
225	vehicles	209
335.	Performance of braking systems of certain vehicles	210
	Subdivision 2 — Motor vehicle braking systems	
336.	Motor vehicle braking system requirements	212
337.	Operation of brakes on motor vehicles	213
338.	Air or vacuum brakes on motor vehicles	213
	Subdivision 3 — Trailer braking systems	
339	Trailer braking system requirements	215

Version 00-j0-01 As at 24 Oct 2016 Extract from www.slp.wa.gov.au, see that website for further information page xiv

		Contents
340.	Operation of brakes on trailers	215
341.	Air brakes or vacuum brakes on trailers	215
	Subdivision 4 — Additional brake requirements for B-doubles and long road trains	
342.	Subdivision does not apply to certain road trains	216
343.	Braking system design for a prime mover in a	
	B-double	216
344.	Braking system design for motor vehicles in road	216
245	trains	216
345.	Braking system design for trailers in B-doubles or road trains	217
346.	Air brakes of motor vehicles in B-doubles or road	217
340.	trains	217
347.	Air brakes in a B-double or road train — least	217
	favoured chamber	218
348.	Recovery of air pressure for brakes in B-doubles	
	and road trains	219
349.	Air supply for brakes in B-doubles and road trains	219
350.	Brake line couplings	220
351.	Simultaneous parking brake application	220
352.	Capacity of air reservoirs	220
	Division 10 — Vehicle emissions	
	Subdivision 1 — Crank case gases and visible emissions	
353.	Crank case gases of various motor vehicles	220
354.	Visible emissions of certain motor vehicles	221
	Subdivision 2 — Exhaust systems	
355.	Exhaust systems for various motor vehicles	221
	Subdivision 3 — Emission control systems	
356.	Emission control systems to be fitted and properly	
	maintained	223
	Subdivision 4 — Noise emissions	
357.	Measurement of stationary noise levels	224
358.	Silencing device for exhaust systems	224
359.	Stationary noise levels: car-type vehicles and	22.4
260	motor cycles and motor tricycles	224
360.	Stationary noise levels: other vehicles with spark ignition engines	225
	iginuon engines	223

As at 24 Oct 2016 Version 00-j0-01 Extract from www.slp.wa.gov.au, see that website for further information page xv

Contents

361.	Stationary noise levels: other vehicles with diesel engines	225
	Division 11 — LPG fuel systems	
362.	LPG-powered vehicles	227
002.	Division 12 — Maximum road speed limiting	
363.	Speed limiting for certain heavy vehicles	227
303.		221
	Division 13 — Mechanical connections between vehicles	
	Subdivision 1 — Coupling requirements for all	
	motor vehicles, trailers and combinations	
364.	General coupling requirements	228
365.	Trailer connections	228
366.	Drawbar couplings	229
	Subdivision 2 — Additional coupling requirements	
	for B-doubles and long road trains	
367.	Various kingpins	230
368.	Couplings for B-doubles and road trains	230
369.	Selection of fifth wheel couplings for B-doubles	
	and road trains	231
370.	D-value of a fifth wheel coupling	231
371.	Mounting of fifth wheel couplings on B-doubles	
	and road trains	231
372.	Branding of fifth wheel couplings and turntables	
	on B-doubles and road trains	232
373.	Selection of kingpins for B-doubles and road trains	232
374.	Attachment of kingpins on B-doubles and road	
	trains	233
375.	Branding of kingpins on B-doubles and road trains	234
376.	Selection of couplings and drawbar eyes for road	
	trains	234
377.	Attachment of couplings and drawbar eyes on road	
	trains	234
378.	Branding of couplings and drawbar eyes on road	227
2=0	trains	235
379.	Tow coupling overhang on road trains	235
	Division 14 — Omnibuses, illuminated signs,	
	immobilisers, compliance plates	
380.	Passengers on omnibus with minimum 1.5 m	
	interior height	237

Version 00-j0-01 As at 24 Oct 2016 Extract from www.slp.wa.gov.au, see that website for further information page xvi

		Contents
381	. Passengers on omnibus with less than 1.5 m	
	interior height	238
382		
	omnibuses	238
383	6. Omnibus standing positions and equipment	238
384	Omnibus destination signs	239
385	School bus exterior colours and signs	239
386	5. First aid kit on non-metropolitan omnibus	240
387	Fitting of illuminated signs to certain vehicles	240
388	Required immobilisers for certain motor vehicles	241
389	Compliance plates	243
	Part 11 — Standards and	
	requirements for animal drawn	
	vehicles and bicycles	
	Division 1 — Animal drawn vehicles	
390	. Terms used	244
391	. Light visibility	244
392	Compliance with standards and requirements	244
393	Front and rear lights	244
394	Rear reflectors	245
395	Front clearance lamps	246
396	6. Rear clearance lamps or reflectors	246
397	Requirements in regard to reflectors	247
398	\mathcal{E} 1 3 \mathcal{E}	247
399	Dimension requirements for animal drawn vehicles	
	and their loads	248
400	D. Brakes	248
	Division 2 — Bicycles	
401	. Compliance with standards and requirements	249
402	. Brakes	249
403	Bell	249
404	. Handlebar	249
405	Rake and angle of front forks	250
406		
	loads	250
407	Child-carrying seats	250

As at 24 Oct 2016 ct 2016 Version 00-j0-01
Extract from www.slp.wa.gov.au, see that website for further information page xvii

Part 12 — Tow trucks and towed vehicles

	Division 1 — Standards and requirements in	
	respect of tow trucks	
408.	Compliance with standards and requirements	251
409.	General equipment	251
410.	Lights and warning devices	252
411.	Dimension requirements for tow trucks and their	
	loads	253
412.	Cranes	253
413.	Crane operators	253
414.	Classification and limitation	254
415.	Lifting requirements	255
416.	Tow truck brakes	255
417.	Brakes of towed vehicle	256
	Division 2 — Authority to tow	
418.	Towing articulated vehicles	256
419.	Tow truck driver's statement	258
420.	Commissioner of Main Roads may authorise tow	260
421.	Extent of authority to tow or salvage	261
422.	Offences about towing	261
	Part 13 — Towed agricultural	
	implements	
	Division 1 — Preliminary	
400	· ·	262
423.	Terms used	263
424.	Compliance with standards and requirements	263
425.	Gate to gate towing	263
	Division 2 — Standards and requirements in	
	respect of towing and towed agricultural	
106	implements	264
426.	Lighting equipment generally	264
427.	Positioning of lights and reflectors	265
428.	Stop lights	266
429.	Reflectors	266
430.	Rear lights	267
431.	Signalling lights	267
432.	Clearance lights	268

As at 24 Oct 2016 page xviii

		Contents
433.	Flashing amber light	268
434.	Safety of components and attachments	269
435.	Safety chains	269
436.	Portable warning signs	271
437.	Towed mass ratios	271
438.	Lighting for night towing	271
439.	Brakes	271
440.	Headlights	272
441.	Mirrors	272
442.	Warning flags	272
443.	Certain vehicles may be equipped with flashing	
	amber light	272
444.	Warning signs for oversize agricultural	
	combinations	273
445.	Communication devices	274
446.	Vehicles other than agricultural implements	274
	Division 3 — Other obligations in relation to	
	towing and towed agricultural	
	implements	
447.	Speed restrictions	276
448.	Movements of agricultural combinations in	270
440.	metropolitan region, during peak hours, on	
	freeways	276
449.	Parking of agricultural combinations on a	270
тт).	carriageway	276
450.	Convoys	277
451.	Limit on number of towed vehicles	277
452.	Permission for movement of excessively high	277
732.	agricultural combinations	278
453.	Permits for movement of excessively wide or long	276
733.	agricultural combinations	278
454.	Permits in relation to movements of agricultural	276
434.	combinations	279
		21)
	Part 14 — Minister's declarations	
	and CEO's exemptions	
	Division 1 — Preliminary	
455.	Terms used	281

As at 24 Oct 2016 Version 00-j0-01 Extract from www.slp.wa.gov.au, see that website for further information page xix

Contents

	Division 2 — Minister's declarations	
456.	Instigating action as to Ministerial declarations	281
457.	Minister's declarations that specified regulations	
	do not apply to specified persons or vehicles	
	(s. 138)	281
458.	Variation of a declaration	282
459.	Revocation of declaration	283
	Division 3 — CEO's exemptions from	
	regulations about standards or other	
	requirements in respect of vehicles	
460.	Term used: vehicle standard regulation	283
461.	Instigating action as to CEO exemptions	283
462.	CEO's exemptions from specified provisions of	
	vehicle standard regulations	284
463.	Variation of a CEO exemption	285
464.	Cancellation of CEO exemptions	286
465.	Variation or cancellation of CEO exemption in	
	urgent circumstances	286
466.	Variation or cancellation of CEO exemption other	
	than in urgent circumstances	286
	Division 4 — General provisions about	
	Ministerial declarations and CEO	
	exemptions	
467.	Applications	287
468.	Fees for applications	288
469.	Conditions on declarations, CEO exemptions	288
470.	Notification of Minister's decisions	289
471.	Notification and reconsideration of CEO	
	exemption decisions	289
472.	When decisions take effect	289
473.	Duration of declaration, CEO exemption	290
474.	Effect of declaration, CEO exemption	290
475.	Evidence of declarations, CEO exemption	290
476.	Driver to produce declaration, CEO exemption	
	document to police officers	291
477.	Return of documents	291

Part 15 — Notification and reconsideration of reviewable decisions

	Division 1 — Reviewable decisions other than improvement notice reviewable decisions	
478.	Terms used	292
479.	Notification of reviewable decisions	293
480.	Reconsideration of reviewable decisions	295
	Division 2 — Improvement notices and notices	
	of amendments to improvement notices	
481.	Terms used	296
482.	Content of improvement notices, notices of	
	amendment of improvement notices	296
483.	Reconsideration of improvement notice reviewable	
	decisions	297
	Part 16 — Transitional provisions	
	relating to <i>Road Traffic</i>	
	(Vehicles) Regulations 2014	
484.	Term used: commencement day	299
485.	Application for permits for unlicensed vehicles	299
486.	Permit documents	299
487.	Authorisations to carry goods other than stock	299
488.	Number plate non-reflective film, cover	299
491.	Written-off vehicles	300
492.	RAV notices or RAV permits to have effect as	
	orders or permits by which mass or dimension	
	requirements modified	300
493.	Class 2 notices or permits to have effect as orders	
	or permits by which access approvals given	301
494.	Accreditation	301
495.	Emergency vehicles, transport enforcement	
	vehicles	302
496.	Tow truck crane certificates	302
497.	Gate to gate towing	302
498.	Approval to use oversize agricultural combinations	
	on metropolitan roads	302

ct 2016 Version 00-j0-01
Extract from www.slp.wa.gov.au, see that website for further information As at 24 Oct 2016 page xxi

Contents

499.	Permissions to move excessively high agricultural	
	combinations	303
500.	Permits to move excessively wide or long	
	agricultural combinations	303
501.	Permits to move agricultural combinations	303
502.	Agricultural implement exemptions	303
503.	SAT reviews of certain vehicle licensing decisions	304
504.	Ministerial exemptions	305
505.	Departmental exemptions	305
506.	Magistrates Court reviews of reconsidered	
	decisions about departmental exemptions	306
507.	Certain vehicle standards approvals	307
	Notes	
	Compilation table	308

Defined terms

Western Australia

Road Traffic (Vehicles) Act 2012

Road Traffic (Vehicles) Regulations 2014

Part 1 — Preliminary

1. Citation

These regulations are the *Road Traffic (Vehicles) Regulations 2014.*

2. Commencement

These regulations come into operation on the day fixed under the *Road Traffic (Administration) Act 2008* section 2(b).

3. Terms used

In these regulations, unless the contrary intention appears — *agricultural combination* means a combination that includes at least one agricultural vehicle;

agricultural implement means a vehicle without its own motive power, built to perform agricultural tasks;

agricultural machine means a machine with its own motive power, built to perform agricultural tasks;

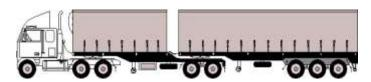
agricultural vehicle means an agricultural implement or agricultural machine;

articulated bus means a bus with at least 2 rigid sections that allow passengers access between the sections and are connected to allow rotary movement between the sections;

Australian Design Rule (ADR) has the meaning given in regulation 226;

Australian Standard (AS) means a standard approved for publication on behalf of Standards Australia;

B-double means a combination consisting of a prime mover towing 2 semi-trailers;



B-double

bicycle has the meaning given in the Road Traffic Code 2000 regulation 3(1);

bus means a motor vehicle built mainly to carry people that seats more than 9 adults (including the driver);

car means a motor vehicle built mainly to carry people that —

- (a) seats not more than 9 adults (including the driver); and
- (b) has a body commonly known as a sedan, station wagon, utility, coupe, convertible or roadster; and
- (c) has 4 or more wheels;

car or bus means a motor vehicle, other than a motor cycle, or a motorised wheelchair, built mainly to carry people and includes the type of vehicle known as a utility;

centre, in relation to an axle, means —

- (a) if the axle consists of one shaft a line parallel to the length of the axle and passing through its centre; and
- (b) if the axle consists of 2 shafts a line in the vertical plane passing through the centre of both shafts and through the centres of the wheels on those shafts;

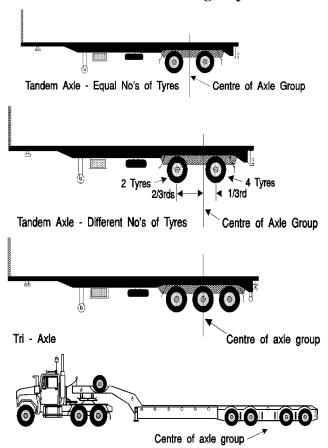
centre, in relation to an axle group, means —

(a) a line midway between the centres of the outermost axles of the group; or

page 2 Version 00-j0-01 As at 24 Oct 2016

if the axle group consists of 2 axles, one of which is (b) fitted with twice as many tyres as the other — a line one-third of the way from the centre of the axle with more tyres to the centre of the axle with fewer tyres;

Centre of an axle group



Quad-axle group

certificate of inspection means a certificate of inspection issued under regulation 18;

character includes letter and numeral;

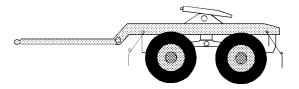
combination means a group of vehicles consisting of a motor vehicle connected to one or more vehicles;

compliance plate, in relation to a vehicle, means a plate that —

- (a) is approved by the Australian Motor Vehicle Certification Board; and
- (b) relates to the vehicle; and
- (c) indicates that the vehicle complies with all ADR applicable to vehicles of that make, model and year of manufacture;

controlled access bus means a bus, except an articulated bus, over 12.5 m long;

converter dolly means a trailer with one axle group or single axle, and a fifth wheel coupling, designed to convert a semi-trailer into a dog trailer;



Converter dolly

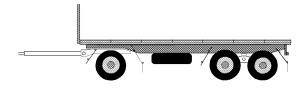
dangerous goods has the meaning given the Dangerous Goods Safety Act 2004 section 3(1);

daytime means the period from sunrise to sunset;

defect notice means a notice mentioned in section 71(1);

dog trailer means a trailer (including a trailer consisting of a semi-trailer and converter dolly) with —

- (a) one axle group or single axle at the front that is steered by connection to the towing vehicle by a drawbar; and
- (b) one axle group or single axle at the rear;



Extract from www.slp.wa.gov.au, see that website for further information

Dog trailer

drawbar means a part of a trailer (except a semi-trailer) connecting the trailer body to a coupling for towing purposes;

engine identification number, for a vehicle, means the vehicle's engine identification number that is required under regulation 274(2);

escort vehicle means a motor vehicle that is being used —

- to transport a police officer or an authorised person as defined in the *Road Traffic Code 2000* regulation 3(1); and
- (b) to warn other road users of the presence of an oversize vehicle:

fifth wheel coupling means a device, except the upper rotating element and the kingpin (which are parts of a semi-trailer), used with a prime mover, semi-trailer, or converter dolly, to allow quick coupling and uncoupling and to provide for articulation;

front fog light means a light used to improve the illumination of the road in case of fog, snowfall, heavy rain or a dust storm;

goods vehicle means a motor vehicle built or modified to be used primarily to carry goods or materials used in any trade, business or industry;

gross trailer mass (GTM) means the mass transmitted to the ground by the axles of a trailer when the trailer is loaded to its GVM and connected to a towing vehicle;

high-beam, for a headlight or front fog light fitted to a vehicle, means that the light is built or adjusted so that, when the vehicle is standing on level ground, the top of the main beam of light projected is above the low-beam position;

identifier means —

in relation to a vehicle manufactured before 1 July 1988 —

- (i) if the vehicle has an engine identification number or an individual chassis identification number that number; or
- (ii) if there is no such number any number legibly and durably stamped on the vehicle by the vehicle's manufacturer;
- (b) in relation to a vehicle manufactured after 30 June 1988
 - (i) if the vehicle has a VIN that number; or
 - (ii) in any other case any number legibly and durably stamped on the vehicle by the vehicle's manufacturer to identify the vehicle;
- (c) if the CEO has, under a written law, allotted a number to replace a number mentioned in paragraph (a) or (b) the replacement number;
- (d) if a number mentioned in paragraph (a), (b) or (c) has been replaced under a corresponding law the replacement number;

inspection station has the meaning given in section 70;

left, for a vehicle, means to the left of the centre of the vehicle when viewed by a person in the vehicle who is facing to the front of the vehicle;

licence holder, in relation to a vehicle, means a person in whose name the vehicle is licensed;

load-sharing suspension system means an axle group suspension system that —

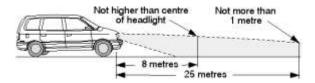
- (a) is built to divide the load between the tyres on the group so that no tyre carries a mass over 10% more than the mass that it would carry if the load were divided equally; and
- (b) has effective damping characteristics on all axles of the group;

page 6 Version 00-j0-01 As at 24 Oct 2016

loaded mass, of a vehicle, means the total mass of the vehicle and its load;

low-beam, for a headlight or front fog light fitted to a vehicle, means that the light is built or adjusted so that, when the vehicle is standing on level ground, the top of the main beam of light projected is -

- not higher than the centre of the headlight or fog light, (a) when measured 8 m in front of the vehicle; and
- not more than 1 m higher than the level where the motor (b) vehicle is standing, when measured 25 m in front of the vehicle;



A headlight in the low-beam position

mass rating for charging (MRC) means —

- the mass recorded on the compliance plate as
 - the aggregate trailer mass; or
 - (ii) the gross trailer mass rating; or
 - (iii) the GVM;

or

(b) in relation to a vehicle without a compliance plate, the maximum permissible loaded mass of the vehicle as determined by the CEO;

metropolitan region means the region described in the Planning and Development Act 2005 Schedule 3;

moped means a motor cycle or motor tricycle with an engine cylinder capacity of not over 50 mL and a maximum speed of not over 50 km/h;

motor cycle means a motor vehicle, other than a motorised wheelchair or a goods vehicle, that is not equipped with a permanent cab and cab roof and that —

- is designed to travel on 2 wheels, or, with a sidecar attached, 3 wheels; or
- (b) has 3 wheels arranged so that the axis of rotation of 2 wheels lies on the same straight line and each of those 2 wheels is equidistant from the third;

motor home means a motor vehicle built for human habitation; motor tricycle means a motor vehicle with 3 wheels, but does not include a two-wheeled motor vehicle with a sidecar attached to it that is supported by a third wheel;

motor vehicle means a vehicle to be propelled by a motor that forms part of the vehicle;

motorised wheelchair means a chair-type vehicle that —

- is fitted with 3 or more wheels; and (a)
- (b) is fitted and designed only for the use of persons with a physical disability;

mudguard means a fitting or device, with or without a mudflap, that is built and fitted to a vehicle in a way that will, as far as practicable, catch or deflect downwards any stone, mud, water or other substance thrown up by the rotation of the wheel to which the fitting or device is fitted;

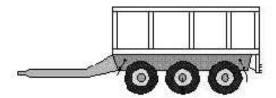
omnibus has the meaning given in section 130;

operator, in relation to a vehicle, means a person who otherwise controls or directs the operations of the vehicle;

oversize, in relation to a vehicle, means having a dimension that exceeds an applicable dimension requirement (whether or not the vehicle also has a mass that exceeds an applicable mass requirement);

peak hours means 7.30 a.m. to 9.00 a.m. and 4.30 p.m. to 6.00 p.m. on a Monday, Tuesday, Wednesday, Thursday or Friday, other than a public holiday;

pig trailer means a trailer with one axle group or a single axle near the middle of its load-carrying surface, and connected to the towing vehicle by a drawbar;

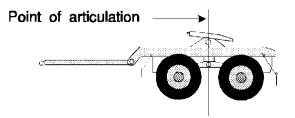


Pig trailer

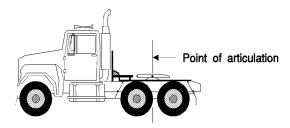
pilot vehicle means a motor vehicle, other than an escort vehicle, being used to warn other road users of the presence of an oversize vehicle;

point of articulation means —

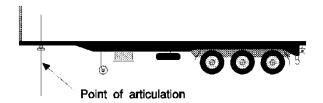
- the axis of a kingpin for a fifth wheel; or
- (b) the vertical axis of rotation of a fifth wheel coupling; or
- the vertical axis of rotation of a turntable assembly; or (c)
- the vertical axis of rotation of the front axle group, or (d) single axle, of a dog trailer; or
- the coupling pivot point of a semi-trailer; (e)



Point of articulation — fifth wheel coupling on a converter dolly (forming the front axle group of a dog trailer)



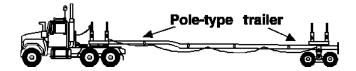
Point of articulation — fifth wheel on a prime mover



Point of articulation — kingpin for fifth wheel

pole-type trailer, except in Part 11 Division 1 means a trailer that —

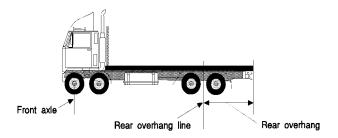
- (a) is attached to a towing vehicle by a pole, or an attachment fitted to the pole; and
- is ordinarily used for transporting loads, such as logs, pipes, structural members, or other long objects, that can generally support themselves like beams between supports;



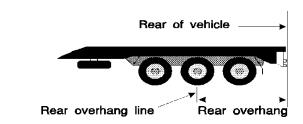
Pole-type trailer

prime mover means a motor vehicle built to tow a semi-trailer; *rear overhang*, of a vehicle, means the distance between the rear overhang line and the rear of the vehicle;

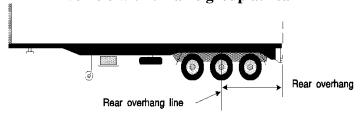
page 10 Version 00-j0-01 As at 24 Oct 2016



Rear overhang and rear overhang line



Rear overhang and rear overhang line vehicle with tri-axle group at rear



Rear overhang and rear overhang line — semi-trailer

repairable write-off, in relation to a vehicle, has the meaning given in regulation 151;

right, for a vehicle, means to the right of the centre of the vehicle when viewed by a person in the vehicle who is facing to the front of the vehicle;

road train means a combination, except a B-double, consisting of a motor vehicle towing at least 2 trailers (counting as a single trailer a converter dolly supporting a semi-trailer);



As at 24 Oct 2016 page 11 Version 00-j0-01

Road train

seasonal heavy vehicle licence means a heavy vehicle licence that is endorsed "seasonal" under regulation 40;

section means section of the Act;

semi-trailer means a trailer (including a pole-type trailer) that has —

- (a) one axle group or single axle to the rear; and
- (b) a means of attachment to a prime mover that results in some of the load being imposed on the prime mover;

service brake, for a vehicle, means the brake normally used to decelerate the vehicle;

set, in relation to number plates of any kind, means one or more plates each of which bears the same characters;

single axle means an axle not forming part of an axle group;

special purpose vehicle means a motor vehicle, other than a tow truck or an agricultural vehicle, built for a purpose other than carrying a load, except for water in the case of concrete pumps and fire trucks;

statutory write-off has the meaning given in regulation 150;

tow truck means a motor vehicle equipped with a crane used or intended to be used for the lifting, salvaging, carrying or towing of vehicles and includes any motor vehicle to which is attached (temporarily or otherwise) a device or trailer which is used or intended to be used for the lifting, salvaging and carrying of any motor vehicle:

trailer means a vehicle without its own motive power that is built to be towed, or is towed, by a motor vehicle, but does not include a motor vehicle that is being towed;

turntable means a bearing built to carry vertical and horizontal loads, but does not allow quick separation of its upper and lower rotating elements, and that is used to connect and allow articulation between —

(a) a prime mover and semi-trailer; or

- (b) the steering axle or axle group of a dog trailer and the body of the trailer; or
- (c) a fifth wheel coupling and the vehicle to which it is

unloaded mass has the meaning given in the Road Traffic (Administration) Act 2008 section 16(2);

vehicle identification number (VIN), for a vehicle, means the vehicle identification number that is required under regulation 274(4) for the vehicle;

Written-Off Vehicle Register (WOVR) means the register mentioned in regulation 156;

vellow includes amber.

4. Use or driving of a vehicle relates to roads

A reference in these regulations to the driving or use of a vehicle is a reference to the driving or use of the vehicle on a road.

5. Measuring distances between parallel lines

Unless the contrary intention appears, a reference to a distance between 2 lines that are parallel is a reference to the distance measured at right angles between the lines.

6. Required equipment to be in working order

If a provision of these regulations requires a vehicle to have any kind of equipment, the provision must be taken to be not complied with if the equipment is not in working order.

7. Restored vehicles

For the purposes of these regulations a vehicle that is being, or has been, restored to its manufacturer's specifications, so far as it is practicable to meet the specifications, must be taken to have been built when it was originally built and not when it was restored.

As at 24 Oct 2016 Version 00-j0-01 page 13

8. **Diagrams**

- A diagram in these regulations is part of the regulations. (1)
- (2) A diagram of something other than the diagram in regulation 373(3) is an illustrative example of the thing in black and white, but does not represent its dimensions or the dimensions of any part of it.

9. Registered statutory write-offs

For the purposes of these regulations, a vehicle must be taken not to comply with the standards and requirements set out in Parts 8, 10 and 11 that apply to that kind of vehicle if —

- the vehicle is registered as a statutory write-off or a repairable write-off in the Written-Off Vehicle Register, and the registration has not been cancelled; or
- the vehicle's identifier is the same number as a number (b) that is registered in the Written-Off Vehicle Register as the identifier of a vehicle that is a statutory write-off or a repairable write-off, and the registration has not been cancelled.

10. **Freight containers**

For the definition in section 3(1) of *freight container*, a reusable container of the kind mentioned in Australian/New Zealand Standard AS/NZS 3711 Freight Containers, jointly published by Standards Australia and Standards New Zealand, that is designed for repeated use for the transport of goods by one or more modes of transport is prescribed.

11. **Subsequent offences**

- For the purposes of Parts 2, 3, 4 and 5 an offence under one of (1) those Parts must be taken to be a subsequent offence if the person by whom it is committed had previously committed an offence
 - under a provision of any of those Parts; or (a)

Version 00-i0-01 As at 24 Oct 2016 page 14

- (b) under the repealed *Road Traffic (Licensing) Regulations 1975* as in effect at any time.
- (2) For the purposes of Part 12 an offence under that Part must be taken to be a subsequent offence if the person by whom it is committed had previously committed an offence
 - (a) under any provision of that Part; or
 - (b) under the repealed *Road Traffic (Tow Truck) Regulations 1975* as in effect at any time.

As at 24 Oct 2016 Version 00-j0-01 page 15

r. 12

Division 1

Preliminary

Part 2 — Licensing of vehicles

Division 1 — Preliminary

12. Terms used

In this Part —

heavy trailer means a trailer, other than a towed special purpose vehicle, with an MRC exceeding 4 500 kg;

heavy vehicle means —

- a vehicle with an MRC exceeding 4 500 kg that is an agricultural vehicle, a car or bus, a goods vehicle, a motor home, a prime mover or a special purpose vehicle;
- a heavy trailer; (b)

vehicle examiner has the meaning given in section 70.

13. **Counting axles**

For the purposes of this Part —

- 2 axles not more than 1 m apart must be taken to be one axle; and
- (b) 3 axles, if the outside axles are not more than 2 m apart, must be taken to be 2 axles; and
- 4 axles, if the outside axles are not more than 3.2 m apart, must be taken to be 3 axles.

Notification and reconsideration of vehicle licensing 14. decisions

Part 15 provides for the notification and reconsideration of certain decisions made under Part 2 of the Act.

Version 00-j0-01 As at 24 Oct 2016 page 16

Division 2 — Vehicle licences

15. Vehicles required to be licensed

- For section 4(1), a vehicle licence is required for a vehicle that (1) is a motor vehicle or a trailer.
- However, a vehicle licence is not required for a motor vehicle or (2) trailer that is —
 - (a) an agricultural implement being towed on a road by another vehicle in respect of which a licence or permit under section 13(1) has been granted and is current; or
 - an unlicensed vehicle of any type being towed on a road (b) by a tow truck in respect of which a licence or permit under section 13(1) has been granted and is current; or
 - a motor vehicle that is designed so as not to be capable (c) of a speed exceeding 10 km/h; or
 - (d) a vehicle declared as an electric personal transporter under the Road Traffic Code 2000 regulation 230B.

[Regulation 15 amended in Gazette 24 Jun 2016 p. 2343.]

16. Period within renewal period and after the expiry of vehicle licence in which offence under s. 4(2) not committed

For section 4(3)(b), the period after the expiry of the licence is 15 days.

17. Prescribed standards and requirements

For sections 5(3)(a), 9(1)(b) and 19 the standards and requirements for a vehicle are the standards and requirements set out in Parts 8, 10 and 11 that apply to that kind of vehicle.

18. Who can issue certificates of inspection

For the purposes of section 19(1) and regulation 24(2) only these persons may examine a vehicle and issue a certificate of inspection —

As at 24 Oct 2016 Version 00-i0-01 page 17 Part 2 Licensing of vehicles

Division 3 Grant, renewal, transfer and variation of vehicle licences

r. 19

- (a) a vehicle examiner;
- (b) a police officer.

19. Certain vehicle examiners to display authorisation at inspection stations

A person authorised under paragraph (b) of the definition of vehicle examiner in section 70 by the CEO as a person to examine and test vehicles for the purposes of the Act must ensure that evidence of the authorisation is displayed at each inspection station at which the person examines vehicles in the person's capacity as a vehicle examiner.

20. Place of vehicle examination

In this regulation — (1)

> vehicle examiner means a person authorised under paragraph (b) of the definition of *vehicle examiner* in section 70 by the CEO as a person to examine and test vehicles for the purposes of the Act.

- (2) The authorisation of a vehicle examiner may specify a class of vehicle the examination of which may be undertaken at a place other than an inspection station.
- (3) A certificate of inspection in relation to a vehicle examined by a vehicle examiner is of no effect unless
 - the examination of the vehicle is undertaken at an (a) inspection station; or
 - the vehicle is of a class specified under subregulation (2) (b) in the authorisation of the vehicle examiner.

Version 00-j0-01 As at 24 Oct 2016 page 18

Division 3

Division 3 — Grant, renewal, transfer and variation of vehicle licences

21. Minimum age for application for grant, transfer of vehicle licence

The minimum age at which an individual may apply for the grant or transfer of a vehicle licence for -

- a vehicle that is not a heavy vehicle is 16 years; or (a)
- (b) a heavy vehicle is 18 years.

22. Proof of age and identity of applicant for grant, transfer of vehicle licence

An application for the grant or transfer of a vehicle licence must be accompanied by proof of the applicant's age and identity that the CEO requires.

23. **Proof of ownership**

- (1)The CEO may require an applicant for the grant or transfer of a vehicle licence to give the CEO, within the time specified by the CEO, proof of the ownership of the vehicle or any other document or information that the CEO requires to determine the application and may require the applicant to verify the information by statutory declaration.
- (2) The CEO may refuse to consider an application if the applicant does not comply with a requirement under subregulation (1) within the specified time.

24. **Examination for licensing purposes**

- (1) If an application for the grant, renewal or transfer of a vehicle licence is received and, under an order under section 19(1), the grant, renewal or transfer, as the case may be, of that licence is prohibited unless and until the vehicle has been examined and a certificate of inspection has been issued, the CEO must either
 - examine the vehicle; or

As at 24 Oct 2016 Version 00-i0-01 page 19 Part 2

Licensing of vehicles

Division 3

Grant, renewal, transfer and variation of vehicle licences

r. 25

- require the applicant to produce to the CEO a certificate (b) of inspection that was issued not more than 3 months before the date of the application.
- If an application for the grant or renewal of a vehicle licence is (2)received and subregulation (1) does not apply, the CEO may, if the CEO thinks necessary
 - examine the vehicle; or (a)
 - require the applicant to cause the vehicle to be examined (b) by a vehicle examiner or police officer,

and must not grant or renew the licence if the vehicle is not found to be a vehicle that may be licensed under regulation 34, 35 or 36.

25. **Declaration** as to immobiliser

An applicant for the grant or transfer of a licence for a motor vehicle to which regulation 388 applies, must declare in writing, at the time of making the application, whether the vehicle complies with that regulation.

Weighbridge record 26.

An applicant for the grant or transfer of a vehicle licence must, if required by the CEO, provide evidence of a record of a kind mentioned in the Road Traffic (Administration) Act 2008 section 112(2) in relation to the weight of —

- the unladen mass supported on the vehicle's front axle (a) including the mass of the axle or any axle group; and
- the unladen mass supported on the vehicle's rear axle or (b) axle group including the mass of the axle or any axle group.

Version 00-j0-01 As at 24 Oct 2016 page 20

Licensing of vehicles

27. Engine and vehicle identification numbers

- (1) The CEO must not grant a licence for a vehicle
 - unless the vehicle has an engine identification number and there is compliance with regulation 274; or
 - if the vehicle's engine identification number has been, or (b) appears to have been altered, defaced, obliterated or removed.
- The CEO must not grant a licence for a motor vehicle, trailer or (2) semi-trailer manufactured on or after 1 January 1989
 - unless the vehicle has a VIN and there is compliance with regulation 274; or
 - if the VIN has been, or appears to have been altered, (b) defaced, obliterated or removed.

Form of licence 28.

A licence document must be in a form approved by the CEO.

29. **Grant of vehicle licence**

- (1) Except as provided in section 5 and subregulation (2), if an application is made for the grant of a licence
 - for a vehicle not previously licensed under the Act, the CEO must grant a licence for the vehicle to the applicant for a period mentioned in regulation 31; or
 - for a vehicle for which the licence last granted or (b) renewed under the Act expired before the period beginning 15 days before the day on which the application was made, the CEO must grant a licence for the vehicle to the applicant for a period mentioned in regulation 31.
- (2) If—
 - (a) an application is made for the grant of a vehicle licence mentioned in subregulation (1)(b); and

As at 24 Oct 2016 Version 00-j0-01 page 21 Division 3

Grant, renewal, transfer and variation of vehicle licences

r. 30

- (b) the application is made within the renewal period under regulation 30 in relation to the vehicle licence; and
- (c) any number plate issued for the vehicle has not been returned to the CEO,

the CEO may refuse to grant the licence, in which case the application must be taken to be an application for a renewal of the licence last granted or renewed for that vehicle.

30. Renewal of vehicle licence

(1) In this regulation —

> renewal period, in relation to a vehicle licence, means the period —

- (a) beginning 3 months before the day on which the licence is to expire; and
- in the case of a licence except a seasonal heavy vehicle (b) licence, ending 3 months after the day on which the licence expired; and
- in the case of a seasonal heavy vehicle licence, (c) ending —
 - (i) 2 months after the day on which the licence expired; or
 - 11 months after the day on which the licence was (ii) granted,

whichever comes first.

- Except as provided in section 5, for section 6(2)(b), if an (2) application for the renewal of a vehicle licence is made within the renewal period, the CEO must renew the licence for a period mentioned in regulation 31.
- If an application for the renewal of a vehicle licence is made (3) before the renewal period, the CEO must refuse to renew the licence.
- (4) If an application for the renewal of a vehicle licence is made after the renewal period, the CEO must refuse to renew the

As at 24 Oct 2016 page 22 Version 00-j0-01

- licence and the application must be taken to be an application for the grant of a licence for the vehicle.
- (5) For the purposes of section 6(2)(c), a renewal of a vehicle licence within the period beginning 15 days after the day on which the licence expired continues the licence.
- For the purposes of section 6(2)(d), when a vehicle licence is (6) renewed more than 15 days after the day on which the licence expired, the licence must be taken as having effect from the time the licence is renewed.

31. Period of grant or renewal of vehicle licence

- The period for which a vehicle licence, except a seasonal heavy (1) vehicle licence, must be granted or renewed is a period elected by the applicant for the grant or renewal, being
 - a period of one year, 6 months or 3 months; or
 - (b) if the CEO so approves in a particular case — any period up to one year.
- The period for which a seasonal heavy vehicle licence must be (2) granted is a period elected by the applicant for the grant, being
 - a period of 6 months, 5 months, 4 months or 3 months; (a)
 - if the CEO so approves in a particular case any (b) period up to one year.
- The period for which a seasonal heavy vehicle licence must be (3) renewed is a period elected by the applicant for the renewal, being
 - a period of one month; or (a)
 - if the CEO so approves in a particular case any (b) period up to one year.
- (4) The period for which a licence is granted begins on the day on which the licence is granted.

As at 24 Oct 2016 Version 00-i0-01 page 23 r. 32

(5) The period for which a licence is renewed begins on the day after the day on which the licence expires.

32. CEO may vary, grant or renew licences so that they expire on the same day

Despite regulations 29, 30 and 31, the CEO may, on the application of a licence holder of 3 or more vehicle licences —

- (a) vary the licences so that they all expire on the same day, being a day selected by the CEO; and
- (b) if licences have been varied under paragraph (a), grant or renew any other vehicle licence held by the same licence holder so that the licence expires on the day mentioned in that paragraph.

Division 4 — Classification of vehicle licences

33. Classes of vehicle licences

For section 17, the classes of vehicle licences are Class A, Class B and Class C.

34. Class A vehicle licences

The CEO may license a motor vehicle as of Class A, for unlimited use, if the vehicle complies, in every respect, with the standards and requirements set out in Parts 8, 10 and 11 that apply to that kind of motor vehicle, and not otherwise.

35. Class B vehicle licences

- (1) The CEO may license, as of Class B, a motor vehicle that does not comply, in some respect, with the standards and requirements set out in Parts 10 and 11 that apply to that kind of motor vehicle, as long as
 - (a) the vehicle complies with Part 8; and
 - (b) the use of the vehicle is limited in the manner directed by the CEO and, in any event, is so limited that it will not constitute a hazard to other road users.

page 24 Version 00-j0-01 As at 24 Oct 2016

Division 4

- (2) The CEO may license a motor vehicle as of Class B if the vehicle —
 - (a) is an agricultural machine; or
 - is a vehicle that does not comply with Part 8 but the (b) licensing of the vehicle is specially approved, or the licensing of vehicles of its class is generally approved, by the CEO and the use of the vehicle is limited in conformity with any conditions to which that approval is subject.
- (3) The CEO must endorse each licence of Class B with the conditions imposed on the use of the vehicle.

36. Class C vehicle licences

- (1) The CEO may license, as of Class C, a vehicle that
 - does not comply with Part 8; and (a)
 - is constructed, or has a weight carried by one or more (b) axles, so that it could not, without reconstruction, be made to comply with Part 8; and
 - is of a class not designed primarily for the carriage of passengers or goods, but for use in the industrial pursuits of mining, quarrying, earth moving, earth drilling, forestry, timber getting, the making, maintenance or cleaning of roads or the construction of major works,

if the licensing of the vehicle is specially approved, or the licensing of vehicles of its class is generally approved, by the CEO and the use of the vehicle is limited in conformity with any condition to which that approval is subject.

The CEO must endorse each licence of Class C with the (2) conditions imposed on the use of the vehicle.

As at 24 Oct 2016 Version 00-j0-01 page 25 Part 2 Licensing of vehicles

Division 4 Classification of vehicle licences

r. 37

Vehicle use to be in accordance with licence conditions **37.**

A person must not use, or permit an employee of the person to use, a vehicle the subject of a Class B or Class C licence in breach of a condition imposed on the use of the vehicle.

Penalty:

- for a first offence, a fine of 4 PU; (a)
- for a subsequent offence, a fine of 8 PU. (b)

Modified penalty: 1 PU.

38. Classes of licences for heavy vehicles

(1) In this regulation —

> goods vehicle derivative means a self-propelled special purpose vehicle in which the forward part of the body form and the greater part of the mechanical equipment are the same as in a goods vehicle;

Table means the Table to subregulation (4);

trailer derivative means a caravan (trailer type) or plant trailer, in which the body form and the greater part of the mechanical equipment are the same as in a trailer or semi-trailer.

- (2) For the purposes of this regulation
 - a converter dolly and a semi-trailer when used together (a) are to be regarded as one trailer; and
 - a vehicle exceeds the maximum permissible axle loading (b) if, and only if, the mass supported on any axle or axle group of the vehicle exceeds the applicable mass requirement.
- For section 17, and without limiting regulation 33, the classes of (3) licences for heavy vehicles are set out in the Table.
- The CEO must license a heavy vehicle as of a particular class (4) according to these features as indicated in the Table —
 - (a) the description of the vehicle;

Version 00-j0-01 As at 24 Oct 2016 page 26

- Classification of vehicle licences
- the number of axles that the vehicle has; (b) the MRC of the vehicle. (c)

Table — Classes of licences for heavy vehicles

	Column 1	Column 2	Column 3	Column 4	
	Class	No. of axles	MRC	Conditions as to heavy trailers hauled	
Car	Car or bus (not articulated)				
	1B2	2	12 000 kg or under		
	2B2	2	over 12 000 kg		
	2B3	3	any		
Car or bus (articulated)					
	AB3	3	any		
Good	Goods vehicle or motor home				
	1R2	2	12 000 kg or under	nil	
	2R2	2	over 12 000 kg	nil	
	1R3	3	16 500 kg or under	nil	
	2R3	3	over 16 500 kg	nil	
	1R4	4	20 000 kg or under	nil	
	2R4	4	over 20 000 kg	nil	

As at 24 Oct 2016 page 27 Version 00-j0-01

Road Traffic (Vehicles) Regulations 2014

Part 2 Licensing of vehicles

Division 4 Classification of vehicle licences

r. 38

	Column 1 Class	Column 2 No. of axles	Column 3 MRC	Column 4 Conditions as to heavy trailers hauled
1	R5	5 or more	20 000 kg or under	nil
2	2R5	5 or more	over 20 000 kg	nil
S	SR2	2	any	1
S	SR3	3	any	1
S	SR4	4	any	1
S	SR5	5	any	1
N	MR2	2	any	1
N	MR3	3	any	1
N	MR4	4	any	1
N	MR5	5 or more	any	1
Ι	LR2	2	any	
I	LR3	3	any	
Ι	LR4	4	any	
Ι	LR5	5 or more	any	
Prime	mover			
S	SP2	2	any	1 semi-trailer and nil other trailers
S	SP3	3	any	1 semi-trailer and nil other trailers
S	SP4	4	any	1 semi-trailer and nil other trailers

Classification of vehicle licences

Column 1 Class	Column 2 No. of axles	Column 3 MRC	Column 4 Conditions as to heavy trailers hauled
SP5	5 or more	any	1 semi-trailer and nil other trailers
MC2	2	any	2 semi-trailers if no other trailers, otherwise 1 semi-trailer
MC3	3	any	2 semi-trailers if no other trailers, otherwise 1 semi-trailer
MC4	4	any	2 semi-trailers if no other trailers, otherwise 1 semi-trailer
MC5	5 or more	any	2 semi-trailers if no other trailers, otherwise 1 semi-trailer

Trailer, not being a towed special purpose vehicle

HTany any

Special purpose vehicle

Other than goods vehicle derivative or trailer derivative

PSV any any

Goods vehicle derivative or trailer derivative not exceeding maximum permissible axle mass loading

> TSV any any

Goods vehicle derivative or trailer derivative exceeding maximum permissible axle mass loading

As at 24 Oct 2016 Version 00-j0-01 page 29 Extract from www.slp.wa.gov.au, see that website for further information

Division 4

Classification of vehicle licences

r. 39

Column 1 Class	Column 2 No. of axles	Column 3 MRC	Column 4 Conditions as to heavy trailers hauled
OSV2	1 or 2	any	_
OSV3	3	any	
OSV4	4	any	
OSV5	5	any	
OSV6	6	any	
OSV7	7	any	
OSV8	8	any	
OSV9	9	any	

- If more than one class is appropriate for a vehicle (5)
 - of that description; and (a)
 - (b) with that number of axles; and
 - (c) with that MRC,

the licence must be of whichever of those classes the owner of the vehicle nominates before the licence is granted or renewed.

39. Conditions imposed as to heavy trailers hauled

- If in column 4 of the Table to regulation 38(4) (1)
 - "nil" is indicated, a licence of the class described in (a) column 1 of the Table includes a condition that the vehicle must not be used to haul a heavy trailer; or
 - (b) a number is indicated, a licence of the class described in column 1 of the Table includes a condition that the vehicle must not be used to haul more than that number of heavy trailers; or
 - a number is indicated followed by a trailer description, a (c) licence of the class described in column 1 of the Table includes a condition that the vehicle must not be used to

page 30 Version 00-j0-01 As at 24 Oct 2016

Division 4

- haul more than that number of heavy trailers of that description but unless otherwise specified the hauling of trailers not of that description is not limited; or
- "nil" is indicated followed by a trailer description, a (d) licence of that class includes a condition that the vehicle must not be used to haul a heavy trailer of that description.
- A vehicle licence of class SR2, SR3, SR4 or SR5 in the Table to (2) regulation 38(4) includes a condition that the vehicle must not be used to haul a heavy trailer if the vehicle and trailer together have more than 6 axles or a mass greater than 42.5 t.

Certain heavy vehicle licences to be endorsed "seasonal" 40.

The CEO must grant or renew a heavy vehicle licence with the endorsement "seasonal" if the person making the application for the grant or renewal specifies that the vehicle is to be used only —

- on a road: or (a)
- for seasonal work during the year beginning on the day (b) the licence is granted.

Vehicle use to be in accordance with licence 41.

A person must not use, or permit an employee of the person to use, a heavy vehicle the subject of a licence in breach of a condition imposed on the use of the vehicle.

Penalty:

- for a first offence, a fine of 4 PU; (a)
- for a subsequent offence, a fine of 8 PU. (b)

Modified penalty: 1 PU.

Part 2 Licensing of vehicles

Division 5 Permits for unlicensed vehicles

r. 42

42. Vehicle licence to be carried, produced in certain cases

- (1) A person must not drive, or cause or permit to be driven, a vehicle licensed as of Class C, unless the vehicle licence is carried in or on the vehicle.
- (2)The holder of a Class B or Class C licence or a person having it in the person's possession must, if required to do so by a police officer, produce the vehicle licence for inspection.

Division 5 — Permits for unlicensed vehicles

43. Term used: permit

In this Division —

permit means a permit under section 13(1).

44. **Application for permit**

- (1) An application for a permit must specify the period for which the applicant requests the permit to have effect which may be a period —
 - (a) not exceeding 2 days; or
 - (b) of one month or any number of months up to and including 12 months.
- (2) An application for a permit in relation to a vehicle that
 - does not comply with the requirements necessary for (a) licensing the vehicle under the Act; and
 - is designed or used primarily for recreational, sporting (b) or like purposes,

must be made in writing to the CEO at least 14 days before the commencement of the period in respect of which the permit is requested.

- (3) An application for a permit must be accompanied by the relevant fee under subregulation (4).
- The fee payable for a permit is (4)

Version 00-j0-01 As at 24 Oct 2016 page 32 Extract from www.slp.wa.gov.au, see that website for further information

- if the permit is requested in respect of a period not (a) exceeding 2 days, \$8.95; and
- (b) if the permit is requested in respect of a period of one or more months, the greater of
 - the amount assessed by dividing 10% of the relevant vehicle licence charge by 12 then multiplying that sum by the number of months in respect of which the permit is requested; or
 - \$24.00. (ii)
- (5) If the CEO is also required or requested to incorporate a policy of insurance under the *Motor Vehicle (Third Party Insurance)* Act 1943 to cover a vehicle for the period for which a permit has effect, the application for the permit must be accompanied by
 - the appropriate premium for the policy of insurance under that Act; and
 - the duty payable on the policy of insurance under the (b) Duties Act 2008.

[Regulation 44 amended in Gazette 12 Jun 2015 p. 2037; 14 Jun 2016 p. 1996.]

45. **Grant of permit**

- (1) A permit document must be in a form approved by the CEO.
- (2) The permit document must set out
 - any conditions imposed on the grant of the permit in addition to the requirements specified by the CEO as mentioned in section 13(1); and
 - (b) the period for which the permit has effect.
- (3) The grant of a permit incorporating a policy of insurance under the Motor Vehicle (Third Party Insurance) Act 1943 is subject to the *Motor Vehicle (Third Party Insurance) Regulations* 2009.

As at 24 Oct 2016 Version 00-j0-01 page 33

Road Traffic (Vehicles) Regulations 2014

Part 2 Licensing of vehicles

Division 6 Miscellaneous

r. 46

46. Vehicle use to be in accordance with permit

A person must not drive, or cause or permit the driving of, a vehicle for which a permit has been granted, except in accordance with the permit.

Penalty:

- for a first offence, a fine of 4 PU; (a)
- for a subsequent offence, a fine of 8 PU. (b)

Modified penalty: 1 PU.

47. Display of signs

A person must not use or cause to be used a vehicle on which there is displayed a sign which indicates that the vehicle or its load exceeds a dimension requirement, unless at the time that the vehicle is so used, a sign of that kind is required to be displayed on the vehicle by a permit.

Penalty:

- for a first offence, a fine of 4 PU; (a)
- (b) for a subsequent offence, a fine of 8 PU.

Modified penalty: 1 PU.

Division 6 — Miscellaneous

48. **Duplicate or certified copy of vehicle licence document**

The CEO must, on payment of a fee of \$8.80, issue a duplicate or certified copy of a vehicle licence document that has been lost or destroyed, to a licence holder of the vehicle or, in the event of that person's death, to the person's executor or administrator.

[Regulation 48 amended in Gazette 12 Jun 2015 p. 2037; 14 Jun 2016 p. 1996.]

Version 00-j0-01 As at 24 Oct 2016 page 34

Part 2

49. **Licences not current**

If a vehicle's licence is suspended or cancelled or has been obtained by misrepresentation or fraud, a licence holder of the vehicle must, if required to do so by a police officer, forthwith deliver up the licence.

Penalty:

- for a first offence, a fine of 4 PU; (a)
- for a subsequent offence, a fine of 8 PU. (b)

Modified penalty: 2 PU.

50. Change of personal details

In this regulation — (1)

personal details, in relation to a person, means —

- (a) the person's full name;
- (b) the address of where the person is currently living.
- A person who is a licence holder of a vehicle must, within (2) 21 days after each change to the person's personal details that are specified in the licence, give the CEO notice of the change and of the new personal details either in writing or in any other manner approved by the CEO.

Penalty for an offence under this subregulation:

- for a first offence, a fine of 4 PU;
- (b) for a subsequent offence, a fine of 8 PU.

Modified penalty for an offence under this subregulation: 1 PU.

51. Licence documents to be handed over on disposal

(1) In this regulation —

new owner has the meaning given in section 10(4).

A person who, as principal or agent, disposes of a used licensed (2) vehicle, must ensure that at the time of the disposal the new owner of the vehicle is given the current licence document for the vehicle.

As at 24 Oct 2016 Version 00-i0-01 page 35

Penalty:

- (a) for a first offence, a fine of 4 PU;
- (b) for a subsequent offence, a fine of 8 PU.

Modified penalty: 2 PU.

(3) A person who, as principal or agent, disposes of a used vehicle the licence for which has expired in the 3 month period before the time of the disposal, must ensure that at the time of the disposal the new owner of the vehicle is given the most recent licence document for the vehicle.

Penalty for an offence under this subregulation:

- (a) for a first offence, a fine of 4 PU;
- (b) for a subsequent offence, a fine of 8 PU.

Modified penalty for an offence under this subregulation: 2 PU.

Division 7 — Vehicle licence charges

Subdivision 1 — General

52. Terms used

(1) In this Division —

agricultural special purpose vehicle means a special purpose vehicle that the CEO is satisfied will be used exclusively in a farming business;

farm means the land on which a farmer carries on the farmer's farming business;

farmer means a person who carries on business as a farmer or grazier;

farming business means the business of farming or grazing; *stock* means cattle, sheep, goats or swine.

(2) A reference in this Division to a vehicle being used for any purpose is to be read as a reference to the vehicle being used for

page 36 Version 00-j0-01 As at 24 Oct 2016

that purpose during the period in respect of which a vehicle licence for the vehicle is to be granted or renewed.

53. Vehicle licence charges

The charge for granting and renewing a licence for a vehicle is the charge specified for the vehicle in this Division.

54. Calculation of vehicle licence charges

- (1) The vehicle licence charge payable for a vehicle for a period of one year is
 - for a vehicle other than a heavy vehicle, the charge (a) payable under Subdivision 2;
 - for a heavy vehicle, the charge payable under (b) Subdivision 3.
- (2) The vehicle licence charge payable for a vehicle for a period of 6 months is 50% of the charge payable for that vehicle for a period of one year.
- The vehicle licence charge payable for a vehicle for a period of (3) 3 months is 25% of the charge payable for that vehicle for a period of one year.
- **(4)** The vehicle licence charge payable for a vehicle for any other period of less than one year is determined in accordance with this formula —

$$\frac{\text{one year charge}}{365}$$
 × Days in the charge period

- A charge for the renewal of a vehicle licence is to be calculated (5) by reference to the charge applicable on the day next succeeding the day on which the licence would have expired but for the renewal.
- For the purposes of ascertaining a charge under this Division, the tare of a vehicle is
 - as specified by the vehicle's manufacturer; or

As at 24 Oct 2016 page 37 Version 00-j0-01

- (b) as specified by the CEO if
 - (i) the manufacturer has not specified the tare; or
 - (ii) the manufacturer cannot be identified; or
 - (iii) the vehicle has been modified to the extent that the manufacturer's specification is no longer appropriate.

Subdivision 2 — Vehicle licence charges for vehicles other than heavy vehicles

55. Application

This Subdivision applies to vehicles other than heavy vehicles (as defined in regulation 12).

56. Licence fees: calculation and reduction

- (1) The licence fee payable for a vehicle for a period of one year is an amount of \$13.20 plus an amount calculated in accordance with this Subdivision.
- (2) If an application is made for the grant or renewal of a licence for a vehicle and an election is made under regulation 31(1) for a one year grant of that licence, the fee for the grant or renewal is reduced by \$6.60.
- (3) A reduction under subregulation (2) is to apply before any concession under these regulations.

57. Car, bus, goods vehicle and motor home

For a car or bus, a goods vehicle or a motor home the charge is \$20.48 per 100 kg, or part of 100 kg, of tare, subject to a maximum licence fee of \$460.00.

[Regulation 57 amended in Gazette 27 May 2015 p. 1865 and 1871; 27 May 2016 p. 1552.]

Part 2

Prime mover **58.**

For a prime mover the charge is \$20.48 per 100 kg, or part of 100 kg, of tare, subject to a maximum fee of \$1 216.00.

[Regulation 58 amended in Gazette 27 May 2015 p. 1865] and 1871; 27 May 2016 p. 1552.]

59. Trailer other than towed special purpose vehicle

For a trailer other than a towed special purpose vehicle the charge is \$10.24 per 100 kg, or part of 100 kg, of tare.

[Regulation 59 amended in Gazette 27 May 2015 p. 1866; 27 May 2016 p. 1552.]

60. Motor cycle

- (1) The charge is \$40.96 for a motor cycle that
 - has a piston engine and an engine capacity that does not exceed 250 cm³: or
 - does not have a piston engine and has a power-to-weight (b) ratio that does not exceed 150 kW/t.
- (2)The charge is \$61.44 for a motor cycle that
 - has a piston engine and an engine capacity that exceeds 250 cm³; or
 - does not have a piston engine and has a power-to-weight (b) ratio that exceeds 150 kW/t.

[Regulation 60 amended in Gazette 27 May 2015 p. 1866; 27 May 2016 p. 1553.]

61. Special purpose vehicle

For a special purpose vehicle the charge is \$5.12 per 100 kg, or part of 100 kg, of the tare, subject to a maximum fee of \$109.00.

[Regulation 61 amended in Gazette 27 May 2015 p. 1866; 27 May 2016 p. 1553.]

Version 00-j0-01 As at 24 Oct 2016 page 39

Subdivision 3 — Vehicle licence charges for heavy vehicles

62. Application

This Subdivision applies to heavy vehicles (as defined in regulation 12).

63. Car or bus

For a car or bus the charge is an amount corresponding to the licence class in the Table.

Table

Licence class	Charge \$
1B2	460
2B2	460
2B3	2 537
AB3	460

[Regulation 63 amended in Gazette 27 May 2015 p. 1867-8.]

64. Goods vehicle and motor home

For a goods vehicle or motor home the charge is an amount corresponding to the licence class in the Table.

Table

Licence class	Charge \$
1R2	460
2R2	792

Extract from www.slp.wa.gov.au, see that website for further information

Licence class	Charge \$
1R3	792
2R3	1 043
1R4	792
2R4	1 043
1R5	792
2R5	1 043
SR2	792
SR3	1 043
SR4	1 936
SR5	1 936
MR2	7 085
MR3	7 085
MR4	7 652
MR5	7 652
LR2	9 770
LR3	9 770
LR4	9 770
LR5	9 770

ct 2016 Version 00-j0-01
Extract from www.slp.wa.gov.au, see that website for further information As at 24 Oct 2016 page 41 [Regulation 64 amended in Gazette 27 May 2015 p. 1868-9.]

65. Prime mover

For a prime mover the charge is an amount corresponding to the licence class in the Table.

Table

140010		
Licence class	Charge	
	\$	
SP2	1 216	
SP3	4 777	
SP4	5 254	
SP5	5 254	
MC2	8 572	
MC3	8 572	
MC4	9 428	
MC5	9 428	

[Regulation 65 amended in Gazette 27 May 2015 p. 1869-70.]

66. Trailer, not being a towed special purpose vehicle

For a trailer other than a towed special purpose vehicle (licence class HT) the charge is \$460.00 for every axle fitted.

[Regulation 66 amended in Gazette 27 May 2015 p. 1871.]

67. Special purpose vehicle

For a special purpose vehicle the charge is an amount corresponding to the licence class in the Table.

page 42 Version 00-j0-01 As at 24 Oct 2016

Part 2

Table

Licence class	Charge
Electric class	\$
PSV	109
TSV	109
OSV2	376
OSV3	752
OSV4	1 127
OSV5	1 503
OSV6	1 880
OSV7	2 256
OSV8	2 632
OSV9	3 007

[Regulation 67 amended in Gazette 27 May 2015 p. 1870-1.]

Subdivision 4 — **Exemptions**

Exemptions not available for seasonally licensed heavy **68.** vehicles

This Subdivision does not apply to a seasonally licensed heavy vehicle.

69. Government, emergency vehicles

A vehicle licence charge is not payable for a vehicle that —

As at 24 Oct 2016 Version 00-j0-01 page 43 r. 70

- (a) is owned by the Crown and has an MRC not exceeding 4 500 kg; or
- (b) is owned by a local government; or
- (c) is
 - (i) owned by the Crown; and
 - (ii) under the control of the chief executive officer of the department of the Public Service principally assisting in the administration of the *Fire and Emergency Services Act 1998*; and
 - (iii) to be used exclusively for preventing and extinguishing fires or dealing with other emergencies;

or

(d) is to be used exclusively as an ambulance.

70. Farm vehicles

- (1) This regulation does not apply to an agricultural machine or agricultural special purpose vehicle.
- (2) A vehicle licence charge is not payable for a vehicle if the CEO is satisfied that the vehicle is owned by a farmer and is to be used only on the owner's farm or
 - (a) to pass from one portion of the farm to another; or
 - (b) to travel between the farm and some other place to carry out firefighting or fire prevention operations; or
 - (c) to travel between the farm and some other place to take part in fire control exercises previously authorised by a bush fire control officer appointed under the *Bush Fires Act 1954*; or
 - (d) if the farm is in an area that is declared by the Minister administering the *Biosecurity and Agriculture* Management Act 2007 to be drought affected or water deficient, to travel between the farm and a water supply

page 44 Version 00-j0-01 As at 24 Oct 2016

Part 2 **Division 7**

for the purpose of carting water for stock or for domestic purposes.

71. Vehicles owned by full-time carers

A vehicle licence charge is not payable for a vehicle if the CEO is satisfied that the vehicle is owned by a person who is receiving from the Commonwealth agency known as Centrelink the maximum amount of the carer's payment.

72. **Exemption or refund in exceptional circumstances**

- If the CEO is satisfied that exceptional circumstances warrant (1) the refund, waiver or reduction being given in a particular case, the CEO may, in that case
 - refund all or part of a payment that has been made in respect of any vehicle licence charge; or
 - in writing, waive or reduce a vehicle licence charge.
- The CEO may, in writing given to a person affected by a (2) decision under subregulation (1)(b), vary or revoke the waiver or reduction.
- A refund, waiver or reduction may be given subject to the (3) conditions imposed by the CEO and specified in the licence.
- (4) A person must not contravene a condition imposed under subregulation (3).

Penalty for an offence under this subregulation: a fine of 8 PU.

Subdivision 5 — Concessions

73. Concessions not available for seasonally licensed heavy vehicles

This Subdivision does not apply to a seasonally licensed heavy vehicle.

As at 24 Oct 2016 Version 00-j0-01 page 45

74. Certain heavy vehicles used outside South-west Division

The vehicle licence charge payable for a vehicle is reduced by 50% if the CEO is satisfied that the vehicle —

- (a) has an unloaded mass exceeding 2 t; and
- (b) is to be used exclusively on roads outside the South-west Division as described in the *Land Administration*Act 1997 Schedule 1.

75. Vehicles used for prospecting

The vehicle licence charge payable for a vehicle is reduced by 50% if the CEO is satisfied that the vehicle —

- (a) is owned by
 - (i) a genuine prospector; or
 - (ii) a person (other than a company as defined in the *Corporations Act 2001* (Commonwealth)) who searches for or produces metals or minerals from land in which the person holds an interest;

and

(b) is to be used by that prospector or person exclusively or principally in connection with prospecting.

76. Vehicles used for pulling sandalwood

The vehicle licence charge payable for a vehicle is reduced by 50% if the CEO is satisfied that the vehicle —

- (a) is owned by a genuine sandalwood puller; and
- (b) is to be used by that person exclusively or principally in connection with the pulling of sandalwood.

77. Vehicles used for kangaroo hunting

The vehicle licence charge payable for a vehicle is reduced by 50% if the CEO is satisfied that the vehicle —

(a) is owned by a genuine kangaroo hunter; and

page 46 Version 00-j0-01 As at 24 Oct 2016

Part 2

(b) is to be used by that person exclusively or principally in connection with the hunting of kangaroos.

78. Vehicles used for beekeeping

The vehicle licence charge payable for a vehicle is reduced by 50% if the CEO is satisfied that the vehicle -

- is owned by a person who is a beekeeper as defined in the Biosecurity and Agriculture Management Regulations 2013 and who engages in the keeping of bees substantially as a means of livelihood; and
- (b) is to be used by the person exclusively or principally in connection with beekeeping.

79. Certain vehicles used to transport stock

- (1) The vehicle licence charge payable for a vehicle is reduced by 50% if the CEO is satisfied that the vehicle –
 - has an unloaded mass exceeding 1 524 kg; and (a)
 - (b) is owned by a person who carries on the business of transporting stock; and
 - is to be used by the person exclusively or principally for (c) journeys that involve the carriage of stock.
- (2) A vehicle licence in respect of which a reduced vehicle licence charge is paid under subregulation (1) is taken to be subject to conditions that
 - the vehicle must not be used for any journey that (a) involves the carriage of goods other than a journey that involves the carriage of stock; and
 - goods other than stock must not be carried on the vehicle (b) in the course of a journey that involves the carriage of stock unless the carriage of those goods is authorised by the CEO under subregulation (3).
- (3) The CEO may, on payment of a fee of \$11.50, authorise the use of a vehicle to which this regulation applies to carry goods other

As at 24 Oct 2016 Version 00-i0-01 page 47

- than stock on a specified journey or on a specified part of a journey.
- **(4)** An authorisation is to be in writing and may be amended or revoked by the CEO.
- All fees received by the CEO under subregulation (3) are to be (5) credited to the Consolidated Account.

80. Vehicles used for farm haulage

- (1) This regulation does not apply to
 - an agricultural machine or an agricultural special purpose vehicle; or
 - a vehicle that has an unloaded mass of less than (b) 1 524 kg.
- The vehicle licence charge payable for a vehicle that is a goods (2) vehicle, trailer, semi-trailer or is to be used for the purpose of hauling a trailer or semi-trailer is reduced by 50% if the CEO is satisfied that the vehicle
 - is owned by a farmer; and
 - (b) is to be used exclusively or principally for carrying the products of, or requisites for, the owner's farming business.
- (3) A reduction under this regulation does not apply at any one time in respect of more than one vehicle used in connection with the carrying on of the same business.
- (4) Subregulation (3) does not prevent a reduction applying in respect of
 - a semi-trailer if a reduction also applies in respect of a (a) vehicle that is to be used for the purpose of hauling that semi-trailer: or
 - (b) a vehicle if a reduction also applies in respect of a semi-trailer that is to be hauled by that vehicle.

Version 00-j0-01 As at 24 Oct 2016 page 48

Part 2

81. Agricultural machines and agricultural special purpose vehicles

The vehicle licence charge payable for a vehicle that is an agricultural machine or agricultural special purpose vehicle is reduced to \$4 if the CEO is satisfied that the vehicle is only to be used for one or more of these purposes —

- (a) to pass from one portion of a farm to another;
- (b) to travel between a farm and some other place for farming activities;
- (c) to carry out firefighting or fire prevention operations;
- (d) to take part in fire control exercises previously authorised by a bush fire control officer appointed under the *Bush Fires Act 1954*;
- (e) if a farm is in an area that is declared by the Minister administering the *Biosecurity and Agriculture*Management Act 2007 to be drought affected or water deficient, to travel between that farm and a water supply for the purpose of carting water for stock or for domestic purposes.

82. Certain semi-trailers

The vehicle licence charge payable for a semi-trailer is reduced by 75% if the CEO is satisfied that, during the period for which the licence fee is to be calculated —

- (a) the semi-trailer will be towed by a prime mover licensed in the name of the owner of the semi-trailer and no other prime mover; and
- (b) the semi-trailer will not be towed together with another trailer; and
- (c) other semi-trailers licensed in the name of the owner will be towed by that prime mover and no other prime mover.

83. Vehicles owned by pensioners, seniors

- (1) The vehicle licence charge payable for a vehicle is reduced by 50% if the CEO is satisfied that the vehicle
 - (a) is
 - (i) a car or bus with an unloaded mass not exceeding 3 000 kg; or
 - (ii) a goods vehicle with an unloaded mass not exceeding 3 000 kg; or
 - (iii) a motor home; or
 - (iv) a motor cycle; or
 - (v) a moped as defined in the *Road Traffic* (Authorisation to Drive) Regulations 2014 regulation 3;

and

- (b) is owned by a person whom the CEO is satisfied
 - (i) is the holder of a current pensioner concession card issued by the Department of Social Security, or the Department of Veteran's Affairs, of the Commonwealth: or
 - (ii) is the holder of both a WA Seniors Card and a Commonwealth Seniors Health Card.
- (2) A person is not entitled to a reduction under this regulation in respect of more than one vehicle at any one time.

84. Motor homes

The vehicle licence fee that, but for this regulation, would be payable for a motor home is reduced by 50%.

85. Reductions not cumulative

(1) Subject to subregulation (3), only one reduction under this Subdivision is to be applied to the vehicle licence fee of a vehicle for any year.

page 50 Version 00-j0-01 As at 24 Oct 2016

- If a vehicle qualifies for 2 or more reductions under this (2) Subdivision, the owner of the vehicle may choose which one is to be applied.
- (3) A vehicle licence fee that has been reduced under a regulation in this Subdivision, can be further reduced in accordance with regulation 84.

Division 8 — Fees relating to vehicle licensing

Subdivision 1 — Vehicle examination fees

Terms used 86.

In this Subdivision —

motor carrier means a —

- (a) motor vehicle that
 - is designed to travel on 3 wheels; and
 - has an unladen mass of not more than 1 016 kg; (ii) and
 - (iii) is designed with a significant portion of its steering mechanism and other controls similar to those of a motor cycle;

or

(b) motorised wheelchair other than a motorised wheelchair that is designed so as not to be capable of a speed exceeding 10 km/h;

region, in relation to a named region, means the region of that name described in the Regional Development Commissions Act 1993 Schedule 1.

87. Fees for vehicle examinations in non-regional areas

The fees specified in the Table are payable by the owner of a (1) vehicle for examination of the vehicle by the CEO for the purposes of the Act.

Road Traffic (Vehicles) Regulations 2014

Part 2 Licensing of vehicles

Division 8 Fees relating to vehicle licensing

r. 88

(2) This regulation applies only if the examination is conducted in a place other than a region mentioned in this Division.

Table

Vehicle	First examination (\$)	Subsequent examination (\$)
Motor home or trailer without brakes, motor cycle, motor carrier, vehicle with engine		
change	65.30	51.00
Heavy vehicle	150.80	99.90
All other vehicles	94.85	65.30

[Regulation 87 amended in Gazette 12 Jun 2015 p. 2037; 14 Jun 2016 p. 1996.]

88. Fees for vehicle examination in the Gascoyne region

The fees specified in the Table are payable by the owner of a vehicle for examination of the vehicle by the CEO in the Gascoyne region for the purposes of the Act.

Table

Vehicle	First examination (\$)	Subsequent examination (\$)
Motor home or trailer without brakes, motor cycle, motor carrier, vehicle with engine change	73.30	57.25

As at 24 Oct 2016 page 52 Version 00-j0-01

Vehicle	First examination (\$)	Subsequent examination (\$)
Heavy vehicle	169.30	112.15
All other vehicles	106.50	73.30

[Regulation 88 amended in Gazette 12 Jun 2015 p. 2037; 14 Jun 2016 p. 1996-7.]

89. Fees for vehicle examination in the Goldfields-Esperance region

The fees specified in the Table are payable by the owner of a vehicle for examination of the vehicle by the CEO in the Goldfields-Esperance region for the purposes of the Act.

Table

Vehicle	First examination (\$)	Subsequent examination (\$)
Motor home or trailer without brakes, motor cycle, motor carrier, vehicle with engine change	67.35	52.60
Heavy vehicle	155.60	103.05
All other vehicles	97.85	67.35

[Regulation 89 amended in Gazette 12 Jun 2015 p. 2037-8; 14 Jun 2016 p. 1997.]

As at 24 Oct 2016 Version 00-j0-01 page 53

Extract from www.slp.wa.gov.au, see that website for further information

Part 2 Licensing of vehicles

Division 8 Fees relating to vehicle licensing

r. 90

90. Fees for vehicle examination in the Great Southern and Peel regions

- The fees specified in the Table are payable by the owner of a (1) vehicle for examination of the vehicle by the CEO for the purposes of the Act.
- This regulation applies only if the examination is conducted in (2) the Great Southern region or Peel region.

Table

Vehicle	First examination (\$)	Subsequent examination (\$)
Motor home or trailer without brakes, motor cycle, motor carrier, vehicle with engine change	65.30	51.00
Heavy vehicle	150.80	99.90
All other vehicles	94.85	65.30

[Regulation 90 amended in Gazette 12 Jun 2015 p. 2038; 14 Jun 2016 p. 1994 and 1997.]

Fees for vehicle examination in the Kimberley region 91.

The fees specified in the Table are payable by the owner of a vehicle for examination of the vehicle by the CEO in the Kimberley region for the purposes of the Act.

page 54 Version 00-j0-01 As at 24 Oct 2016

Table

Vehicle	First examination (\$)	Subsequent examination (\$)
Motor home or trailer without brakes, motor cycle, motor carrier, vehicle with engine	75 25	50 05
change	75.35	58.85
Heavy vehicle	174.00	115.25
All other vehicles	109.45	75.35

[Regulation 91 amended in Gazette 12 Jun 2015 p. 2038; 14 Jun 2016 p. 1997.]

Fees for vehicle examination in the Mid West region 92.

The fees specified in the Table are payable by the owner of a vehicle for examination of the vehicle by the CEO in the Mid West region for the purposes of the Act.

Table

Vehicle	First examination (\$)	Subsequent examination (\$)
Motor home or trailer without brakes, motor cycle, motor carrier, vehicle with engine change	67.15	52.45
Heavy vehicle	155.15	102.75
All other vehicles	97.60	67.15

Road Traffic (Vehicles) Regulations 2014

Part 2 Licensing of vehicles

Division 8 Fees relating to vehicle licensing

r. 93

[Regulation 92 amended in Gazette 12 Jun 2015 p. 2038; 14 Jun 2016 p. 1998.]

93. Fees for vehicle examination in the Pilbara region

The fees specified in the Table are payable by the owner of a vehicle for examination of the vehicle by the CEO in the Pilbara region for the purposes of the Act.

Table

Vehicle	First examination (\$)	Subsequent examination (\$)
Motor home or trailer without brakes, motor cycle, motor carrier, vehicle with engine change	76.70	59.90
Heavy vehicle	177.15	117.35
All other vehicles	111.40	76.70

[Regulation 93 amended in Gazette 12 Jun 2015 p. 2038; 14 Jun 2016 p. 1998.]

93A. Fees for vehicle examination in the South West region

The fees specified in the Table are payable by the owner of a vehicle for examination of the vehicle by the CEO in the South West region for the purposes of the Act.

Table

Vehicle	First examination	Subsequent examination
	(\$)	(\$)

Extract from www.slp.wa.gov.au, see that website for further information

Vehicle	First examination (\$)	Subsequent examination (\$)
Motor home or trailer without brakes, motor cycle, motor carrier, vehicle with engine change	66.70	52.10
Heavy vehicle	154.10	102.05
All other vehicles	96.90	66.70

[Regulation 93A amended in Gazette 14 Jun 2016 p. 1994-5.]

94. Fees for vehicle examination in the Wheatbelt region

The fees specified in the Table are payable by the owner of a vehicle for examination of the vehicle by the CEO in the Wheatbelt region for the purposes of the Act.

Table

Vehicle	First examination (\$)	Subsequent examination (\$)
Motor home or trailer without brakes, motor cycle, motor carrier, vehicle with engine change	66.80	52.15
Heavy vehicle	154.25	102.15
All other vehicles	97.00	66.80

r. 95

[Regulation 94 amended in Gazette 12 Jun 2015 p. 2038-9; 14 Jun 2016 p. 1998.]

95. Fees for examination for verification of identity

(1) The fee specified in the Table for the place at which is conducted an examination of the licensed vehicle by the CEO for the purpose of verifying the vehicle's identity or specifications is payable by the vehicle's owner.

Table

Place of examination	Fee (\$)
Place other than a region mentioned in this Division	65.30
Gascoyne region	73.30
Goldfields-Esperance region	67.35
Great Southern region, Peel region	65.30
Kimberley region	75.35
Mid West region	67.15
Pilbara region	76.70
South West region	66.70
Wheatbelt region	66.80

(2) If the CEO is satisfied that a compliance plate has previously been fitted to a vehicle, but is no longer attached due to loss or damage, then the vehicle is to be taken to be fitted with a compliance plate for the purposes of subregulation (1).

[Regulation 95 amended in Gazette 12 Jun 2015 p. 2039; 14 Jun 2016 p. 1995-6.]

page 58 Version 00-j0-01 As at 24 Oct 2016

96. **Exemption for person with disability**

If the controls of a vehicle other than a heavy vehicle have been, in the opinion of a person authorised to issue a certificate of inspection in relation to the vehicle, substantially modified to enable use by a person with disability, the owner of that vehicle is exempt from the payment of fees under this Subdivision if that owner is the person for whose use the vehicle has been modified.

Subdivision 2 — Other fees relating to vehicle licensing

97. Fees for inspection stations not operated by CEO

A person authorised by the CEO to establish premises at which vehicles are examined and tested for the purposes of the Act is to pay —

- a fee of \$261.95 to establish the premises as an (a) inspection station; and
- a fee of \$131.70 each year for the renewal of the (b) authorisation.

[Regulation 97 amended in Gazette 12 Jun 2015 p. 2039; 14 Jun 2016 p. 1998.1

98. Fee payable by motor vehicle dealer or vehicle manufacturer licensing vehicle

- (1) A fee of \$12.20 is payable
 - by a motor vehicle dealer licensed under the *Motor* Vehicle Dealers Act 1973 section 15 wishing to licence a vehicle that is intended to be sold by the dealer; or
 - (b) by the operator of a business manufacturing vehicles wishing to licence a vehicle manufactured in that business.
- (2) The fee mentioned in subregulation (1) is not payable in respect of a particular vehicle if the vehicle is examined under regulation 24(1) or (2).

Road Traffic (Vehicles) Regulations 2014

Part 2 Licensing of vehicles

Division 8 Fees relating to vehicle licensing

r. 99

(3) The fee mentioned in subregulation (1) is in addition to any charge payable under regulation 53 in relation to the vehicle.

[Regulation 98 amended in Gazette 12 Jun 2015 p. 2039; 14 Jun 2016 p. 1999.]

99. Recording fees

- (1) A recording fee of \$12.10 is payable in respect of the grant or renewal of a vehicle licence for a vehicle (other than a heavy vehicle).
- (2) A recording fee of \$12.10 is payable in respect of the grant or renewal of a vehicle licence for a heavy vehicle.

[Regulation 99 amended in Gazette 12 Jun 2015 p. 2039; 14 Jun 2016 p. 1999.]

100. Transfer fee

A fee of \$16.40 is payable in respect of the transfer of a vehicle licence.

[Regulation 100 amended in Gazette 12 Jun 2015 p. 2039; 14 Jun 2016 p. 1999.]

101. Fee for issuing duplicate tax invoices for fees paid

A fee of \$9.70 is payable for a duplicate tax invoice in respect of these —

- (a) a vehicle licence renewal notice;
- (b) a vehicle licence renewal receipt;
- (c) a new vehicle licence;
- (d) a vehicle fee adjustment;
- (e) a vehicle inspection receipt;
- (f) a temporary permit for the movement of an unlicensed vehicle.

[Regulation 101 amended in Gazette 12 Jun 2015 p. 2039; 14 Jun 2016 p. 1999.]

page 60 Version 00-j0-01 As at 24 Oct 2016

Subdivision 3 — Exemptions, refunds

102. Power to give exemption or refund in exceptional circumstances

- The CEO may, if the CEO is satisfied that exceptional (1) circumstances warrant the refund or exemption being given in a particular case
 - refund all or part of a payment that has been made in (a) respect of any fee payable under this Division; or
 - in writing, exempt a person or a class of persons from (b) payment of any fee payable under this Division or from payment of part of the fee.
- (2) The CEO may, in writing given to a person exempted under subregulation (1)(b), vary or revoke the exemption.
- An exemption may be given subject to the conditions imposed (3) by the CEO and specified in the exemption.
- A person must not contravene a condition of an exemption. (4) Penalty for an offence under this subregulation: a fine of 8 PU.

Part 3 — Overseas vehicles when temporarily in Australia

103. Terms used

In this Part —

application means an application under section 22 or 24;

contract of insurance means a contract of insurance mentioned in section 22(2)(b) or 24(2)(c);

licence, in relation to an overseas vehicle, has the meaning given by section 20;

overseas vehicle has the meaning given in section 20.

104. Applications for vehicle licence, extension or renewal of vehicle licence for overseas vehicles

An application under section 22(1) or 24(1) must set out —

- (a) the full name and permanent overseas address of the owner of the vehicle; and
- (b) the owner's principal addresses while in Australia and in this State; and
- (c) a description of the vehicle that enables its identification; and
- (d) details relating to
 - (i) the arrival of the vehicle in, and the proposed removal of the vehicle out of, the Commonwealth and the State; and
 - (ii) the *Triptyque* or *Carnet de passages en douane* relating to the vehicle; and
 - (iii) the licence granted in respect of the vehicle in the country from which the vehicle is brought to Australia; and
 - (iv) the Third Party Insurance Policy required to be held in respect of the vehicle.

page 62 Version 00-j0-01 As at 24 Oct 2016

105. Prescribed standards and requirements

For sections 22(2)(d) and 24(2)(e), the standards and requirements for an overseas vehicle are the standards and requirements set out in Parts 8, 10 and 11 that apply to that kind of motor vehicle.

106. Further information

- (1) The CEO may require the applicant to give the CEO, within the time specified by the CEO, any document or information that the CEO requires to determine the application and may require the applicant to verify the information by statutory declaration.
- (2) The CEO may refuse to consider an application if the applicant does not comply with a requirement under subregulation (1) within the specified time.

107. Fees for temporary number plates

For section 26(2), the fee for the issue of a temporary number plate or set of temporary number plates is \$25.30.

[Regulation 107 amended in Gazette 12 Jun 2015 p. 2039; 14 Jun 2016 p. 1999.]

108. Return of temporary plates for overseas vehicles

The owner of an overseas vehicle for which a vehicle licence has been granted under Part 3 of the Act must return all temporary plates issued in respect of the vehicle as soon as practicable after the expiration of the vehicle licence or immediately before the vehicle leaves Australia, whichever occurs first.

Penalty:

- (a) for a first offence, a fine of 4 PU;
- (b) for a subsequent offence, a fine of 8 PU.

Modified penalty: 1 PU.

r. 109

Part 4 — Number plates

Division 1 — Preliminary

109. Terms used

In this Part —

imitation plate means —

- (a) a replica or imitation of a number plate issued by the CEO or a corresponding authority; or
- (b) an article that is so similar to a number plate issued by the CEO or a corresponding authority that it is likely to be confused with such a number plate;

name plate means a name plate issued under regulation 125(1); *ordinary plate* means a number plate issued by the CEO that is not a name plate, personalised plate, special plate or trade plate;

personalised plates —

- (a) in relation to personalised plates issued before 10 June 1988, means reflective plates consisting of no more than 7 characters, the first being a letter and the last being the letter "P";
- (b) in relation to personalised plates issued on or after 10 June 1988, means reflective plates consisting of no more than 6 characters, the first being a letter;

reflective plate means a number plate that has —

- (a) non-reflective identifying characters superimposed on a reflective background; or
- (b) reflective identifying characters superimposed on a non-reflective background;

special plate means a special plate issued under regulation 125(1);

trade plate means a number plate of a kind mentioned in regulation 132.

page 64 Version 00-j0-01 As at 24 Oct 2016

110. Power to give exemption or refund in exceptional circumstances

- (1) If the CEO is satisfied that exceptional circumstances warrant the refund or exemption being given in a particular case the CEO may, in that case –
 - refund all or part of a payment that has been made in (a) respect of any fee payable under this Part; or
 - in writing, exempt a person or class of person from (b) payment of any fee payable under this Part or from payment of part of a fee.
- (2) The CEO may, in writing given to a person exempted under subregulation (1)(b), vary or revoke the exemption.
- An exemption may be given subject to the conditions imposed (3) by the CEO and specified in the exemption.
- (4) A person must not contravene a condition of an exemption. Penalty for an offence under this subregulation: a fine of 8 PU.

Division 2 — Number plates generally

111. **CEO** to provide number plates

- The CEO must provide and issue number plates for each vehicle (1) that is licensed under Part 2 of the Act.
- (2) Subregulation (1) does not apply to
 - a vehicle which is being, or is to be, operated as a taxi using taxi plates issued under the Taxi Act 1994; or
 - a taxi-car licensed under the *Transport Co-ordination* (b) Act 1966; or
 - an omnibus licensed under the Transport Co-ordination (c) Act 1966 (not being an omnibus operated by the Western Australian Government Railways Commission).

Part 4 Number plates

Division 2 Number plates generally

r. 112

(3) Whether or not a fee or charge is payable or paid under this Part for a number plate, each number plate remains the property of the CEO.

112. Fees for issue, reissue, replacement of certain number plates

These fees are payable —

- (a) for the issue of ordinary plates except if paragraph (b) or (d) applies \$25.30;
- (b) for the re-issue of ordinary plates which have been returned under regulation 113(1), (2) or (3) (other than plates to replace existing plates bearing the same characters) \$16.60;
- (c) upon application for the issue of personalised plates \$104.60;
- (d) upon application for the issue of plates to replace ordinary plates bearing the same characters \$29.20;
- (e) upon application for the issue of plates to replace personalised plates bearing the same characters without the letter "P" previously required by the repealed *Road Traffic (Licensing) Regulations 1975* \$80.50;
- (f) upon application for issue of name plates \$955.00;
- (g) upon application for the issue of special plates or name plates to replace special plates or name plates bearing the same characters
 - (i) for premium material plates \$231.30;
 - (ii) for standard metal plates \$114.30.

[Regulation 112 amended in Gazette 12 Jun 2015 p. 2039; 14 Jun 2016 p. 1999.]

113. Return of number plates

(1) A number plate issued by the CEO for a vehicle must be returned to the CEO by a responsible person for, or other person in possession of, the vehicle —

page 66 Version 00-j0-01 As at 24 Oct 2016

Division 2

- if the licence is cancelled or a licence holder of the (a) vehicle is disqualified from holding a vehicle licence, as soon as practicable after the cancellation or disqualification; or
- if the licence has expired (b)
 - in the case of a seasonal heavy vehicle licence, within one year of the expiry of the licence; and
 - (ii) in any other case, within 3 months of the expiry of the licence.

Penalty:

- (a) for a first offence, a fine of 4 PU;
- for a subsequent offence, a fine of 8 PU. (b)

Modified penalty: 2 PU.

(2) If a defect notice is in force for a vehicle, the CEO may, by notice served on a responsible person for, or other person in possession of, that vehicle, require the return of a number plate issued by the CEO for the vehicle within 14 days or a later time specified in the notice and the person upon whom a notice is served must comply with the notice.

Penalty:

- (a) for a first offence, a fine of 4 PU;
- (b) for a subsequent offence, a fine of 8 PU.

Modified penalty: 2 PU.

- The CEO is not to issue personalised plates, special plates or (3) name plates to replace ordinary plates previously issued for a vehicle unless the ordinary plates are returned to the CEO.
- (4) The CEO is not to issue ordinary plates to replace personalised plates, special plates or name plates previously issued for a vehicle unless the personalised plates, special plates or name plates, as the case may be, are returned to the CEO, unless subregulation (1) applies.

Part 4 Number plates

Division 2 Number plates generally

r. 114

(5) A responsible person for a vehicle who removes from the vehicle, while it has a current licence, personalised plates, special plates or name plates must obtain a set of ordinary plates from the CEO and affix those plates to the vehicle.

Penalty for an offence under this subregulation:

- (a) for a first offence, a fine of 4 PU;
- for a subsequent offence, a fine of 8 PU. (b)

Modified penalty for an offence under this subregulation: 1 PU.

114. Transfer of certain plates

- (1) A person to whom a set of special plates or name plates has been issued may, with the approval of the CEO, and on payment of a fee of \$17.40, transfer those plates to another vehicle owned by the person.
- (2) A person to whom a set of personalised plates has been issued may, with the approval of the CEO, and on payment of a fee of \$17.40, transfer those plates to another vehicle owned by the person or by a member of the person's immediate family.

[Regulation 114 amended in Gazette 12 Jun 2015 p. 2039; 14 Jun 2016 p. 1999.1

115. Replacement of stolen, lost number plates

- If a number plate issued by the CEO for a vehicle is stolen or (1) otherwise lost, a responsible person for the vehicle must, as soon as practicable after becoming aware of that happening, notify the CEO in writing or in any other manner approved by the CEO of that happening.
- If a stolen or lost number plate is an ordinary number plate the (2) CEO must, on the return of each other plate in the set that was not stolen or lost and on payment of the relevant fee under regulation 112, issue a replacement set of number plates for the vehicle.
- If a stolen or lost number plate is from a set of (3)

As at 24 Oct 2016 page 68 Version 00-j0-01

- Number plates generally
- special plates; or (a)
- (b) name plates; or
- (c) personalised plates,

the CEO must, on the return of each other plate in the set that was not stolen or lost and on payment of the relevant fee under regulation 112, issue a replacement set of number plates that is of the same type or class, and bearing the same characters, as the set of plates being replaced.

116. Replacement of dilapidated, damaged number plates

- (1) If a number plate issued by the CEO for a vehicle has become dilapidated or is damaged so as to render it illegible, a responsible person for the vehicle must return the plate and each other plate in the set to the CEO.
- (2) If the returned set is a set of ordinary number plates, the CEO must, on payment of the relevant fee under regulation 112, issue a replacement set of number plates either bearing the same characters as those in the returned set or different characters, as the CEO thinks fit.
- (3) If the returned set is a set of
 - special plates; or
 - (b) name plates; or
 - personalised plates, (c)

the CEO must, on payment of the relevant fee under regulation 112, issue a replacement set of number plates that is of the same type or class, and bearing the same characters, as the set of plates being replaced.

117. Number plate content, colour

Subject to this regulation and to regulations 125, 127, 133 and 362(2), number plates issued by the CEO must display the expression "W.A." or "Western Australia" and other words, letters and numerals as the CEO determines.

As at 24 Oct 2016 page 69 Version 00-j0-01

Part 4 Number plates

Division 2 Number plates generally

r. 118

- (2) Number plates issued by the CEO may display a letter or letters approved by the CEO indicating the local government district in which a responsible person for the vehicle resides, together with a numeral or numerals and must in addition have the expression "W.A." or "Western Australia", displayed above the letter or letters, numeral or numerals, or contained in any words displayed under subregulation (1), on the number plate.
- (3) Any number plate mentioned in subregulation (2) issued to a responsible person residing in a local government district that is a shire, must have enamelled or painted in the same colour as the lettering and numerals, a circular figure in the shape of a disc of approximately 38 mm in diameter, between the lettering and the numerals unless the letters on the number plate indicating the district are not duplicated in any other district in which case the CEO may issue a number plate without the circular figure in the shape of a disc.

118. Surrender of non-reflective plates

- (1) The CEO may, by notice served on a licence holder of a vehicle, require the licence holder to surrender to the CEO any number plates issued by the CEO for the vehicle, other than special plates, specified in the notice that are not reflective plates.
- (2) The CEO must issue to a licence holder served with a notice under subregulation (1) a set of reflective plates by way of replacement but only on payment of the relevant fee payable under regulation 112 for the issue of the plates.
- (3) The CEO may, by notice served on a licence holder of an interchangeable semi-trailer the licence for which was granted on payment of a reduced fee in accordance with a direction of the CEO under regulation 82, require the licence holder to surrender to the CEO any number plates issued by the CEO for the vehicle and specified in the notice.
- (4) The CEO must issue to a licence holder served with a notice under subregulation (3) a set of number plates with the letters "IT" and the word "interchangeable" on the plate by way of

page 70 Version 00-j0-01 As at 24 Oct 2016

- replacement but only on payment of the relevant fee payable under regulation 112 for the issue of the plates.
- (5) For the purposes of subregulations (1) and (3), and without affecting the *Interpretation Act 1984* section 76, a notice may be served on a licence holder by leaving the notice addressed to the licence holder, without stating the licence holder's name or address, in, on or attached to the vehicle to which are affixed the number plates to which the notice relates.
- A licence holder must, within 14 days after being served with a (6) notice under subregulation (1) or (3) surrender to the CEO the number plates specified in the notice.

Penalty for an offence under this subregulation:

- for a first offence, a fine of 4 PU; (a)
- for a subsequent offence, a fine of 8 PU. (b)

Modified penalty for an offence under this subregulation: 2 PU.

119. Number plate to be fixed on vehicle

- A responsible person for, or a person in charge of, a vehicle (1) must ensure that each number plate issued for the vehicle by the CEO or a corresponding authority is rigidly fixed to the vehicle, kept rigidly fixed to the vehicle and displayed in accordance with the applicable provisions of subregulations (2), (3) and (4). Penalty:
 - for a first offence, a fine of 4 PU; (a)
 - for a subsequent offence, a fine of 8 PU. (b)

Modified penalty: 2 PU.

A number plate issued by the CEO or a corresponding authority (2) for a motor cycle, trailer or jinker must be fixed and kept in a conspicuous place on the back of the vehicle, in an upright position and so that the characters on the plate are clearly visible and legible during the daytime and at night.

Road Traffic (Vehicles) Regulations 2014

Part 4 Number plates

Division 2 Number plates generally

r. 120

- If a motor vehicle other than a motor cycle, trailer or jinker has duplicate number plates issued for the vehicle by the CEO or a corresponding authority, one number plate must be fixed and kept in a conspicuous place at the front of the vehicle, and the other must be fixed and kept in a conspicuous place on the back of the vehicle, in an upright position and so that the characters on the plates are clearly visible and legible during the daytime and at night.
- A special plate that consists only of the expression "W.A.", or (4) "Western Australia", and numerals, must be mounted on the vehicle within a reflective frame supplied by the CEO that provides a border of not less than 10 mm around the perimeter of the special plate.
- (5) In subregulations (2) and (3) —

jinker means a vehicle —

- with an axle or axle group that is built to support part of a load; and
- that is connected to the vehicle in front of it by a pole or (b) cable or the load itself, if any.

120. Preventing effective identification of number plate

In this regulation — (1)

> **ID** prevention state, in relation to a plate on a vehicle, means that -

- the plate is bent in a way that prevents the whole or a (a) part of a character on the plate from being read at any time when the vehicle is used or driven; or
- the plate's angle is changed in a way that prevents the (b) whole or a part of a character on the plate from being read at any time when the vehicle is used or driven; or
- the plate or any part of the plate is covered, altered or otherwise obscured in a way that prevents the whole or part of a character on the plate from being read at any time when the vehicle is used or driven; or

As at 24 Oct 2016 page 72 Version 00-j0-01

- (d) a character or a part of a character on the plate is covered, altered or otherwise obscured in a way that prevents the whole or part of a character on the plate from being read at any time when the vehicle is used or driven; or
- (e) the plate is affected in a way that prevents the whole or part of a character on the plate from being read from one or more positions, even though the character can be read from one or more other positions, at any time when the vehicle is used or driven;

obscuring device means a device the use or operation of which would result in a plate on a vehicle being in an ID prevention state but does not include —

- (a) a tow ball fitted to the rear of a vehicle; or
- (b) a bicycle rack fitted to the rear of a vehicle; or
- (c) a bicycle carried on a bicycle rack fitted to the rear of a vehicle;

obscuring device action, in relation to a vehicle, means —

- (a) installing an obscuring device in or on the vehicle; or
- (b) causing an obscuring device to be installed in or on the vehicle; or
- (c) otherwise providing an obscuring device for the vehicle;

plate means a number plate or identification tablet issued by the CEO or a corresponding authority;

read, in relation to a plate on a vehicle, means read from the vehicle's exterior.

- (2) A responsible person for a vehicle must not allow the vehicle to be used or driven unless the whole of each character on a plate on the vehicle can be read whenever the vehicle is used or driven.
- (3) A responsible person for a vehicle must not allow the vehicle to be used or driven if a plate on the vehicle is in an ID prevention state.

Part 4 Number plates

Division 2 Number plates generally

r. 120

- (4) A responsible person for a vehicle must not take obscuring device action in relation to the vehicle.
- (5) A responsible person for a vehicle must not allow the vehicle to be used or driven if an obscuring device is installed in or on the vehicle or is otherwise provided for the vehicle.
- (6) A person in charge of a vehicle must not use or drive the vehicle unless the whole of each character on a plate on the vehicle can be read whenever the vehicle is used or driven.
- (7) A person in charge of a vehicle must not use or drive the vehicle if a plate on the vehicle is in an ID prevention state.
- (8) A person in charge of a vehicle must not use or drive the vehicle if an obscuring device is installed in or on the vehicle or is otherwise provided for the vehicle.
- (9) A person in charge of a vehicle must not use or operate an obscuring device at any time so as to prevent the whole or part of a character on the plate from being read at any time when the vehicle is used or driven.
- (10) A person does not commit an offence under subregulation (2), (3), (6) or (7) if the thing that is preventing the whole or part of a character on the plate from being read is
 - (a) a tow ball fitted to the rear of the vehicle; or
 - (b) a bicycle rack fitted to the rear of the vehicle; or
 - (c) a bicycle carried on a bicycle rack fitted to the rear of the vehicle.
- (11) A person does not commit an offence under subregulation (3) or (7) in relation to the covering of a plate or a character if the plate or character is covered by a transparent film or cover that
 - (a) is of a type approved by the CEO as being non-reflective; and

page 74 Version 00-j0-01 As at 24 Oct 2016

Division 2

- bears the name of its manufacturer and its serial or other (b) identification number in a conspicuous place, but not so as to obscure the characters on the number plate; and
- is kept clean, in good condition and free from discoloration, heavy scratching and any marking other than those referred to in paragraph (b).

Penalty for an offence under subregulation (2), (3), (4), (5), (6), (7), (8) or (9): a fine of 24 PU.

Modified penalty for an offence under subregulation (2), (3), (4), (5), (6), (7), (8) or (9): 20 PU.

121. No painting or interfering with number plates

A person must not paint or otherwise interfere with, or permit any other person to paint or interfere with, a number plate issued for a vehicle by the CEO or a corresponding authority unless the number plate is being —

- (a) reinstated to its original condition; or
- (b) labelled for compliance with regulation 362(2).

Penalty:

- for a first offence, a fine of 4 PU; (a)
- for a subsequent offence, a fine of 8 PU. (b)

Modified penalty: 2 PU.

122. Seizure of number plates

A police officer may seize and take possession of a number plate that the officer has reasonable grounds to believe —

- has not been issued in connection with a current vehicle licence; or
- is fixed to a vehicle other than that for which it was (b) issued; or
- should have been returned to the CEO under these (c) regulations or a notice under these regulations.

Part 4 Number plates

Division 2 Number plates generally

r. 123

123. Restriction on manufacture, sale or supply of imitation plates

A person must not manufacture, sell or supply an imitation plate in this State except under written authorisation granted by the CEO.

Penalty:

- for a first offence, a fine of 4 PU; (a)
- for a subsequent offence, a fine of 8 PU. (b)

Modified penalty: 1 PU.

124. Seizure and disposal of imitation plates

- (1) A police officer may seize and take possession of
 - any imitation plate that the officer has reasonable grounds to believe has been manufactured, sold or supplied contrary to regulation 123; or
 - any imitation plate that is fixed to a vehicle. (b)
- (2) The CEO may, with the approval of a JP, cause an imitation plate seized under this regulation to be destroyed, whether or not any person has been convicted of or charged with an offence under regulation 123 in connection with the plate.
- When, or as soon as practicable after, an imitation plate is seized (3) under this regulation, a police officer must serve the owner of the vehicle from which it was seized with a notice that informs the person —
 - (a) that the plate is liable to be destroyed; and
 - (b) that the person may make written representations to the CEO in relation to the plate within 10 days after service of the notice.
- (4) At any time after the expiration of 14 days from service of the notice under subregulation (3) the CEO may apply to a JP for approval to destroy the imitation plate.

Version 00-j0-01 As at 24 Oct 2016 page 76

- (5) The application must be accompanied by copies of any representations received under subregulation (3)(b) in relation to the plate.
- The JP, after considering the application, the representations (if (6) any), and the need (if any) for the plate to be retained for evidentiary purposes, may —
 - (a) approve of the destruction of the plate; or
 - direct that the plate be returned to the person from whom (b) it was seized; or
 - (c) authorise the continued retention of the plate for evidentiary purposes.
- A person is not entitled to payment by way of compensation or restitution in respect of the seizure, retention or destruction of an imitation plate under this regulation or court order.

Division 3 — Name plates and special plates

125. Name plates or special plates not for certain vehicles

- (1) The CEO may issue a number plate that is a special plate or a name plate.
- (2) The CEO must not issue a special plate or a name plate for these vehicles —
 - (a) a taxi;
 - (b) an omnibus;
 - a vehicle with a seasonal heavy vehicle licence.

126. Special plate content and colour

Special plates may consist of —

a non-reflective plate containing the expression "W.A." or "Western Australia" in white arranged vertically on the left of the plate and white numerals arranged horizontally on a black background; or

Part 4 Number plates

Division 3 Name plates and special plates

r. 127

- (b) a unique series consisting of the trade name of a particular make or model of vehicle in black letters on a white reflective background; or
- (c) a unique series, other than a unique series mentioned in paragraph (b), consisting of
 - (i) a reflective background containing the words, letters, numerals, symbols or logo approved by the CEO in the colours approved by the CEO; or
 - (ii) reflective words, letters, numerals, symbols or logo on a non-reflective background approved by the CEO in the colours approved by the CEO.

127. Name plate content and colour

Name plates may consist of a reflective background containing the expression "W.A." or "Western Australia" in blue arranged horizontally at the top of the plate and the number of letters that constitute a name or a combination of name or acronym chosen by the applicant with the approval of the CEO.

128. Disposal of right to display special plates

The CEO may on behalf of the Crown in right of the State dispose of the right to display special plates by public auction or public tender or private treaty.

129. Right to display special plates, name plates

- (1) The CEO must issue to a person who is entitled to the right to display a special plate or name plate a certificate in a form approved by the CEO.
- (2) The CEO must also issue to a person who is entitled to the right to display a special plate mentioned in regulation 126(a), a miniature of the special plate in a size determined by the CEO.
- (3) A person who is entitled to the right to display a special plate or name plate may transfer that entitlement.

page 78 Version 00-j0-01 As at 24 Oct 2016

- (4) A transfer for the purposes of subregulation (3) must be by instrument in writing in duplicate in a form approved by the CEO and signed by the seller and the buyer.
- (5) The seller of a right to display a special plate or name plate must, within 14 days of the execution of the instrument of transfer by the seller, lodge with the CEO —
 - (a) the duplicate of the instrument of transfer of the plate; and
 - the plate itself if not held by the CEO; and (b)
 - (c) the certificate issued by the CEO in respect of the right to display the plate.

Penalty:

- for a first offence, a fine of 4 PU; (a)
- (b) for a subsequent offence, a fine of 8 PU.

Modified penalty: 1 PU.

- The buyer of the right to display a special plate or name plate (6) must provide to the CEO —
 - (a) the original of the instrument of transfer of the right to display the plate; and
 - notification of the vehicle in respect of which the plate is (b) to be displayed; and
 - payment of the relevant fee under regulation 130. (c)
- (7) The CEO must, if subregulation (6) is complied with, issue to the buyer of the right to display a special plate or name plate —
 - (a) a certificate evidencing the right; and
 - in the case of special plates mentioned in (b) regulation 126(a), a miniature of the special plates in a size determined by the CEO; and
 - the special plates, unless retained under regulation 131. (c)

Part 4 Number plates

Division 3 Name plates and special plates

r. 130

130. Fees for transfer of right to display special, name plates

- (1) These fees are payable for the transfer of the right to display a special plate
 - (a) single digit numeral special plates \$10 206.80;
 - (b) 2 digit numeral special plates \$2 042.00;
 - (c) 3 digit numeral special plates \$1 016.30;
 - (d) any other number of digit special plates \$203.00;
 - (e) unique series special plates referred to in regulation 126(b) \$2 042.00;
 - (f) unique series special plates referred to in regulation 126(c) \$88.70.
- (2) The fee payable for the transfer of the right to display a name plate is \$509.60.
- (3) Despite subregulations (1) and (2), the fee payable for the transfer of the right to display a special plate or a name plate
 - (a) under an agreement or order under the *Family Law*Act 1975 (Commonwealth) or the *Family Court*Act 1997, is \$21.00; or
 - (b) to a beneficiary by a trustee or other person in a fiduciary capacity under a trust whether express or implied, is \$21.00.
- (4) If
 - (a) the right to display a special plate or name plate is owned by a body corporate; and
 - (b) the CEO is of the opinion that there has been a significant change in the ownership or control of the body corporate,

the right to display the special plate or name plate is to be taken to have been transferred and the CEO must require the owner of the right to display the special plate or name plate to pay the

page 80 Version 00-j0-01 As at 24 Oct 2016

relevant fee under subregulation (1), (2) or (3) in respect of the transfer.

[Regulation 130 amended in Gazette 12 Jun 2015 p. 2039-40; 14 Jun 2016 p. 1999-2000.]

131. Retention of special plates, name plates by CEO

- If the person who is entitled to the right to display a special (1) plate or name plate on a vehicle does not nominate a licensed vehicle on which the plate is to be used as a number plate the plate must be retained by the CEO.
- A fee of \$18.10 is payable for the storage of a special plate (2) retained by the CEO under subregulation (1).
- If the person who is entitled to the right to display a special (3) plate or name plate on a vehicle does not pay the fee under subregulation (2) for 3 consecutive years the CEO may by notice served on that person and published in a newspaper circulating throughout the State notify the person that unless all the outstanding fees are paid on or before the date specified in the notice the person's entitlement to the right to display the plate will cease.
- If a person does not comply with the requirements of a notice under subregulation (3), the person's entitlement to the right to display the plate ceases with effect from the date specified in the notice.

Division 4 — Trade plates for unlicensed vehicles

132. Who may be issued trade plates

For section 13(2), the classes of persons who may be issued number plates for use on an unlicensed vehicle are these —

- manufacturers of vehicles: (a)
- dealers in vehicles: (b)
- registered used car dealers; (c)

Trade plates for unlicensed vehicles

- r. 133
- (d) persons carrying on the business of a repairer of motor vehicles;
- (e) persons carrying on the business of transporting motor vehicles on behalf of
 - (i) a manufacturer or dealer in new motor vehicles;
 - (ii) a registered used car dealer;
- (f) vehicle body builders;
- (g) persons carrying on any of these kinds of business in relation to vehicles
 - (i) window tinting;
 - (ii) applying graphics or signage;
 - (iii) installing or repairing audio, security or communications equipment;
 - (iv) vehicle detailing;
 - (v) customs brokerage.

133. Trade plate content, colour

The characters on a trade plate must comprise a combination of letters and numerals approved by the CEO, with the expression "W.A." or "Western Australia", above, and the word, "Trade", below that combination and must be enamelled or painted on the plate in the colour and on the background approved by the CEO.

134. Fees for trade plates

- (1) These fees are payable for issue of trade plates
 - (a) \$34.00 for a set of replacement plates bearing the same characters as the set of plates being replaced; and
 - (b) \$32.10 for a set of plates in any other case.
- (2) In addition, a deposit of \$500.00 is payable in respect of each set of plates.

page 82 Version 00-j0-01 As at 24 Oct 2016

- r. 135
- (3) A fee of \$47.20 is payable annually for the use and possession of a set of trade plates.
- (4) The fee payable under subregulation (3) must be paid before the start of the year to which it relates.
- (5) Subject to subregulation (6) and regulation 135(2)(c), if the person to whom a set of trade plates is issued returns those plates to the CEO, the CEO must refund to the person the deposit paid in respect of those plates.
- If trade plates are not returned to the CEO within 15 days after (6) the end of the period for which the annual fee was last paid in respect of those plates, the CEO is to keep the deposit paid for the plates.

[Regulation 134 amended in Gazette 12 Jun 2015 p. 2040; 14 Jun 2016 p. 2000.1

135. Replacement of lost, stolen, dilapidated, damaged trade plates

- If a trade plate or a set of trade plates is stolen or otherwise lost, (1) the person to whom that plate or set of plates was issued must, as soon as practicable after becoming aware of that happening, notify the CEO in writing or in any other manner approved by the CEO of that happening in which case —
 - (a) the CEO is to keep the deposit paid for the plates; and
 - the CEO must issue a replacement set of trade plates (b)
 - on the return of each plate in the set that was not stolen or lost; and
 - (ii) on payment of a further deposit of \$500.00 together with the fee mentioned in regulation 134(1)(b);

and

the annual fee paid in respect of the replaced set of (c) plates must be taken to be the annual fee for the

Division 4

Trade plates for unlicensed vehicles

r. 136

replacement set of trade plates which has already been paid.

- (2) If a trade plate has become dilapidated or is damaged so as to render it illegible
 - the person to whom the plate was issued must return the plate and each other plate in the set to the CEO; and
 - the CEO must, on payment of the fee mentioned in (b) regulation 134(1)(a) or (b) (whichever is relevant in the case), issue a replacement set of trade plates either bearing the same characters as the set of plates being replaced or different characters, as the CEO thinks fit; and
 - in either case the annual fee and the deposit paid in respect of the replaced set of plates must be taken to be the annual fee and the deposit for the replacement set of trade plates which has already been paid.

136. Labels for trade plates

- (1) The CEO must, on payment of an annual fee under regulation 134(3), issue in respect of each trade plate an adhesive label to be attached to the plate indicating the month and year in which the annual fee will next become payable in respect of the use and possession of the plate.
- (2) The CEO must issue an adhesive label under subregulation (1), without requiring payment of a further annual fee
 - for each plate in a replacement set of trade plates issued under regulation 135(1); or
 - (b) for each replacement trade plate or each plate in a replacement set of trade plates issued under regulation 135(2).
- A person must not use or permit to be used on any vehicle a (3) trade plate to which an adhesive label issued under this regulation for the plate is not conspicuously affixed.

As at 24 Oct 2016 page 84 Version 00-j0-01

Penalty:

- (a) for a first offence, a fine of 4 PU;
- (b) for a subsequent offence, a fine of 8 PU.

Modified penalty: 1 PU.

(4) A person must not use or permit to be used on any vehicle a trade plate if the period for which the annual fee was last paid for the plate has expired.

Penalty for an offence under this subregulation:

- (a) for a first offence, a fine of 4 PU;
- (b) for a subsequent offence, a fine of 8 PU.

Modified penalty for an offence under this subregulation: 1 PU.

137. Vehicle standards and requirements for use of trade plates

- (1) For section 13(3)(d), a trade plate must not be used on an unlicensed vehicle unless
 - (a) the vehicle complies, in every respect, with the standards and requirements set out in Parts 8, 10 and 11 that apply to that kind of motor vehicle; or
 - (b) the vehicle complies with subregulation (2) even though it does not comply with paragraph (a); or
 - (c) the vehicle is an agricultural machine that complies with subregulation (3) even though it does not comply with paragraph (a).

Penalty:

- (a) for a first offence, a fine of 4 PU;
- (b) for a subsequent offence, a fine of 8 PU.

Modified penalty: 1 PU.

- (2) A motor vehicle with only a cab and chassis or that could be licensed as of Class A under regulation 34 except that it does not have a compliance plate fitted to it must have
 - (a) effective steering, brakes and suspension (if fitted); and

As at 24 Oct 2016 Version 00-j0-01 page 85

Part 4

Number plates

Division 4

Trade plates for unlicensed vehicles

r. 137

- (b) a driver's seat situated so that the driver has a full and uninterrupted view of the road and any traffic ahead and on each side of the driver; and
- (c) wheels and tyres or rubber tracks; and
- (d) mudguards for each wheel or mudflaps for the rear wheels; and
- (e) lights at the front and rear; and
- (f) reflectors at the rear; and
- (g) a means of transmitting power from the engine to the drive wheels; and
- (h) a structure that will not fail when the vehicle is used for the purpose for which it was designed.
- (3) An agricultural machine that does not comply with the standards and requirements set out in Parts 8, 10 and 11 that apply to that kind of motor vehicle must
 - (a) comply with subregulation (2)(a), (b), (c), (f), (g) and (h); and
 - (b) have lights at the front (if the machine is used in the daytime) and lights at the front and rear (if the machine is used at night); and
 - (c) be
 - (i) not more than 2.5 m wide, 4.3 m high and 12 m long and comply with any applicable requirements of Part 8 Divisions 1, 2 and 3 except for regulations 171 to 178; or
 - (ii) more than 2.5 m but not more than 3.5 m wide and not more than 4.3 m high and 12 m long and
 - (I) comply with each mass, dimension or loading requirement that applies to the vehicle; and
 - (II) if driven at night on a road, fitted with the lights and reflectors that must be

page 86 Version 00-j0-01 As at 24 Oct 2016

- fitted to the vehicle under these regulations and have those lights lit; and
- (III)not used on a road within the metropolitan region during peak hours;

or

- more than 3.5 m but not more than 6 m wide and (iii) not more than 4.3 m high and 12 m long and
 - comply with each mass, dimension or loading requirement that applies to the vehicle; and
 - (II)not used on a road without the prior written approval of the Commissioner of Main Roads;

or

- (iv) more than 4.3 m but not more than 4.6 m high and not used on a road without the prior written approval of each corporation, as defined in the Electricity Corporations Act 2005 section 3(1), whose property for the transmission and distribution of electricity may be at risk of damage by the vehicle's use on the road.
- (4) Regulation 232 does not apply to a motor vehicle bearing trade plates driven on a road if the vehicle complies with the requirements of subregulation (2).

138. Purposes of use of vehicle with trade plates

For section 13(3)(d), trade plates may be used on an unlicensed vehicle only if —

- (a) the vehicle is driven by or in the presence of, the person to whom the plates were issued (the *holder*) or an employee of the holder, or is driven by a person authorised by the holder; or
- (b) the vehicle is not, without the special authority of the Minister, used for the purpose of being driven from

As at 24 Oct 2016 page 87 Version 00-j0-01

place to place, for the purpose of seeking a buyer, or advertising or of general demonstration; or

- (c) the vehicle is not used to carry goods other than
 - goods essential for the operation of the vehicle; (i)
 - (ii) goods for the comfort of the person or persons travelling in the vehicle; or
 - (iii) other vehicles in accordance with paragraph (d)(vii); or
 - (iv) goods belonging to the holder or a customer of the holder of trade plates being transported to or from the holder or the customer;

or

- (d) the vehicle is being used for any of these purposes
 - trial after completion or repair;
 - (ii) delivery to or from a manufacturer, dealer or repairer or their agent;
 - (iii) being driven from the premises of a dealer to that of an intending buyer for the purpose of trial mentioned in subparagraph (i);
 - (iv) trial by an intending buyer or an agent of the buyer, for an unbroken period not exceeding 24 hours;
 - (v) delivery to a buyer after sale;
 - (vi) being driven to or from an inspection station for the purpose of being examined or tested;
 - (vii) being driven to or from and, if the vehicles have the same owner, carrying another vehicle or vehicles to or from an Agricultural Show, an Agricultural Field Day or a Motor Show, for the purpose of exhibiting the vehicle or vehicles;
 - (viii) having its windows tinted;
 - (ix) having graphics or signage applied;

As at 24 Oct 2016 page 88 Version 00-j0-01

Number plates

Part 4

Trade plates for unlicensed vehicles

Division 4 r. 139

- (x) having audio, security or communications equipment installed or repaired;
- (xi) being detailed;
- (xii) being driven by a customs broker for the purpose of a brokerage arrangement in relation to the vehicle.

139. Trade plate to be fixed on vehicle

Regulation 119 applies to a trade plate as if a trade plate were a number plate for the purposes of that regulation.

140. Seizure of trade plates

A police officer may seize and take possession of a trade plate if the officer has reasonable grounds to believe —

- (a) that the plate is being used in a way that does not comply with a requirement specified in writing by the CEO under section 13(2); or
- (b) that regulation 136(3) or (4), 137 or 138 has not been, or is not being, complied with in relation to the plate or the vehicle bearing the plate.

As at 24 Oct 2016 Version 00-j0-01 page 89

Part 5 — Vehicle and engine identification numbers

141. Vehicle identification number

- (1) The CEO may assign a VIN to a motor vehicle, trailer or semi-trailer manufactured on or after 1 January 1989, if
 - (a) the vehicle does not have a VIN and the CEO is satisfied that a VIN is necessary for identifying the vehicle; or
 - (b) the vehicle's VIN has been or appears to have been, altered, defaced, obliterated or removed and the CEO is satisfied that a VIN is necessary for identifying the vehicle.
- (2) If a VIN is assigned, the owner of the vehicle must ensure
 - (a) that the number is marked on the vehicle in the location and in the manner directed by the CEO, having regard to the requirements of regulation 274; and
 - (b) that upon being stamped, the vehicle is produced to the CEO for inspection of the VIN.

Penalty: for an offence under this subregulation:

- (a) for a first offence, a fine of 4 PU;
- (b) for a subsequent offence, a fine of 8 PU.

Modified penalty for an offence under this subregulation: 1 PU.

142. Engine identification number

- (1) A responsible person for, or a person in charge of, a motor vehicle of which the engine or an engine part, bearing the vehicle's engine identification number, is changed or replaced must, within 7 days after the change or replacement, give to the CEO a notice in writing setting out these things
 - (a) the date of the change or replacement of the engine or engine part;
 - (b) the make and the licence number of the motor vehicle;

- the name and address of the responsible person for the motor vehicle;
- (d) the engine identification number on the engine or engine part so changed or replaced;
- the engine identification number (if any) on the engine (e) or engine part substituted for that changed or replaced;
- the name and address of the person from whom the (f) substituted engine or engine part was obtained.

Penalty:

- (a) for a first offence, a fine of 4 PU;
- for a subsequent offence, a fine of 8 PU. (b)

Modified penalty: 1 PU.

- (2) The CEO may assign an engine identification number for a motor vehicle if
 - the motor vehicle does not have an engine identification (a) number; or
 - the motor vehicle's engine identification number has (b) been or appears to have been, altered, defaced, obliterated or removed.

and if the CEO is satisfied that an engine identification number is necessary for identifying the engine of the motor vehicle.

- If an engine identification number is assigned, a responsible (3) person for, or a person in charge of, the vehicle must ensure
 - that the number is marked on the vehicle in the location and in the manner directed by the CEO, having regard to the requirements of regulation 274; and
 - that upon being stamped, the vehicle is produced to the (b) CEO for inspection of the number.

Penalty:

for a first offence, a fine of 4 PU; (a)

As at 24 Oct 2016 Version 00-j0-01 page 91

- (b) for a subsequent offence, a fine of 8 PU.
- Modified penalty: 1 PU.
- (4) A person must not use, or permit any other person to use, a motor vehicle if
 - (a) the motor vehicle does not have an engine identification number; or
 - (b) the motor vehicle's engine identification number has been, or appears to have been, altered, defaced, obliterated or removed.

Penalty:

- (a) for a first offence, a fine of 4 PU;
- (b) for a subsequent offence, a fine of 8 PU.

Modified penalty: 1 PU.

- (5) A person does not commit an offence under subregulation (4) if a person has applied and is waiting for an engine identification number to be assigned for the motor vehicle.
- (6) A person must not, without the CEO's written approval
 - (a) alter, deface, obliterate or remove an engine identification number; or
 - (b) mark on or affix to the engine of a motor vehicle any mark, number or letter purporting or intended to be, or that is a colourable imitation of, an engine identification number.

Penalty for an offence under this subregulation:

- (a) for a first offence, a fine of 4 PU;
- (b) for a subsequent offence, a fine of 8 PU.

Modified penalty for an offence under this subregulation: 2 PU.

[Part 6 (r. 143-145) deleted in Gazette 24 Jun 2016 p. 2343.]

page 92 Version 00-j0-01 As at 24 Oct 2016

Part 7 — Written-Off Vehicle Register

Division 1 — Preliminary

146. Terms used

In this Part, unless the contrary intention appears assessor, in relation to a vehicle, means —

- the insurer (if any) of the vehicle; or
- (b) an insurer, dealer or wrecker who has possession or control of the vehicle and who is in a position to assess whether the vehicle is a write-off;

dealer means a person —

- who carries on any class or description of business that is prescribed in the *Motor Vehicle Dealers (Licensing)* Regulations 1974 regulation 8; or
- who carries on the business of hiring vehicles, if the (b) right to buy the vehicle is not included in that hiring; or
- whose ordinary business is not that of buying or selling (c) vehicles but who carries on or acts in that business only for one or more of these purposes
 - for the purpose of the hiring, under a hire-purchase agreement, of the vehicle bought or sold:
 - for the purpose of effectuating a security over the (ii) vehicle bought or sold;
 - for the purpose of the hiring, if the right to buy (iii) the vehicle is not included in that hiring, of the vehicle bought or sold;
 - for the purpose of disposing of a vehicle acquired (iv) by the person in connection with a purpose mentioned in subparagraph (i), (ii) or (iii);

As at 24 Oct 2016 Version 00-j0-01 page 93 r. 147

Division 1

insurer, in relation to a vehicle, means —

- a person who insures the vehicle in the course of carrying on a business of insurance; or
- if the vehicle is owned by a corporation and is not (b) insured — the corporation;

notifiable, in relation to a vehicle, means notifiable under regulation 149;

repair, in relation to a vehicle, means to repair the vehicle as much as is necessary for the vehicle to comply with the standards and requirements set out in regulations 171 to 178 and Part 10 that apply to that kind of vehicle;

total loss, in relation to a vehicle, has the meaning given in regulation 147;

wrecker means a person who carries on the business of —

- destroying or dismantling vehicles, parts of vehicles or vehicle accessories; or
- buying and selling vehicles (including substantially (b) destroyed or dismantled vehicles), parts of vehicles or vehicle accessories:

written-off, in relation to a vehicle, has the meaning given in regulation 148.

147. **Total loss vehicles**

A vehicle is a total loss if an assessor determines that the extent of the damage is such that —

 $A \leq B$

where —

A is—

(a) if the vehicle was insured at the time of the event that caused the damage, the value for which the vehicle was insured at the time of that event; or

Extract from www.slp.wa.gov.au, see that website for further information

- (b) if the vehicle was not insured at the time of the event that caused the damage, the market value of the vehicle at the time of that event;
- В is the cost of repairing the vehicle for use on a road so that it complies with the standards and requirements set out in regulations 171 to 178 and Part 10 that apply to that kind of vehicle, plus the cost of salvage.

Written-off vehicles 148.

A vehicle is written-off if it has been damaged by collision, fire, flood, accident, trespass, dismantling, demolition or other event and has been assessed as a total loss by an assessor.

149. **Notifiable vehicles**

A written-off vehicle is notifiable if —

- it is a motor vehicle, motor cycle, trailer or semi-trailer;
- in the case of a motor vehicle, trailer or semi-trailer (b) the vehicle's MRC does not exceed 4.5 t; and
- it was manufactured within the period of 15 years ending on the day on which the damage occurred (if known) or otherwise on the day on which the vehicle was written off.

150. Statutory write-offs

- (1) A vehicle is a statutory write-off if
 - the vehicle is a total loss; and (a)
 - an assessor has determined that the vehicle is suitable (b) only for dismantling and processing as scrap.

As at 24 Oct 2016 Version 00-j0-01 page 95 r. 151

- (2) An assessor who, in accordance with these regulations, is determining whether a vehicle is a statutory write-off must
 - conduct tests on the vehicle which enable the condition of the vehicle to be assessed in accordance with the Technical Guide: and
 - (b) assess the results of those tests in accordance with the Technical Guide.
- In subregulation (2) —

Technical Guide means the "New Damage Assessment Criteria for the Classification of Statutory Write-offs" approved by Austroads Ltd ABN 16 245 787 323 and published in July 2011.

- A notifiable motor cycle, notifiable trailer or notifiable (4) semi-trailer is a statutory write-off if it has sustained —
 - (a) impact damage, (except scratching) to its suspension;
 - structural damage to its frame in 2 or more places. (b)
- A notifiable motor cycle is a statutory write-off if it has been (5) fully immersed in salt water for any period or fully immersed in fresh water for more than 48 hours.

151. **Repairable write-offs**

A notifiable vehicle is a repairable write-off if it is not a statutory write-off.

Division 2 — Dealing with notifiable vehicles

152. Notification and marking of write-offs

(1) In this regulation —

compliance time —

- for the assessor by whom a vehicle was written off, means 7 days after the day on which the assessment was made; or
- for another assessor, means 7 days after the day on (b) which the assessor obtained possession or control of it.

As at 24 Oct 2016 page 96 Version 00-j0-01

- (2) An assessor who is in possession or control of a notifiable vehicle must, before the expiration of the compliance time
 - give the CEO a written-off vehicle notice in accordance with regulation 153; and
 - if the vehicle is a statutory write-off (b)
 - attach a written-off warning label to the vehicle in accordance with regulation 154; and
 - mark over its identifier in accordance with (ii) regulation 155.

Penalty: a fine of 20 PU.

Modified penalty: 4 PU.

- However, an assessor who comes into possession or control of a (3) notifiable vehicle is not required to comply with subregulation (2) if the subregulation has already been complied with in relation to the vehicle.
- (4) An assessor must not do any of these things unless subregulation (2) has been complied with
 - transfer possession of the vehicle or part of it to another (a) person;
 - wreck or dismantle the vehicle; (b)
 - (c) separate from the vehicle the part of the vehicle on which its identifier is located.

Penalty for an offence under this subregulation: a fine of 20 PU. Modified penalty for an offence under this subregulation: 4 PU.

153. Written-off vehicle notices

For the purposes of regulation 152(2)(a), a written-off vehicle notice given by an assessor must include this information —

- the assessor's name; (a)
- the assessor's residential address, business address, (b) email address, telephone number and fax number (if any);

As at 24 Oct 2016 Version 00-j0-01 page 97

- if the assessor is a body corporate the name and residential address of an individual authorised by the body corporate to deal with the vehicle;
- the vehicle's number plate (if any); (d)
- the vehicle's identifier; (e)
- the date on or about which the vehicle was damaged (if (f) known), or otherwise the date on which the vehicle was written off;
- a detailed description, in a form approved by the CEO, (g) of the nature and location of the damage to the vehicle.

Penalty: a fine of 20 PU. Modified penalty: 4 PU.

154. Written-off warning labels

- For the purposes of regulation 152(2)(b)(i), a written-off (1) warning label must
 - be in a form approved by the CEO; and (a)
 - be attached securely to the frame of the vehicle and as (b) closely as possible to its identifier, but in a position where both the label and the identifier can easily be read without moving or removing the label or any part of the vehicle.
- (2) If the written-off warning label becomes obscured, damaged or detached from the vehicle, the assessor who has possession or control of the vehicle must attach another written-off warning label in accordance with subregulation (1)(b).

Penalty: a fine of 20 PU.

Modified penalty: 4 PU.

(3) A person must not, without reasonable excuse, alter, damage, remove or otherwise interfere with a written-off warning label that has been attached to a vehicle.

Penalty for an offence under this subregulation: a fine of 20 PU.

As at 24 Oct 2016 page 98 Version 00-j0-01

155. Marking over vehicle identifiers of statutory write-offs

- (1) For the purposes of regulation 152(2)(b)(ii), the vehicle's identifier must be marked over by making a mark across it with a chisel or other suitable tool.
- (2) The mark must not obscure the vehicle's identifier, but must be deep enough to prevent, as far as possible, the removal of the mark.

Division 3 — Registration of written-off vehicles

156. Written-Off Vehicle Register

- The CEO must establish and maintain a Written-Off Vehicle (1) Register in a form determined by the CEO.
- (2) The WOVR is part of the register of vehicle licences kept under section 14.

157. WOVR to include particulars of notifiable vehicles

In this regulation — (1)

> damaged vehicle means a vehicle that, as a result of being damaged, does not comply with the standards and requirements set out in regulations 171 to 178 and Part 10 that apply to that kind of vehicle;

> written-off vehicle notice means a notice under regulation 153.

- When the CEO receives a written-off vehicle notice for a (2) notifiable vehicle, the CEO must register the vehicle by entering in the WOVR the particulars included in the written-off vehicle notice.
- (3) If there are reasonable grounds for suspecting that a damaged vehicle is a notifiable vehicle but the CEO has not received a written-off vehicle notice for the vehicle, the CEO may register the vehicle by entering in the WOVR any of the particulars listed in regulation 153 that are available for the vehicle.

As at 24 Oct 2016 Version 00-j0-01 page 99 **Division 3**

158. Cancellation of entry in WOVR

- (1) A person may apply to the CEO for cancellation of an entry in the WOVR that relates to a repairable write-off.
- (2) An application must
 - (a) be made in a form approved by the CEO; and
 - (b) include particulars of the name and address of the applicant; and
 - (c) include any particulars required by the CEO to enable the CEO to determine whether the vehicle described in the application is the vehicle to which the entry in the WOVR relates.
- (3) The CEO may cancel the entry in the WOVR if satisfied that
 - (a) the vehicle described in the application is the vehicle to which the entry relates; and
 - (b) the vehicle has not at any time sustained damage that would require it to be registered in the WOVR as a statutory write-off under these regulations.

page 100 Version 00-j0-01 As at 24 Oct 2016

Part 8 — Mass, dimension and loading requirements

Division 1 — Mass requirements

Subdivision 1 — General

159. Mass requirements

- (1) This Division sets out, for the definition of *mass requirement* in section 3(1), the requirements that relate to the mass of
 - (a) a vehicle; or
 - (b) a vehicle's load; or
 - (c) a vehicle and its load.
- (2) This Division does not apply to a vehicle mentioned in regulation 228(g).

160. Mass requirements for all single vehicles

The total mass of a vehicle and its load must not exceed the vehicle's GVM.

161. Complying buses

In this Division —

approved air suspension system, in relation to a vehicle, means a suspension system in which —

- (a) vertical movement between each axle and the body of the vehicle is controlled by variations in the pressure of air in an air spring; and
- (b) the proportion of the vehicle's mass that is borne by the air spring remains substantially constant despite variations in the pressure of air in the air spring;

As at 24 Oct 2016 Version 00-j0-01 page 101

Part 8 Mass, dimension and loading requirements

Division 1 Mass requirements

r. 162

complying bus means a bus —

- (a) with 2 or 3 axles and a single steer axle that
 - (i) is fitted with a compliance plate in accordance with the *Motor Vehicle Standards Act 1989* (Commonwealth) indicating that the bus was manufactured during or after July 1994; and
 - (ii) meets the emergency exit specifications in ADR 44; and
 - (iii) meets the rollover strength specifications in ADR 59; and
 - (iv) meets the occupant protection specifications in ADR 68; and
 - (v) is equipped with an approved air suspension system;

or

(b) that is the subject of a declaration under regulation 162 or a corresponding law.

162. Declaring buses to be complying buses

- (1) This regulation applies to a bus with 2 or 3 axles and a single steer axle that
 - (a) is not fitted with a compliance plate in accordance with the *Motor Vehicle Standards Act 1989* (Commonwealth); or
 - (b) is fitted with a compliance plate in accordance with that Act but the compliance plate indicates that the bus was manufactured before 1 July 1994.
- (2) The CEO may declare that a bus equipped with an approved air suspension system is a complying bus for the purposes of these regulations if the CEO is satisfied that the bus meets
 - (a) the emergency exit specifications in ADR 44; and
 - (b) the rollover strength specifications in ADR 59; and

page 102 Version 00-j0-01 As at 24 Oct 2016

(c) the occupant protection specifications in ADR 68.

Subdivision 2 — Heavy vehicles

163. Mass limits for heavy vehicle tyres

The mass on a tyre of a heavy vehicle must not exceed the greatest load capacity determined for the tyre by the manufacturer at a cold inflation pressure that does not exceed —

- 825 kPa for a radial ply tyre; or
- 700 kPa for any other tyre. (b)

164. Mass limits for heavy vehicle wheels and axles

In this regulation — (1)

> retractable axle means an axle with a means of adjustment enabling it to be raised or lowered relative to the other axles in the axle group so that the tyres on the axle do not touch the ground.

- For the purposes of this regulation, a retractable axle (2)
 - must be taken to be an axle when it is in the lowered position; and
 - (b) must be taken not to be an axle when it is in the raised position.
- The mass on a wheel or axle of a heavy vehicle must not exceed (3) the limit set by its manufacturer.
- (4) The mass on an axle group or single axle of a heavy vehicle must not exceed the limit provided for it in the Table.
- The mass limit in the Table that applies to a heavy vehicle's (5) axle group that includes a retractable axle must be determined as if the axle did not exist, unless subregulation (6) applies.
- A retractable axle is part of an axle group for the purposes of the Table if, when the mass on the group exceeds —
 - 6 t, in the case of a tandem axle group; or

As at 24 Oct 2016 page 103 Version 00-j0-01

Part 8 Mass, dimension and loading requirements

Division 1 Mass requirements

r. 164

(b) 11 t, in the case of a tri-axle group,

the tyres on the axle are in contact with the ground and the load-sharing suspension system is operating on each axle (including the retractable axle) and tyre in the group.

- (7) The sum of the mass on the axle groups and single axles on a heavy vehicle must not exceed
 - (a) in the case of a complying bus without a trailer
 - (i) if the complying bus has 2 axles 16.0 t; and
 - (ii) if the complying bus has a rear tandem axle group fitted with single tyres on one axle and dual tyres on the other axle 20.0 t; and
 - (iii) if the complying bus has a rear tandem axle group fitted with dual tyres on both axles 22.5 t;

and

- (b) in the case of a combination consisting of a complying bus and a trailer the sum of the mass limit specified for the bus in paragraph (a) and the mass limits of the axle groups and single axles of the trailer as provided in the Table; and
- (c) in any other case the sum of the mass limits of the axle groups and single axles as provided in the Table.

Table — Mass limits for single axles and axle groups

	Description of single axle or axle group	Mass limit (t)
Single axles and single axle groups		
Single steer axle on —		
(a)	a complying bus	6.5
(b)	any other motor vehicle	6.0

page 104 Version 00-j0-01 As at 24 Oct 2016

Mass, dimension and loading requirements Mass requirements

Part 8 **Division 1**

r. 164

	Description of single axle or axle group	Mass limit (t)	
Single axle or single axle group fitted with single tyres with section width of —		.,	
(a)	less than 375 mm	6.0	
(b)	at least 375 mm but less than 450 mm	6.7	
(c)	at least 450 mm	7.0	
Single axle or single axle group fitted with dual tyres on —			
(a)	a pig trailer	9.0	
(b)	a complying bus or a bus licensed to carry standing passengers	10.0	
(c)	any other vehicle	9.0	
Twinsteer axle groups			
	Twinsteer axle group without a load-sharing suspension system		
Twinsteer axle group with a load-sharing suspension system		11.0	
Tan	Tandem axle groups		
	dem axle group fitted with single tyres with on width of —		
(a)	less than 375 mm	11.0	
(b)	at least 375 mm but less than 450 mm	13.3	
(c)	at least 450 mm	14.0	
Tandem axle group fitted with single tyres on one axle and dual tyres on the other axle on —			
(a)	a complying bus	14.0	

ct 2016 Version 00-j0-01
Extract from www.slp.wa.gov.au, see that website for further information page 105 As at 24 Oct 2016

Part 8 Mass, dimension and loading requirements

Division 1 Mass requirements

r. 165

Description of single axle or axle group	Mass limit (t)
(b) any other vehicle	13.0
Γandem axle group fitted with dual tyres on —	
(a) a pig trailer	16.5
(b) any other vehicle	16.5
Tri-axle groups	
Tri-axle group on a vehicle fitted with single tyres with section width of less than 375 mm on all axles, or single tyres on one or 2 axles and dual tyres on the other axle or axles	
Tri-axle group on a pig trailer with either single tyres with section width of at least 375 mm, dual tyres on all axles or a combination of those tyres	
Tri-axle group, on a vehicle other than a pig trailer, with either single tyres with section width of at least 375 mm, dual tyres or a combination of those tyres	
Quad-axle group fitted with single tyres with section width of less than 375 mm	15.0

165.

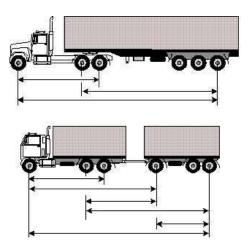
In this regulation — (1)

vehicle means —

- a heavy vehicle; or (a)
- a combination that includes a heavy vehicle. (b)

page 106 Version 00-j0-01 As at 24 Oct 2016

- (2) This regulation applies to a vehicle if, under this Division, the total mass of the vehicle and its load must not exceed 42.5 t.
- (3) The mass limits in the Table must not be exceeded in relation to the distances set out in the Table that apply to a vehicle.
- Each distance in the Table refers to (4)
 - the distance from the centre of any single axle to the centre of any other single axle; or
 - the distance from the centre of any single axle to the (b) centre of the furthest axle in any axle group; or
 - the greatest distance between the centres of axles in any (c) axle groups.



Measurement of distances for the Table

- (5) The mass limits in the Table apply to the sum of the mass on each axle group or single axle in the distance mentioned in the Table, including the axles between which the distance is measured.
- The total mass of a vehicle and its load must not exceed 15 t if (6) the distance between any 2 axles that are not part of the same axle group is less than 2.5 m.

page 107 As at 24 Oct 2016 Version 00-j0-01

Part 8

Mass, dimension and loading requirements

Division 1

Mass requirements

r. 165

Table — Mass limits relating to axle spacing

Dist	Mass	
exceeding	not exceeding	limit (t)
0 —	3.7	23.0
3.7 —	3.8	23.5
3.8 —	4.0	24.0
4.0 —	4.2	24.5
4.2 —	4.3	25.0
4.3 —	4.5	25.5
4.5 —	4.7	26.0
4.7 —	4.8	26.5
4.8 —	5.0	27.0
5.0 —	5.2	27.5
5.2 —	5.3	28.0
5.3 —	5.5	28.5
5.5 —	5.7	29.0
5.7 —	5.8	29.5
5.8 —	6.0	30.0
6.0 —	6.2	30.5
6.2 —	6.3	31.0
6.3 —	6.5	31.5
6.5 —	6.7	32.0
6.7 —	6.8	32.5
6.8 —	7.0	33.0
7.0 —	7.2	33.5
7.2 —	7.3	34.0

page 108 As at 24 Oct 2016

Division 1

Distance (m) Mass				
exceeding	not exceeding	limit (t)		
7.3 —	7.5	34.5		
7.5 —	7.7	35.0		
7.7 —	7.8	35.5		
7.8 —	8.0	36.0		
8.0 —	8.2	36.5		
8.2 —	8.3	37.0		
8.3 —	8.5	37.5		
8.5 —	8.7	38.0		
8.7 —	8.8	38.5		
8.8 —	9.0	39.0		
9.0 —	9.2	39.5		
9.2 —	9.3	40.0		
9.3 —	9.5	40.5		
9.5 —	9.7	41.0		
9.7 —	9.8	41.5		
9.8 —	10.0	42.0		
10.0 —		42.5		

166. Mass limits for combinations

- (1) In this regulation combination means a combination that includes a heavy vehicle.
- The total mass of a combination, other than a road train or (2) B-double, and its load, must not exceed 42.5 t.

page 109 As at 24 Oct 2016 Version 00-j0-01

Part 8 Mass, dimension and loading requirements

Division 1 Mass requirements

r. 167

- The loaded mass of a dog trailer or pig trailer must not exceed (3)the loaded mass of the towing vehicle.
- (4) The total mass of a combination and its load must not exceed the towing vehicle's GCM.
- (5) If the manufacturer of a motor vehicle forming part of a road train or B-double has not determined the GCM of the vehicle, the total mass of the combination and its load must not exceed the amount, in kilograms, equal to A in the formula —

$$A = \frac{K \times M \times R \times T}{16}$$

where —

K is —

- (a) 0.055 if a single drive axle is fitted to the motor vehicle; or
- (b) 0.053 if a single drive tandem axle group is fitted to the motor vehicle; or
- (c) 0.051 if a dual drive tandem axle group is fitted to the motor vehicle;
- is the number of tyre revolutions per km as specified by the tyre manufacturer for the tyres fitted to the driving axle or axles;
- is the overall gear reduction between engine and drive wheels:
- T is the maximum engine net torque in N m.

Subdivision 3 — Light vehicles

167. Maximum loaded mass of light vehicles

(1) In this regulation —

Version 00-j0-01 As at 24 Oct 2016 page 110

motor vehicle means a motor vehicle that is a light vehicle; trailer means a trailer that is a light vehicle; vehicle means a light vehicle.

- Subject to regulation 168(2), the loaded mass of a trailer or (2) other vehicle that is being towed by a motor vehicle must not exceed
 - in the case of a trailer or vehicle equipped with brakes in accordance with Part 10 Division 9 that is being towed by a motor vehicle other than a motor cycle — 1.5 times the unloaded mass of the motor vehicle by which it is being towed; or
 - in a case to which paragraph (a) does not apply the (b) unloaded mass of the motor vehicle by which it is being towed.

168. Loaded mass of light trailers

- (1) In this regulation motor vehicle means a motor vehicle that is a light vehicle; trailer means a trailer that is a light vehicle.
- The loaded mass of a trailer that is being towed by a motor (2) vehicle must not exceed the lesser of
 - the towing capacity of the towing apparatus fitted to the vehicle, as specified by the manufacturer of the towing apparatus; or
 - (b) the maximum loaded mass of a trailer that may be towed by the vehicle, as specified by the manufacturer of the vehicle.
- If the towing capacity of the towing apparatus fitted to a motor (3) vehicle is not specified by the manufacturer of the towing apparatus or otherwise cannot be determined, the maximum permitted loaded mass mentioned in subregulation (2)(a) must be taken to be less than the towing capacity of the towing apparatus fitted to the vehicle.

page 111 As at 24 Oct 2016 Version 00-j0-01

Part 8 Mass, dimension and loading requirements

Division 2 Dimension requirements

r. 169

- (4) If the maximum trailer mass of a motor vehicle is not specified by the manufacturer of the vehicle or otherwise cannot be determined, the maximum permitted loaded mass mentioned in subregulation (2)(b) must be taken to be –
 - if the trailer is equipped with brakes in accordance with Part 10 Division 9 — 1.5 times the unloaded mass of the vehicle; or
 - if the trailer is not so equipped the unloaded mass of (b) the vehicle.

Division 2 — **Dimension requirements**

169. **Dimension requirements**

- This Division sets out, for the definition of *dimension* (1) requirement in section 3(1), the requirements that relate to the dimensions of
 - a vehicle; or (a)
 - a vehicle's load; or (b)
 - a vehicle and its load.
- This Division does not apply to a vehicle mentioned in (2) regulation 228(g).

170. **Dimension requirements for all vehicles**

A vehicle and its load must not exceed a size limit set for the vehicle in this Division.

171. Width of certain vehicles

- A motor vehicle, trailer or any vehicle in a combination must (1) not be over 2.5 m wide.
- For subregulation (1), the width of a vehicle is measured (2) without taking into account any anti-skid device mounted on wheels, central tyre inflation systems, lights, mirrors, reflectors, signalling devices and tyre pressure gauges.

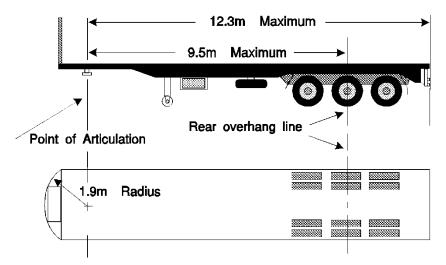
Version 00-j0-01 As at 24 Oct 2016 page 112

172. Length of motor vehicles

- (1) A motor vehicle, except an articulated or controlled access bus, must not be over 12.5 m long.
- (2) A controlled access bus must not be over 14.5 m long.
- (3) An articulated bus must not be over 18 m long.

173. Length of trailers

- (1) On a semi-trailer or a dog trailer
 - (a) the distance between the point of articulation at the front of the trailer and the rear overhang line must not be over 9.5 m; and
 - (b) the distance between the point of articulation at the front of the trailer and the rear of the trailer must not be over 12.3 m.
- (2) A projection forward of the point of articulation at the front of a semi-trailer must be contained within a radius of 1.9 m from the point of articulation.



Dimension limits for a semi-trailer

As at 24 Oct 2016 Version 00-j0-01 page 113

Extract from www.slp.wa.gov.au, see that website for further information

Part 8 Mass, dimension and loading requirements

Division 2 Dimension requirements

r. 174

- If a semi-trailer has 2 or more points of articulation at the front of the trailer, it must comply with subregulations (1) and (2) when measured at one of the points.
- (4) A trailer must not have over 12.5 m of its length available for the carriage of animals if it is —
 - (a) built to carry cattle, sheep, pigs or horses on 2 or more partly or completely overlapping decks; and
 - over 4.3 m high. (b)
- For subregulation (4), the length available for the carriage of (5) animals on a trailer is measured from the inside of the front wall or door of the trailer to the inside of the rear wall or door of the trailer, with any intervening partitions disregarded.
- However, when measuring the length of a trailer with a rounded (6) front, the length is not to include the rounded portion.

174. Length of combinations

- A combination must not be over (1)
 - for a B-double 25 m long; and
 - for a road train 53.5 m long; and (b)
 - for a combination, except a road train, designed to carry (c) vehicles on 2 or more partly or completely overlapping decks - 25 m long; and
 - for another combination 19 m long. (d)
- (2) In a B-double that
 - consists of 2 semi-trailers built to carry cattle, sheep, pigs or horses; and
 - includes at least one semi-trailer over 4.3 m high,

the 2 semi-trailers must not have over 18.8 m of their combined length available for the carriage of animals.

(3) For subregulation (2), the length available for the carriage of animals on a trailer is measured from the inside of the front wall

As at 24 Oct 2016 page 114 Version 00-j0-01

- or door of the trailer to the inside of the rear wall or door of the trailer, with any intervening partitions disregarded.
- (4) However, when measuring the length of a trailer with a rounded front, the length is not to include the rounded portion.

175. Trailer rear overhang

- The rear overhang of a semi-trailer, or dog trailer consisting of a (1) semi-trailer and converter dolly, must not exceed the lesser of —
 - (a) 60% of the distance between the point of articulation at the front and the rear overhang line; and
 - 3.7 m. (b)
- A semi-trailer with 2 or more points of articulation at the front (2) must comply with subregulation (1) when measured at the same point used for measurement for compliance with regulation 173(3).
- The rear overhang of a trailer with only one axle group or single (3) axle (except a semi-trailer) must not exceed the lesser of
 - the length of the load-carrying area or body ahead of the rear overhang line; and
 - 3.7 m. (b)
- (4) The rear overhang of a vehicle not mentioned in subregulation (1) or (3) must not exceed the lesser of —
 - 60% of the distance between the centre of the front axle and the rear overhang line; and
 - 3.7 m. (b)

176. Trailer drawbar length

- The distance between the coupling pivot point on the drawbar of (1) a dog trailer, and the centre of the front axle group or of the front single axle of the trailer, must
 - not be over 5 m; and (a)

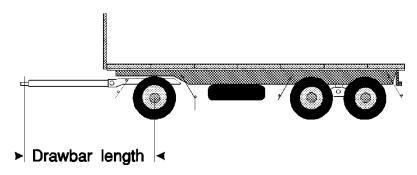
As at 24 Oct 2016 page 115 Version 00-j0-01

Part 8 Mass, dimension and loading requirements

Division 2 Dimension requirements

r. 177

not be under 3 m, if the trailer is used in a road train (b) over 19 m long.



Length of a drawbar on a dog trailer

The distance between the coupling pivot point on a drawbar, (2) and the centre of the axle group or single axle on a trailer with only one axle group or single axle (except a semi-trailer) must not be over 8.5 m.

177. Height of certain vehicles

- A motor vehicle, trailer or any vehicle in a combination must not be over 4.3 m high.
- (2) However
 - a motor vehicle, trailer or any vehicle in a combination built to carry cattle, sheep, pigs or horses must not be over 4.6 m high; and
 - (b) a double-deck bus must not be over 4.4 m high.

178. **Ground clearance of certain motor vehicles**

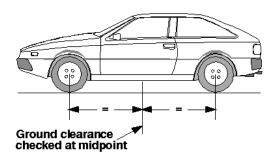
In this regulation — (1)

> ground clearance of a vehicle, means the minimum distance to the ground from a point on the underside of the vehicle, except a point on a tyre, wheel, wheel hub, brake backing plate or flexible mudguard or mudflap of the vehicle.

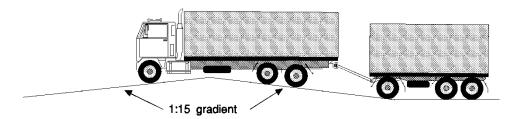
A motor vehicle must have a ground clearance of —

As at 24 Oct 2016 page 116 Version 00-j0-01

- at least 100 mm at any point within 1 m of an axle; and (a)
- at least one-thirtieth of the distance between the centres (b) of adjacent axles at the midpoint between them; and
- at any other point at least the distance that allows the (c) vehicle to pass over a peak in the road with a gradient on either side of 1:15, if the wheels of one axle of the vehicle are on the slope on one side of the peak and the wheels of the next axle are on the slope on the other side.
- (3) This regulation does not apply to
 - a motor vehicle with 3 wheels or fewer; or
 - a combination that includes a motor vehicle with (b) 3 wheels or fewer.



Ground clearance at the midpoint between 2 axles



Ground clearance over a peak in the road

As at 24 Oct 2016 page 117 Version 00-j0-01

Part 8 Mass, dimension and loading requirements

Division 2 Dimension requirements

r. 179

179. Heavy vehicle size limits

(1) The distance measured at right angles between the rear overhang line of a vehicle and the rear of its load must not exceed the rear overhang that the vehicle is allowed under regulation 175.

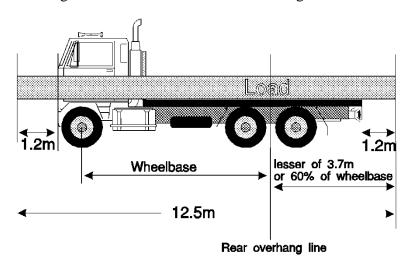


Illustration of —

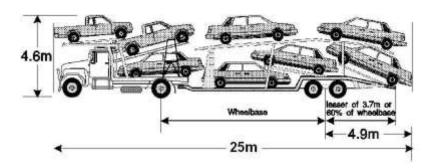
- front projection limit; and
- rear overhang limit from r. 173 or 175; and
- maximum rear projection of load allowed without a warning signal.
- (2) In subregulation (1) —

vehicle means —

- (a) a heavy vehicle; or
- (b) a combination that includes a heavy vehicle.
- (3) Despite subregulation (1) and regulation 170
 - (a) the height of a vehicle that is carrying vehicles on more than one deck, and its load, must not exceed 4.6 m; and
 - (b) the distance measured at right angles between the rear overhang line of a trailer carrying vehicles on more than

page 118 Version 00-j0-01 As at 24 Oct 2016

one deck and the rear of the rearmost vehicle on the trailer must not exceed 4.9 m.



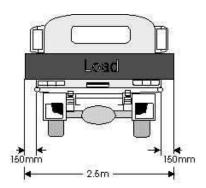
Maximum allowable dimensions of a loaded car carrier

180. Front and side projections of heavy vehicles

In this regulation — (1)

vehicle means —

- (a) a heavy vehicle; or
- a combination that includes a heavy vehicle. (b)
- Subject to regulation 173(2), a load on a vehicle must not (2) project more than 1.2 m in front of the vehicle, or more than 150 mm from the outermost part of either side of it.



Vehicle loaded to width limits mentioned in r. 170, with maximum side projection of load allowed under r. 180

As at 24 Oct 2016 page 119 Version 00-j0-01

Part 8 Mass, dimension and loading requirements

Division 2 Dimension requirements

r. 181

181. Warning signals for loads projecting to rear of heavy vehicles

- (1) In this regulation
 - vehicle means
 - (a) a heavy vehicle; or
 - (b) a combination that includes a heavy vehicle.
- (2) The rear of a load on a vehicle must carry a warning signal if the load
 - (a) projects more than 1.2 m behind the vehicle; or
 - (b) projects to the rear of the vehicle so that the end of the load cannot be seen easily from behind; or
 - (c) is on a pole-type trailer.
- (3) In daytime, the warning signal must be a brightly coloured flag or piece of material, with each side at least 300 mm long.
- (4) At night-time, the warning signal must be a light showing a clear red light visible at a distance of 200 m.

182. Size and projection of loads of light vehicles

- (1) In the case of a light vehicle other than a motor cycle, the load and equipment on the vehicle must not project more than
 - (a) 1.2 m in front of the vehicle; or
 - (b) 1.2 m to the rear of the vehicle.
- (2) In the case of a motor cycle, the maximum longitudinal projection beyond the outer extremity of the wheels, of any part of the vehicle, or the load or equipment on the vehicle, must not exceed
 - (a) for a motor cycle only
 - (i) 150 mm in the case of the front wheel; and
 - (ii) 300 mm in the case of the rear wheel;
 - (b) for a motor cycle with an attached sidecar —

page 120 Version 00-j0-01 As at 24 Oct 2016

- (i) 600 mm in the case of the front wheel; and
- 900 mm in the case of the rear wheel. (ii)
- In the case of a light vehicle, the load and equipment on the vehicle, other than rear vision mirrors and approved signalling devices, must not project more than 150 mm beyond the extreme outer portion of the vehicle on either side.

183. Warning signals for loads of light vehicles

- If any portion of the load or equipment on a light vehicle (1) projects in a manner that it would not be readily visible to any person following immediately behind the vehicle, the driver of the vehicle must
 - mark the end of the load or equipment, by means of a brightly coloured flag or piece of material, with each side at least 300 mm long, so that it is clearly visible to persons in its vicinity; or
 - at night-time, fit to the extreme end of the load or (b) equipment a light showing a clear red light to the rear, visible at a distance of 200 m.
- (2) Subregulation (1) is not a requirement for the definition of warning requirement in section 51.

184. Dangerous projection requirement for categories of breach

For the definition of *dangerous projection requirement* in section 51, a requirement is that a load on a vehicle must not project in a way that is dangerous to a person or to property, even if all applicable dimension requirements and warning requirements, as mentioned in that definition, are complied with at the relevant time.

185. Warning requirements for categories of breach

For the definition of *warning requirement* in section 51, these are requirements —

page 121 As at 24 Oct 2016 Version 00-j0-01

Part 8 Mass, dimension and loading requirements

Division 3 Loading requirements

r. 186

- (a) a requirement specified in an order or permit, as defined in section 32, for a warning sign, light or other device;
- (b) a requirement specified in an order or permit, as defined in section 38, for a warning sign, light or other device.

Division 3 — Loading requirements

186. Loading requirements

- (1) This Division sets out, for the definition of *loading requirement* in section 3(1), the requirements that relate to the placing or securing of a vehicle's load.
- This Division does not apply to a vehicle mentioned in (2) regulation 228(g).

187. Placement and securing of loads

(1) In this regulation —

> Load Restraint Guide means the document entitled "Load Restraint Guide" Second Edition 2004 and published by the National Transport Commission established by the *National* Transport Commission Act 2003 (Commonwealth) section 5.

- (2) A load on a vehicle must not be placed in a way that makes the vehicle unstable or unsafe.
- (3) In a prosecution for an offence under section 29(1) in relation to the alleged breach of a loading requirement mentioned in subregulation (2), evidence given that the load was not positioned in accordance with the guidelines and performance standards set out in the Load Restraint Guide is prima facie evidence that the placement of the load made the vehicle unstable or unsafe.
- (4) A load on a vehicle must be secured in accordance with the guidelines and performance standards for the safe carriage of loads on road vehicles set out in the Load Restraint Guide.

Version 00-j0-01 As at 24 Oct 2016 page 122

In a prosecution for an offence under section 29(1) in relation to the alleged breach of a loading requirement mentioned in subregulation (2) or (4) a document purporting to be the Load Restraint Guide must, in the absence of any evidence to the contrary, be taken to be the Load Restraint Guide.

Division 4 — Exemption from mass, dimension or loading requirements in emergency areas

188. Exemptions from mass, dimension or loading requirements in emergency areas

- The Commissioner of Main Roads may exempt a vehicle or its (1) load or a vehicle and its load from the application of a mass, dimension or loading requirement in an emergency area as defined in the Emergency Management Act 2005 section 3 if
 - the vehicle is being used, or is intended to be used, to (a) protect life or property, or to restore communications or the supply of energy, water or sewerage services; and
 - the exemption does not present an unreasonable danger (b) to other road users.
- (2) The Commissioner of Main Roads may impose conditions on an exemption.
- An exemption may be communicated orally to the driver or (3) operator of the vehicle.
- (4) The Commissioner of Main Roads must make a written record of each exemption and the conditions to which it is subject.
- A person to whom an exemption applies must not contravene a (5) condition imposed on the exemption.
 - Penalty for an offence under this subregulation: a fine of 16 PU.

page 123 As at 24 Oct 2016 Version 00-j0-01

Part 8 Mass, dimension and loading requirements

Division 5 Modification of mass or dimension requirements for certain

vehicles

r. 189

189. Notification and reconsideration of emergency area exemption decisions

Part 15 provides for the notification and reconsideration of certain decisions made under regulation 188.

Division 5 — Modification of mass or dimension requirements for certain vehicles

190. Terms used

In this Division —

class 1 vehicle means a vehicle —

- in respect of which there is non-compliance with a prescribed requirement that relates to the mass or dimension of the vehicle or its load or the vehicle and its load; and
- that is (b)
 - (i) a special purpose vehicle; or
 - an agricultural machine or agricultural (ii) implement; or
 - (iii) carrying, or designed to carry, a large indivisible item;

and

- (c) that is not —
 - (i) a road train; or
 - a B-double; or (ii)
 - (iii) carrying a freight container designed for multi-modal transport;

class 3 vehicle means a vehicle —

in respect of which there is non-compliance with a prescribed requirement that relates to the mass or dimension of the vehicle or its load or the vehicle and its load; and

Version 00-j0-01 As at 24 Oct 2016 page 124

r. 191

that is not a class 1 vehicle; (b)

large indivisible item means an item that —

- cannot be divided without extreme effort, expense or risk of damage to it; and
- cannot be carried on any vehicle without exceeding a (b) mass or dimension requirement;

order has the meaning given in section 32;

permit has the meaning given in section 32.

191. Vehicles for which mass or dimension requirements may be modified

For the definition of *vehicle* in section 32 the classes of vehicle are these —

- (a) a class 1 vehicle;
- (b) a class 3 vehicle.

192. Heavy vehicles that require accredited person before mass or dimension requirement can be modified

The heavy vehicles prescribed for section 33(4) are heavy vehicles used in connection with a business except a vehicle that is —

- (a) a bus: or
- a vehicle with a GVM of 8 t or less; or (b)
- a vehicle owned by a public authority; or (c)
- a vehicle owned by the Commonwealth or a (d) Commonwealth department or agency or used for Australian or visiting defence force purposes; or
- a special purpose vehicle; or (e)
- an agricultural vehicle; or (f)
- operated by an operator who will not apply for (g)
 - more than 4 single trip permits for one or more vehicles to have effect in the same 12 month

As at 24 Oct 2016 Version 00-j0-01 page 125

Part 8 Mass, dimension and loading requirements

Division 5 Modification of mass or dimension requirements for certain

vehicles

r. 193

period commencing 1 January and ending on 31 December; or

(ii) any other permit for a vehicle.

193. Applications for permits to modify mass or dimension requirement

- (1) An application for a permit must be in a form approved by the Commissioner of Main Roads.
- (2) An application for a permit must be accompanied by the relevant fee under regulation 197.

194. Permits for transportation of grain to bulk handler

When deciding an application for a permit to modify a mass requirement in relation to the transportation of grain to a bulk handler, the Commissioner of Main Roads must take into account each matter that the bulk handler requires a transporter of grain to comply with as part of the bulk handler's business practices.

195. Additional content of orders, permits

- (1) In addition to the things that may be specified in an order under section 35(1), each order must also specify the term during which the modification has effect.
- (2) In addition to the things that may be specified in a permit under section 35(1), each permit must also specify these things
 - (a) the name and address of the person to whom it was issued;
 - (b) the vehicle licence number of each vehicle to which it applies;
 - (c) the term during which the modification has effect.

page 126 Version 00-j0-01 As at 24 Oct 2016

r. 196

196. Applications for variation of modification of mass or dimension requirement

- (1) An application for the variation of a modification of a mass or dimension requirement must be in a form approved by the Commissioner of Main Roads.
- (2) An application for the variation of a modification of a mass or dimension requirement must be accompanied by the relevant fee under regulation 197.

197. Fees for application for permit, variation

- (1) The fee payable for an application for a permit or for the variation of a modification of a mass or dimension requirement for a class 1 vehicle, in the case of more than one journey, is the greater of the applicable amounts set out in paragraphs (a) and (b)
 - (a) if the permit is for
 - (i) 12 months \$25; or
 - (ii) 36 months \$50;
 - (b) in the case of a mass requirement, \$4 for each tonne or part of a tonne by which the mass requirement may be exceeded under the permit for each month or part of a month for which the permit is issued.
- (2) The fee payable for an application for a permit for a class 1 vehicle, in the case of a single journey, is the greater of the applicable amounts set out in paragraphs (a) and (b)
 - (a) \$25;
 - (b) one cent per tonne per km (rounded to the nearest 5 cents) of the vehicle and its permitted load.
- (3) The fee payable for an application for a permit or for the variation of a modification of a mass or dimension requirement for a class 3 vehicle, in the case of more than one journey, is the total of the applicable amounts set out in paragraphs (a) and (b) —

As at 24 Oct 2016 Version 00-j0-01 page 127

Part 8 Mass, dimension and loading requirements

Division 5 Modification of mass or dimension requirements for certain

vehicles

r. 198

- (a) if the permit is for
 - (i) 12 months \$25; or
 - (ii) 36 months \$50;
- (b) in the case of a mass requirement, \$4 for each tonne or part of a tonne by which the mass requirement may be exceeded under the permit for each month or part of a month for which the permit is issued.

198. Variation of modification of a mass or dimension requirement on volition of Commissioner

- (1) The Commissioner of Main Roads may, by order published in the *Gazette*, vary a modification of a mass or dimension requirement made by order if circumstances have changed since the order was made or varied.
- (2) The Commissioner of Main Roads may, by notice in writing given to the person to whom a permit was issued, vary a modification of a mass or dimension requirement made by the permit if circumstances have changed since the permit was issued or varied.

199. Suspension, cancellation of modification of a mass or dimension requirement

- (1) The Commissioner of Main Roads may, by notice in writing given to the person to whom a permit was issued, cancel or suspend the modification of a mass or dimension requirement made by the permit if
 - (a) the modification was made on the basis of incorrect or misleading information, whether or not fraud or misrepresentation was involved; or
 - (b) the Commissioner has reason to suspect that there are grounds on which the Commissioner could, if then considering whether to make the modification, refuse to make it; or
 - (c) the permit has not been complied with.

page 128 Version 00-j0-01 As at 24 Oct 2016

Mass, dimension and loading requirements Access restrictions on certain vehicles that comply with mass or dimension requirements

Part 8 **Division 6**

r. 200

- (2) The Commissioner of Main Roads may, by order published in the Gazette, cancel or suspend the modification of a mass or dimension requirement made by order if
 - the modification was made on the basis of incorrect or misleading information, whether or not fraud or misrepresentation was involved; or
 - the Commissioner has reason to suspect that there are (b) grounds on which the Commissioner could, if then considering whether to make the modification, refuse to make it.
- Cancellation or suspension of a modification under (3) subregulation (1) or (2) does not affect the liability of a person to any penalty attributable to anything mentioned in subregulation (1)(a) or (c) or (2)(a).

200. Driver of pilot, escort vehicle to comply with order or permit

If an order or permit requires a vehicle to be accompanied by a pilot vehicle or escort vehicle, the driver of the pilot vehicle or escort vehicle must ensure that there is compliance with each provision of the order or permit that applies to the pilot vehicle or escort vehicle.

Penalty: a fine of 10 PU. Modified penalty: 8 PU.

Notification and reconsideration of mass or dimension 201. requirement decisions

Part 15 provides for the notification and reconsideration of certain decisions made under Part 4 Division 2 of the Act.

page 129 As at 24 Oct 2016 Version 00-j0-01

Part 8 Mass, dimension and loading requirements

Division 6 Access restrictions on certain vehicles that comply with mass

or dimension requirements

r. 202

Division 6 — Access restrictions on certain vehicles that comply with mass or dimension requirements

202. Terms used

In this Division each of these terms has the meaning given in section 38 —

access approval

order

permit

road

203. Complying restricted access vehicles

- (1) For paragraph (b) of the definition of *complying restricted access vehicle* in section 38 a class 2 vehicle cannot be on a road without an access approval.
- (2) In subregulation (1) —

class 2 vehicle means a vehicle that is —

- (a) a B-double; or
- (b) a road train; or
- (c) a controlled access bus not more than 14.5 m long; or
- (d) a combination carrying vehicles on more than one deck that, together with its load, meets one or both of the these criteria
 - (i) its height exceeds 4.3 m but does not exceed 4.6 m;
 - (ii) its length exceeds 19 m;

or

(e) a vehicle that exceeds 4.3 m, but does not exceed 4.6 m, in height and is built to carry cattle, sheep, pigs or horses.

page 130 Version 00-j0-01 As at 24 Oct 2016

r. 204

204. Heavy vehicles that require accredited person before access approval can be given

The heavy vehicles prescribed for section 40(2) are heavy vehicles used in connection with a business except a vehicle that is —

- (a) a bus; or
- a vehicle with a GVM of 8 t or less; or (b)
- a vehicle owned by a public authority; or (c)
- a vehicle owned by the Commonwealth or a (d) Commonwealth department or agency or used for Australian or visiting defence force purposes; or
- a special purpose vehicle; or (e)
- an agricultural vehicle; or (f)
- operated by an operator who will not apply for (g)
 - more than 4 single trip permits for one or more vehicles to have effect in the same 12 month period commencing 1 January and ending on 31 December; or
 - (ii) any other permit for a vehicle.

205. Applications for access approval by permit

- An application for a permit must be in a form approved by the (1) Commissioner of Main Roads.
- An application for a permit must be accompanied by the (2) relevant fee under regulation 208.

206. Additional content of orders, permits

- (1) In addition to the things that may be specified in an order under section 42(1), each order must also specify the term during which the access approval has effect.
- (2) In addition to the things that may be specified in a permit under section 42(1), each permit must also specify these things —

As at 24 Oct 2016 page 131 Version 00-i0-01

Part 8 Mass, dimension and loading requirements

Division 6 Access restrictions on certain vehicles that comply with mass

or dimension requirements

r. 207

- (a) the name and address of the person to whom it was issued;
- (b) the vehicle licence number of each vehicle to which it applies;
- (c) the term during which the access approval has effect.

207. Applications for variation of access approvals

- (1) An application for the variation of an access approval must be in a form approved by the Commissioner of Main Roads.
- (2) An application for the variation of an access approval must be accompanied by the relevant fee under regulation 208.

208. Fees for application for permit, variation

The fee payable for an application for a permit or for the variation of an access approval is —

- (a) if the permit is for 12 months \$25; or
- (b) if the permit is for 36 months \$50.

209. Variation of access approval on volition of Commissioner

(1) In this regulation —

Main Roads WA website means a website, or a part of a website, controlled and managed by the Commissioner of Main Roads.

- (2) The Commissioner of Main Roads may, by order published in the *Gazette* or on the Main Roads WA website, vary a modification of an access approval given by order if circumstances have changed since the order was made or varied.
- (3) The Commissioner of Main Roads may, by notice in writing given to the person to whom a permit was issued or published on the Main Roads WA website, vary an access approval given by the permit if circumstances have changed since the permit was issued or varied.

page 132 Version 00-j0-01 As at 24 Oct 2016

210. Suspension, cancellation of access approvals

- (1) The Commissioner of Main Roads may, by notice in writing given to the person to whom a permit was issued, cancel or suspend an access approval given by the permit if
 - the access approval was given on the basis of incorrect or misleading information, whether or not fraud or misrepresentation was involved; or
 - the Commissioner has reason to suspect that there are (b) grounds on which the Commissioner could, if then considering whether to give the access approval, refuse to give it; or
 - the permit has not been complied with. (c)
- The Commissioner of Main Roads may, by order published in (2) the Gazette, cancel or suspend an access approval given by order if —
 - (a) the access approval was given on the basis of incorrect or misleading information, whether or not fraud or misrepresentation was involved; or
 - (b) the Commissioner has reason to suspect that there are grounds on which the Commissioner could, if then considering whether to give the access approval, refuse to give it.
- (3) Cancellation or suspension of an access approval under subregulation (1) or (2) does not affect the liability of a person to any penalty attributable to anything mentioned in subregulation (1)(a) or (c) or (2)(a).

211. Notification and reconsideration of access approval decisions

Part 15 provides for the notification and reconsideration of certain decisions made under Part 4 Division 3 of the Act.

As at 24 Oct 2016 Version 00-i0-01 page 133

Part 8 Mass, dimension and loading requirements

Division 7 Accreditation

r. 212

Division 7 — Accreditation

212. Term used: accredited

In this Division —

accredited means accredited for the purposes of sections 33(4) and 40(2).

213. Who may be accredited

For section 44(2)(b) a person may be accredited in relation to a vehicle if the person is —

- an individual who is a responsible person for the vehicle; or
- (b) a company given an Australian Company Number under the Corporations Act 2001 (Commonwealth) who is a responsible person for the vehicle.

214. Standards for ensuring, demonstrating compliance with mass, dimension or loading requirements

- For section 44(4)(a) the standards are (1)
 - the Western Australian Heavy Vehicle Accreditation Mass Management Module Standards published by Main Roads Western Australia and as amended from time to time; and
 - the Western Australian Heavy Vehicle Accreditation (b) Dimension and Loading Management Module Standards published by Main Roads Western Australia and as amended from time to time.
- If there is any inconsistency between a provision of a road law (2) and the document mentioned in subregulation (1), the provision of the road law prevails to the extent of the inconsistency.

215. **Applications for accreditation**

An application for a person to be accredited must be in a form (1) approved by the Commissioner of Main Roads.

Version 00-j0-01 As at 24 Oct 2016 page 134

(2) An application for a person to be accredited must be accompanied by the relevant fee under regulation 218.

216. Accrediting persons on application

- (1) A person is not to be accredited unless the Commissioner of Main Roads is satisfied that the person has in place systems that, to the extent that is reasonably practicable in the circumstances, comply with these documents
 - (a) the Western Australian Heavy Vehicle Accreditation Business Rules published by Main Roads Western Australia and as amended from time to time;
 - (b) the Western Australian Heavy Vehicle Accreditation, Maintenance Management Module Standards published by Main Roads Western Australia and as amended from time to time;
 - (c) the Western Australian Heavy Vehicle Accreditation, Fatigue Management Module Standards published by Main Roads Western Australia and as amended from time to time.
- (2) If there is any inconsistency between a provision of a road law and a document mentioned in subregulation (1), the provision of the road law prevails to the extent of the inconsistency.

217. Applications for renewal of accreditation

- (1) An application for a person's accreditation to be renewed must be in a form approved by the Commissioner of Main Roads.
- (2) An application for a person's accreditation to be renewed must be accompanied by the relevant fee under regulation 218.
- (3) The Commissioner of Main Roads may renew a person's accreditation if satisfied that the person continues to have in place systems that accord with the requirements of section 44(4).

As at 24 Oct 2016 Version 00-j0-01 page 135

Part 8 Mass, dimension and loading requirements

Division 7 Accreditation

r. 218

218. Fees for application for accreditation, renewal

The fee payable for an application for a person to be accredited or for a person's accreditation to be renewed is \$225.

219. Applications for variation of accreditation

An application for the variation of an accreditation must be in a form approved by the Commissioner of Main Roads.

220. Accreditation duration, certificates

- (1) An accreditation, renewal of an accreditation or a variation of an accreditation may have effect for up to 36 months from the day of the accreditation, renewal or variation, as is applicable in the case.
- (2) The Commissioner of Main Roads may issue a certificate to an accredited person specifying the duration of the accreditation.

221. Suspension, cancellation of accreditation

- The Commissioner of Main Roads may, by notice in writing (1) given to an accredited person, cancel or suspend the person's accreditation if —
 - (a) the person was accredited on the basis of incorrect or misleading information, whether or not fraud or misrepresentation was involved; or
 - (b) the Commissioner is not or is no longer satisfied as to a matter mentioned in section 44(4)(a), (b) or (c) in relation to the accredited person; or
 - the Commissioner has reason to suspect that there are (c) other grounds on which the Commissioner could, if then considering whether to accredit the person, refuse to accredit the person; or
 - action required to be taken by or on behalf of the (d) accredited person has not been taken; or

Version 00-j0-01 As at 24 Oct 2016 page 136

- a safety-related incident occurs in relation to a vehicle the operation of which is controlled or directed by the person.
- Cancellation or suspension of an accreditation under (2) subregulation (1) does not affect the liability of a person to any penalty attributable to anything mentioned in subregulation (1)(a).

Notification and reconsideration of accreditation decisions 222.

Part 15 provides for the notification and reconsideration of certain decisions made under Part 4 Division 4 of the Act.

Part 9 — Miscellaneous prescribed matters

223. Receivers: transport documentation

These persons are declared to be excluded from the definition of *receiver* in section 98(1) —

- (a) a person who receives or unpacks goods in the performance of a function or the exercise of a power under a law of the State or the Commonwealth;
- (b) a person that
 - (i) is, or is an employee or agent of, a body prescribed as a Government Business Enterprise under the *Commonwealth Authorities and Companies Regulations 1997* (Commonwealth); and
 - (ii) receives or unpacks goods for the purposes of the Government Business Enterprise.

224. Previous convictions of MDLR offences under provisions of corresponding law

- (1) In this regulation
 - **HVNL** means the Heavy Vehicle National Law, set out in the Schedule to the *Heavy Vehicle National Law Act 2012* (Queensland).
- (2) If the HVNL applies as a law of another jurisdiction, a provision of the HVNL that corresponds to a provision mentioned in the definition of *MDLR offence* is prescribed for section 122(b).

225. Fee for substitution of vehicle for omnibus

The fee payable before the CEO can give consent for the purposes mentioned in section 130(2) is \$1.00.

page 138 Version 00-j0-01 As at 24 Oct 2016

Part 10

Part 10 — Standards and requirements for motor vehicles, trailers and combinations

Division 1 — Preliminary

226. Terms used

In this Part —

adopted standard means a standard, except a national standard, that is applied, adopted or incorporated under this Part and, unless the contrary intention appears, a reference to an adopted standard in a regulation or subregulation in this Part is a reference to the standard as in force on 1 November 2002:

ADR means a national standard;

air brake means an air-operated or air-assisted brake;

braking system, of a vehicle, means all the brakes of the vehicle and all the components of the mechanisms by which they are operated;

British Standard means a standard approved for publication on behalf of the British Standards Institution, being an institution established under royal charter in the United Kingdom;

emergency brake means a brake designed to be used if a service brake fails;

emergency vehicle means any of these —

- a police vehicle ordinarily used by police officers in the course of carrying out their duties;
- (b) a vehicle operated by
 - a fire brigade under the Fire Brigades Act 1942; (i)
 - a bush fire brigade under the Bush Fires (ii) Act 1954; or
 - (iii) the department of the Public Service principally assisting in the administration of the Fire and Emergency Services Act 1998,

As at 24 Oct 2016 Version 00-j0-01 page 139

Part 10 Standards and requirements for motor vehicles, trailers and

combinations

Division 1 Preliminary

r. 226

and ordinarily used by members of the brigade or members of staff of that department in the course of carrying out their duties;

- (c) an ambulance;
- (d) an emergency vehicle within the meaning of a corresponding law;
- (e) a vehicle in respect of which a declaration under regulation 227(a) is in force;

national standard means a national standard under the *Motor Vehicle Standards Act 1989* (Commonwealth) and unless the contrary intention appears, means the national standard as in force on 1 November 2002;

rear fog light means a light used on a vehicle to make it more easily visible from the rear in dense fog;

road tank vehicle has the same meaning as in the ADG Code as defined in Dangerous Goods Safety (Road and Rail Transport of Non-explosives) Regulations 2007 regulation 4;

school bus means a motor vehicle that —

- (a) is equipped to carry more than 8 adult persons; and
- (b) is, at the material time, being used to pick up, transport and set down school children; and
- (c) is solely or principally used for the purpose mentioned in paragraph (b);

second edition ADR means a national standard incorporated in the document described as the Australian Design Rules for Motor Vehicle Safety, Second Edition originally published by the then Commonwealth Department of Transport;

street rod vehicle means a vehicle that has been modified for safe road use and that —

- (a) has a body and frame that were built before 1949; or
- (b) is a replica of a vehicle the body and frame of which were built before 1949;

page 140 Version 00-j0-01 As at 24 Oct 2016

Application

Division 2

third edition ADR means a national standard incorporated in the document described as the Australian Design Rules for Motor Vehicles and Trailers, Third Edition published by the then Federal Office of Road Safety of the Commonwealth Department of Transport and Regional Development;

transport enforcement vehicle means a vehicle in respect of which a declaration under regulation 227(b) is in force;

vacuum brakes means vacuum-operated or vacuum-assisted brakes.

[Regulation 226 amended in Gazette 20 Sep 2016 p. 3982.]

Declaration of vehicles as emergency, transport enforcement vehicles

The CEO may, for the purposes of this Part, declare a vehicle, or each vehicle in a class of vehicles, to be —

- (a) an emergency vehicle; or
- (b) a transport enforcement vehicle.

Division 2 — Application

228. Application

This Part does not apply to any of these vehicles —

- (a) a vehicle used only on a railway or tramway;
- (b) a vehicle designed to be controlled by a person walking next to it;
- (c) a bicycle;
- (d) any vehicle (other than a power assisted pedal cycle) propelled by a motor with a maximum power output of not over 200 W;
- (e) a motorised wheelchair that cannot travel at over 10 km/h;
- (f) an animal drawn vehicle as defined in regulation 390;

As at 24 Oct 2016 Version 00-j0-01 page 141

Part 10 Standards and requirements for motor vehicles, trailers and

combinations

Division 2

r. 229

Application

a vehicle used for the purpose of road maintenance or (g) road construction if it is —

- situated between traffic signs on a road maintenance or road construction site; and
- operated for, by or under the control of a (ii) government department, government instrumentality, statutory authority or local government; and
- fitted with a light displaying intermittent yellow (iii) flashes (or flashes of another colour or colours approved by the CEO).

229. **Non-application of this Part: exemptions**

- (1) A provision of this Part does not apply to a vehicle if the vehicle is exempt from -
 - (a) the provision under another law of this State; or
 - the corresponding provision of the law of another State, (b) a Territory or the Commonwealth.
- (2) However, the vehicle is exempt only if all conditions of the exemption (if any) are being complied with.

230. Non-application of this Part: inconsistent ADR requirements

A provision of Divisions 5 to 13 inclusive does not apply to a vehicle if —

- the provision is inconsistent with a requirement of a (a) second or third edition ADR applying to the vehicle; and
- (b) the vehicle complies with the requirement.

231. Non-application of this Part: approvals under *Motor Vehicle* Standards Act 1989 (Commonwealth)

A provision of Divisions 5 to 13 inclusive does not apply to a vehicle if —

page 142 Version 00-j0-01 As at 24 Oct 2016 Standards and requirements for motor vehicles, trailers and Part 10 combinations

Offences and penalties **Division 3**

r. 232

- the vehicle does not comply with a requirement of an (a) ADR applying to the vehicle; and
- (b) the provision of these regulations corresponds to the requirement of the ADR; and
- despite the non-compliance, approval has been given, (c) under the Motor Vehicle Standards Act 1989 (Commonwealth) section 10A(2) or (3), to place identification plates on vehicles of that type; and
- the vehicle complies with the approval conditions (if (d) any).

Division 3 — Offences and penalties

232. Motor vehicles, trailers and combinations to comply with applicable standards and requirements

A person must not drive or use a vehicle unless there is (1) compliance with each provision in this Part that applies to the vehicle or a combination of which the vehicle is a part.

Penalty: a fine of 16 PU.

Modified penalty: 2 PU.

(2) A person must not permit a vehicle to be driven or used unless there is compliance with each provision in this Part that applies to the vehicle or a combination of which the vehicle is a part.

Penalty: a fine of 16 PU.

Modified penalty: 2 PU.

(3) A person does not commit an offence under subregulation (1) or (2) only because the person drives or uses, or permits the driving or use of, a vehicle that is the subject of an offence under regulation 234 or 235.

233. Certain movement of defective vehicles permitted

A person does not commit an offence under regulation 232(1) or (2) in relation to a vehicle if the vehicle —

page 143 As at 24 Oct 2016 Version 00-j0-01

Part 10 Standards and requirements for motor vehicles, trailers and

combinations

Division 3 Offences and penalties

r. 234

- is being driven in accordance with each defect notice (a) that is in effect for the vehicle; or
- (b) cannot be moved, but arrangements for it to be removed from the road are made as soon as practicable; or
- is being or has been, as far as practicable, removed from (c) the carriageway for the purpose of repairing it or arranging for it to be removed from the road, and the vehicle is repaired or removed from the road as soon as practicable; or
- is being driven directly to a place where it is to be (d) repaired and driving it on the road is unlikely to endanger any person or property; or
- (e) is being tested for the purpose of repairing it and driving it on the road is unlikely to endanger any person or property.

234. Tampering with a speed limiting device

If under regulation 363 a vehicle is required to be fitted with a speed limiting device, a person must not tamper with or modify the device so as to cause the vehicle to be capable of being driven at a speed that exceeds 100 km/h.

Penalty: a fine of 20 PU.

Modified penalty: 5 PU.

235. **Alteration of vehicles**

(1) In this regulation —

> alcohol interlock has the meaning given in the Road Traffic (Authorisation to Drive) Act 2008 section 5A(1);

derivative of a car means a motor vehicle of the same make as a factory produced car and in which the forward part of the body form and the greater part of the mechanical equipment are the same as those in the car.

(2) A person must not, without the approval of the CEO, alter a car or a derivative of a car from —

As at 24 Oct 2016 page 144 Version 00-j0-01

- the manufacturer's specifications; or (a)
- (b) its form when it was first licensed, in regard to any part of its construction, equipment or fittings that was effected, manufactured or constructed in accordance with an ADR by making an alteration mentioned in the Table.

Penalty: a fine of 16 PU. Modified penalty: 2 PU.

Table of alterations requiring approval

Alteration

- 1. Fitting an engine of greater displacement volume than an engine that was available as an option for the vehicle with the same braking system.
- 2. Making modifications to braking systems which include the fitting of smaller diameter brake drums, or narrower brake drums or brake shoes which reduce the swept area of braking surface or which reduce the weight of the brake drum or disc.
- 3. Fitting any wheel rim with more than a single weld around the circumference, or which does not conform to one of the dimensional standards for wheel rims set down in the Tyre and Rim Standards Manual issued by the Tyre and Rim Association.
- 4. Widening the wheel track of front or rear wheels by more than 25 mm beyond the maximum specified by the vehicle manufacturer.
- 5. Fitting spacers between wheels and hubs additional to any provided by the vehicle manufacturer.
- Fitting wheel nuts which do not engage the thread of 6. the wheel studs for at least the same length as the nuts provided by the vehicle manufacturer, or wheel nuts which do not match with the taper on the wheel.

page 145 As at 24 Oct 2016 Version 00-j0-01

Part 10 Standards and requirements for motor vehicles, trailers and

combinations

Division 3

Offences and penalties

r. 235

Alteration

- 7. Fitting tyres other than those appropriate to the wheel rim as specified in the Tyre and Rim Standards Manual issued by the Tyre and Rim Association.
- 8. Making modifications to an axle, axles or suspension which reduces the available suspension travel from static conditions to full bump position to less than two-thirds of that provided by the vehicle manufacturer.
- 9. Making modifications to an axle, axles or suspension so that any part of the vehicle other than the tyre or rim will contact a road surface in the case of the deflation of any tyre.
- 10. Welding or heating any axle, stub axle, steering arm or steering knuckle support.
- 11. Lengthening or shortening the chassis frame, or the body structure in the case of a vehicle of mono (chassis-less) construction.
- (3) A person must not, without the approval of the CEO, alter a motor vehicle or trailer not being a car or a derivative of a car from
 - (a) the manufacturer's specifications; or
 - (b) its form when it was first licensed, in regard to chassis, frame, wheels, suspension, steering, brakes, axles, engine, body structure or exhaust system.

Penalty: a fine of 16 PU.

Modified penalty: 2 PU.

(3A) Despite subregulations (2) and (3), a person may alter a motor vehicle by installing an alcohol interlock without the approval of the CEO.

page 146 Version 00-j0-01 As at 24 Oct 2016

Standards and requirements for motor vehicles, trailers and Part 10 combinations **Division 4** Compliance with Australian Design Rules and adopted standards r. 236

- (4) If the CEO approves of any modifications under subregulation (2) or (3), a vehicle modification permit must be issued by the CEO, upon receipt by the CEO of a fee of \$19.50.
- (5) A person must not change or alter the body or equipment of a motor vehicle in a way that adversely affects the safe operation of the vehicle.

Penalty: a fine of 16 PU.

Modified penalty: 2 PU.

A responsible person for a licensed vehicle must, whenever an (6) alteration is made to the vehicle or its equipment affecting the accuracy of any particulars of the description in the licence, give notification of the alteration to the CEO as soon as practicable after the alteration is made.

Penalty: a fine of 16 PU.

Modified penalty: 2 PU.

A person must not, without the approval of the CEO, remove a (7) compliance plate from a vehicle or deface or modify a compliance plate.

Penalty for an offence under this subregulation: a fine of 16 PU. Modified penalty for an offence under this subregulation: 2 PU.

[Regulation 235 amended in Gazette 12 Jun 2015 p. 2040; 14 Jun 2016 p. 2000; 20 Sep 2016 p. 3983.]

Division 4 — Compliance with Australian Design Rules and adopted standards

236. Compliance with second edition ADRs

- (1) In this regulation *vehicle* means a motor vehicle, trailer or combination.
- If a second edition ADR recommends that the ADR should (2) apply to the design and construction of a vehicle, the vehicle must comply with the ADR.

page 147 As at 24 Oct 2016 Version 00-i0-01

Part 10 Standards and requirements for motor vehicles, trailers and

combinations

Division 4 Compliance with Australian Design Rules and adopted

standards

r. 237

(3) If a second edition ADR contains a requirement for a type of equipment fitted to a vehicle built on or after a stated time, any equipment of the same type fitted to the vehicle after it is built must comply with —

- the requirement as in force when the vehicle was built; (a) or
- (b) if the requirement is amended after the vehicle is built and before the equipment is fitted — the requirement as in force —
 - (i) when the vehicle was built; or
 - when the equipment was fitted; or (ii)
 - at any time between when the vehicle was built (iii) and the equipment was fitted.
- (4) However, a vehicle, or equipment fitted to a vehicle, need not comply with a recommendation or requirement of a second edition ADR if
 - the recommendation or requirement is replaced by, or is inconsistent with, a requirement of a third edition ADR applying to the vehicle or equipment; and
 - the vehicle or equipment complies with the requirement (b) of the third edition ADR.
- (5) If a second edition ADR allows a vehicle built on or after a stated time to be fitted with equipment, a vehicle built before the time may also be fitted with the equipment.

237. **Interpretation of certain second edition ADRs**

The words *left* and *right* in the second edition ADRs have the opposite meaning in the application of the ADRs, in accordance with these regulations, to a motor vehicle with a left-hand drive —

- ADR 8 Safety Glass; (a)
- ADR 12 Glare Reduction in Field of View; (b)

As at 24 Oct 2016 page 148 Version 00-j0-01

Standards and requirements for motor vehicles, trailers and Part 10 combinations

Compliance with Australian Design Rules and adopted **Division 4** standards

r. 238

- ADR 14 Rear Vision Mirrors; (c)
- ADR 16 Windscreen Wipers and Washers; (d)
- ADRs 18 and 18A Location and Visibility of (e) Instruments;
- ADRs 35 and 35A Commercial Vehicle Braking (f) Systems.

Note: The Table lists some terms used in the third edition ADRs and the corresponding term used in these regulations.

regulations.	
Third edition ADRs	These regulations
dipped-beam headlamp	low-beam (for a headlight)
front fog lamp	front fog light
rear fog lamp	rear fog light
Wheelguard	mudguard
main-beam headlamp	high-beam (for a headlight)
reversing lamp	reversing light
direction indicator lamp	direction indicator light
stop lamp	brake light
rear registration plate lamp	number plate light
front position (side) lamp	parking light
rear position (side) lamp	tail light
end-outline marker lamp	front or rear clearance light
external cabin lamp	external cabin light
internal lamp	interior light
side marker lamp	side marker light
daytime running lamp	daytime running light
rear reflex reflector, non-triangular	rear reflector
front reflex reflector, non-triangular	front reflector
side reflex reflector, non-triangular	side reflector

238. Compliance with third edition ADRs

- In this regulation (1) vehicle means a motor vehicle, trailer or combination.
- (2) If a third edition ADR applies to the design and construction of a vehicle, the vehicle must comply with the ADR.

page 149 As at 24 Oct 2016 Version 00-j0-01

Part 10 Standards and requirements for motor vehicles, trailers and

combinations

Division 4 Compliance with Australian Design Rules and adopted

standards

r. 239

(3) If a third edition ADR contains a requirement for a type of equipment fitted to a vehicle built on or after a stated time, any equipment of the same type fitted to the vehicle after it is built must comply with —

- the requirement as in force when the vehicle was built; (a) or
- (b) if the requirement is amended after the vehicle is built and before the equipment is fitted — the requirement as in force —
 - (i) when the vehicle was built; or
 - when the equipment was fitted; or (ii)
 - at any time between when the vehicle was built (iii) and the equipment was fitted.
- (4) However, a vehicle, or equipment fitted to a vehicle, need not comply with a requirement of a third edition ADR if
 - the requirement is replaced by, or is inconsistent with, a requirement of a later version of the ADR applying to the vehicle or equipment; and
 - (b) the vehicle or equipment complies with the requirement of the later version.
- (5) If a third edition ADR allows a vehicle built on or after a stated time to be fitted with equipment, a vehicle built before the time may also be fitted with the equipment.

239. Exception to compliance with ADRs: vehicles that are not road vehicles

A vehicle need not comply with an ADR applied by regulation 236(2) or 238(2) if a determination or declaration under the *Motor Vehicle Standards Act 1989* (Commonwealth) section 5B provides that the vehicle is not a road vehicle for that Act.

Version 00-j0-01 As at 24 Oct 2016 page 150

Standards and requirements for motor vehicles, trailers and Part 10 combinations **Division 4** Compliance with Australian Design Rules and adopted standards

r. 240

240. **Exception to compliance with ADRs:** *Motor Vehicle* Standards Act 1989 (Commonwealth)

- A vehicle need not comply with an ADR applied by (1) regulation 236(2) or 238(2) if
 - despite non-compliance with the ADR, approval has been given, under the Motor Vehicle Standards Act 1989 (Commonwealth) section 10A(2) or (3), to place identification plates on vehicles of that type; and
 - the vehicle complies with the approval conditions (if (b) any).
- (2) A vehicle need not comply with an ADR applied by regulation 236(2) or 238(2) if
 - the vehicle may be supplied to the market under the Motor Vehicle Standards Act 1989 (Commonwealth) section 14A(1); and
 - for a vehicle for which an approval has been given under (b) that section — the vehicle complies with the approval conditions (if any).
- A vehicle need not comply with an ADR applied by (3) regulation 236(2) or 238(2) if
 - the vehicle may be used in transport in Australia under the Motor Vehicle Standards Act 1989 (Commonwealth) section 15(2); and
 - for a vehicle for which an approval has been given under (b) that section — the vehicle complies with the approval conditions (if any).

241. Partial exception to compliance with ADRs: personally imported vehicles

(1) In this regulation —

> personally imported vehicle means a vehicle built after 1968 that is imported into Australia by a person who -

As at 24 Oct 2016 page 151 Version 00-i0-01

Part 10 Standards and requirements for motor vehicles, trailers and combinations

Division 4 Compliance with Australian Design Rules and adopted standards

r. 242

- (a) owned and used the vehicle for a continuous period of at least 12 months before it was imported into Australia; and
- (b) when the vehicle was imported into Australia, was
 - (i) an Australian citizen or permanent resident or a person who had applied to become an Australian citizen or permanent resident; and
 - (ii) old enough to hold a licence or permit to drive the vehicle;

and

- (c) within the previous year, had not imported into Australia another vehicle owned by the person.
- (2) A personally imported vehicle must be fitted with
 - (a) seat belts that are as effective as seat belts that meet an Australian Standard or British Standard for seat belts as in force at 1 November 2002; and
 - (b) seat belt anchorages that meet the number and location requirements of second or third edition ADR 5; and
 - (c) child restraint anchorages that meet the number, location, accessibility, thread size and form requirements of second edition ADR 34 or third edition ADR 5 or 34; and
 - (d) head restraints that meet the number, location and size requirements of second or third edition ADR 22.
- (3) However, a personally imported vehicle need only meet the requirements of an ADR mentioned in subregulation (2) if the ADR recommends that it applies or should apply to a vehicle of the same type.
- (4) A personally imported vehicle need not otherwise comply with an ADR applied by regulation 236(2) or 238(2).

page 152 Version 00-j0-01 As at 24 Oct 2016

242. Exception to compliance with adopted standards

A vehicle need not comply with an adopted standard if —

- (a) the standard is replaced by, or is inconsistent with, a later version of the standard; and
- (b) the vehicle complies with the later version of the standard.

Division 5 — General safety requirements

243. Motor vehicles and trailers to be properly maintained

- (1) This regulation
 - (a) applies to a motor vehicle or trailer whether or not it forms part of a combination; and
 - (b) does not apply to an agricultural implement.
- (2) A motor vehicle must
 - (a) be in a condition that enables it to be driven safely; and
 - (b) be in a condition that is unlikely to occasion unreasonable annoyance to any person or damage to any property; and
 - (c) have all of its parts in serviceable condition.
- (3) Each vehicle forming part of a combination, other than the first or only motor vehicle forming part of the combination must
 - (a) be in a condition that enables it to be towed safely; and
 - (b) be in a condition that is unlikely to occasion unreasonable annoyance to any person or damage to any property; and
 - (c) have all of its parts in serviceable condition.
- (4) A trailer must
 - (a) be in a condition that enables it to be towed safely; and

As at 24 Oct 2016 Version 00-j0-01 page 153

Part 10 Standards and requirements for motor vehicles, trailers and

combinations

Division 5 General safety requirements

r. 244

(b) be in a condition that is unlikely to occasion unreasonable annoyance or injury to any person or damage to any property; and

- (c) have all of its parts in serviceable condition.
- (5) For this regulation, a vehicle is not in a condition that enables it to be driven or towed safely if driving or towing the vehicle would endanger the person driving or towing the vehicle, anyone else in or on the vehicle (or the combination of which it forms part) or other road users.

244. Motor vehicle steering

(1) In this regulation —

motor vehicle means a motor vehicle built or used mainly for the transport of goods or people by road.

- (2) A motor vehicle that is a heavy vehicle must have a right-hand drive.
- (3) A motor vehicle that is a light vehicle but not a motor cycle must have a right-hand drive unless
 - (a) the vehicle is more than 30 years old; or
 - (b) the vehicle
 - (i) is more than 15 years old, but not more than 30 years old; and
 - (ii) is used solely for personal use.
- (4) A motor vehicle has a right-hand drive if the centre of at least one steering control of the vehicle is to the right of, or in line with, the centre of the vehicle.
- (5) A component of the steering system of a motor vehicle that is essential for effective steering of the vehicle must be built to transmit energy by mechanical means only.
- (6) Failure of a non-mechanical component of the steering system must not prevent effective steering of the vehicle.

page 154 Version 00-j0-01 As at 24 Oct 2016

245. Motor vehicle turning ability

- (1) A motor vehicle must be able to turn in a circle not over 25 m in diameter, measured by the outer edge of the tyre track at ground level.
- (2) The vehicle must be able to comply with subregulation (1) whether it turns to the left or to the right.

246. Motor vehicles to travel backwards and forwards

A motor vehicle with an unloaded mass over 450 kg must be able to be driven both backwards and forwards when the driver is in the normal driving position.

247. Protrusions to certain vehicles

- (1) An object fitted to a motor vehicle, trailer or any vehicle in a combination must be designed, built and fitted to the vehicle in a way that minimises the likelihood of injury to a person making contact with the vehicle.
- (2) However, subregulation (1) does not apply to an object fitted to a motor vehicle, trailer or any vehicle in a combination if
 - (a) the vehicle was designed before 1965 and the object was part of the design of the vehicle; or
 - (b) the object was fitted to the vehicle before 1965 in accordance with the law of the place where the object was fitted.

248. Motor vehicle view and controls

A motor vehicle must be built —

- (a) to allow the driver a view of the road and of traffic to the front and sides of the vehicle so the driver can drive the vehicle safely; and
- (b) with its controls located so the driver can drive the vehicle safely.

As at 24 Oct 2016 Version 00-j0-01 page 155

Part 10 Standards and requirements for motor vehicles, trailers and

combinations

Division 5

General safety requirements

r. 249

249. Seating

A seat for a driver or passenger in a vehicle must be securely attached to the vehicle.

250. Mudguards and spray suppression for certain vehicles

- (1) A motor vehicle, trailer or any vehicle in a combination must have firmly fitted a mudguard for each wheel or for adjacent wheels.
- (2) Subregulation (1) does not apply to a vehicle if
 - (a) the construction or use of the vehicle makes the fitting of mudguards unnecessary or impracticable; or
 - (b) the body or part of the body of the vehicle acts as a mudguard.
- (3) A mudguard fitted to a heavy vehicle must, when the wheels of the vehicle are in position to move straight ahead
 - (a) reduce the danger of a person contacting the moving wheels; and
 - (b) for the rear wheels
 - (i) cover the overall tyre width of the wheel or wheels to which it is fitted; and
 - (ii) be fitted so the height above ground level of the lowest edge of the rear of the mudguard is not over one-third of the horizontal distance between the edge and the centre of the rearmost axle.
- (4) However, a mudguard may be up to
 - (a) 230 mm above ground level; or
 - (b) on a vehicle built to be used off road 300 mm above ground level.
- (5) The outside of a rear mudguard, except a mudflap, of a motor vehicle, trailer or any vehicle in a combination that can be seen from the rear of the vehicle must be coloured white or silver if the vehicle —

page 156 Version 00-j0-01 As at 24 Oct 2016

r. 251

- is at least 2.2 m wide; and (a)
- (b) has a body the vertical measurement of which is under 300 mm at the rear, measured from the lowest point of the body above ground level to the highest point; and
- is not fitted with rear marking plates in accordance with (c) regulation 328.
- For subregulation (5)(a), the width of a vehicle is measured (6)disregarding any anti-skid device mounted on wheels, central tyre inflation systems, lights, mirrors, reflectors, signalling devices and tyre pressure gauges.

251. Motor vehicle horns, alarms

- A motor vehicle must be fitted with at least one horn or other (1) device that can give sufficient audible warning to other road users of the approach or position of the vehicle.
- A motor vehicle must not be fitted with a device that can make a (2) sound —
 - (a) like the sound of a siren, bell, exhaust whistle or compression whistle; or
 - alternating between different tones or frequencies on a (b) regular time cycle.
- (3) Subregulation (2) does not apply to
 - an emergency vehicle; or (a)
 - (b) a transport enforcement vehicle; or
 - an Australian Protective Service vehicle; or (c)
 - an Australian Customs and Border Protection Service (d) vehicle: or
 - an Airservices Australia vehicle; or (e)
 - a vehicle at least 25 years old that is fitted as an (f) emergency vehicle if
 - the vehicle is used for exhibition purposes; or

As at 24 Oct 2016 Version 00-j0-01 page 157

Part 10 Standards and requirements for motor vehicles, trailers and combinations

Division 5 General safety requirements

r. 252

it is part of a collection of former emergency (ii) vehicles;

or

- an anti-theft alarm if the alarm cannot be operated while (g) the vehicle's ignition is on.
- A motor vehicle may be fitted with a device that (4)
 - (a) emits a regular, intermittent sound while the vehicle is reversing or in reverse gear; and
 - (b) is not louder than is necessary so the driver, and a person near the vehicle, can hear the device when it is operating.

252. Motor vehicle rear vision mirrors

- A rear vision mirror or mirrors must be fitted to a motor vehicle (1) as required by this regulation so that a driver of the vehicle can clearly see by reflection the road behind the vehicle and any following or overtaking vehicle.
- At least one rear vision mirror must be fitted to these (2) vehicles —
 - (a) a car;
 - a motor tricycle with 2 front wheels; (b)
 - a motor cycle, or motor tricycle with one front wheel, (c) built before July 1975.
- At least one rear vision mirror must be fitted to each side of (3) these vehicles
 - a motor vehicle with a GVM of more than 3.5 t; (a)
 - (b) a motor cycle, or motor tricycle with one front wheel, built after June 1975.
- A motor vehicle with a GVM of 3.5 t or less (except a motor (4) vehicle mentioned in subregulation (2) or (3)) must be fitted with —

As at 24 Oct 2016 page 158 Version 00-j0-01

- (a) at least one rear vision mirror on the right side of the vehicle; and
- (b) at least one rear vision mirror on the left side of the vehicle or inside the vehicle.
- (5) A rear vision mirror fitted to a motor vehicle with a GVM of more than 3.5 t must not project beyond the widest part of the vehicle (excluding lights, signalling devices and reflectors)
 - (a) over 230 mm if it can fold to project not over 150 mm beyond the widest part; or
 - (b) otherwise, over 150 mm.

253. Surfaces of rear vision mirrors

- (1) A rear vision mirror required to be fitted to the side of a motor vehicle with a GVM of more than 3.5 t must have a reflecting surface of at least 150 cm².
- (2) The reflecting surface of a rear vision mirror that is required to be fitted to a motor cycle or moped must
 - (a) each be of the same curvature; and
 - (b) if convex, be part of a notional sphere with a radius of at least 1.2 m.
- (3) A motor vehicle may be fitted with additional rear vision mirror surfaces that are flat or convex or a combination of flat and convex surfaces.

254. Motor vehicle automatic transmission

- (1) This regulation applies only to a motor vehicle with 4 or more wheels.
- (2) A motor vehicle fitted with an automatic transmission must have an engine starter mechanism that cannot operate when the transmission control is in a position to drive the vehicle.

As at 24 Oct 2016 Version 00-j0-01 page 159

Part 10 Standards and requirements for motor vehicles, trailers and

combinations

Division 5 General safety requirements

r. 255

(3) A motor vehicle built after 1975 that is fitted with an automatic transmission must have an indicator in the driver's compartment showing the transmission control position.

255. Motor vehicle diesel engines

A motor vehicle propelled by a compression ignition engine (commonly known as a diesel engine) must be fitted with a device preventing the engine from being started accidentally or inadvertently.

256. Motor vehicle bonnet securing devices

- (1) A motor vehicle with a moveable body panel forward of the windscreen that covers an engine or luggage storage or battery compartment, must have a device to secure the panel.
- (2) If the panel opens from the front in a way that partly or completely obstructs the driver's forward view through the windscreen, the panel must have primary and secondary devices to secure the panel.

257. Electrical wiring, connections and installations in various vehicles

- (1) The wiring of electrical equipment of a motor vehicle, trailer or any vehicle in a combination, except the high tension ignition wiring, must
 - (a) be supported at intervals of not over 600 mm, unless the vehicle is a pole-type trailer with a pole with an adjustable length, or an extendible trailer; and
 - (b) be insulated at each of its joints; and
 - (c) be located where it cannot
 - (i) become overheated; or
 - (ii) contact moving parts; or
 - (iii) come near enough to the fuel system to be a fire hazard;

page 160 Version 00-j0-01 As at 24 Oct 2016

General safety requirements

Division 5

r. 258

and

- (d) be protected from chafing.
- (2) The electrical connectors between motor vehicles and trailers, for the operation of the vehicle lights required by this Part, must comply with
 - (a) AS 2513-1982 Electrical Connections for Trailer Vehicles; or
 - (b) International Standards Organisation ISO 1185 1997;or
 - (c) Society of Automotive Engineers SAE J 560 1998; or
 - (d) AS 4735-2003 Heavy road vehicles Electrical connectors for articulated vehicles.
- (3) A trailer must be equipped with an electrical conductor, independent of the trailer coupling, that provides a return path between the electrical circuits of the trailer and towing vehicle.
- (4) The electrical wiring, connections and installations of a semi-trailer, dog trailer or converter dolly used in a road train over 19 m long after June 1998 must comply with third edition ADR 63, whether or not it was built before the date stated in the ADR for vehicles of that type.

258. Motor vehicle TVs, VDUs

- (1) A television receiver or visual display unit must not be installed in or on a motor vehicle so any part of the image on the screen is visible to the driver from the normal driving position.
- (2) However, subregulation (1) does not apply to
 - (a) a television receiver or visual display unit that cannot be operated when the vehicle is moving; or
 - (b) a driver's aid in any vehicle or a destination sign in a bus.

As at 24 Oct 2016 Version 00-j0-01 page 161

Part 10 Standards and requirements for motor vehicles, trailers and

combinations

Division 5 General safety requirements

r. 259

(3) A television receiver, or visual display unit, and its associated equipment in or on a motor vehicle must be securely mounted in a position that —

- (a) does not obscure the driver's view of the road; and
- (b) does not impede the movement of a person in the vehicle.

259. Motor vehicle windscreens and windows

(1) In this regulation —

approved material means material with the same characteristics as material mentioned in any of these standards —

- (a) AS R1-1965 Safety Glass for Land Transport;
- (b) AS R1-1968 Safety Glass for Land Transport;
- (c) AS 2080-1977 Safety Glass for Vehicles;
- (d) British Standard BS 857:1967 Specification for Safety Glass for Land Transport;
- (e) British Standard BS 5282:1975 Road Vehicle Safety Glass;
- (f) British Standard BS AU178:1980 Road Vehicle Safety Glass;
- (g) Japanese Industrial Standard JIS R 3211-1979 Safety Glasses for Road Vehicles;
- (h) American National Standard ANSI Z26.1-1980 Safety Code for Safety Glazing Materials for Glazing Motor Vehicles Operating on Land Highway;

transparent material does not include any coating added to the windscreen, window or partition after its manufacture.

- (2) Transparent material used in a windscreen, window or an interior partition, of a motor vehicle must be of approved material if
 - (a) the vehicle was built after June 1953; or

page 162 Version 00-j0-01 As at 24 Oct 2016

(b) the material was first fitted to the vehicle after June 1953.

260. Motor vehicle window tinting

(1) In this regulation —

glazing means material fitted to the front, sides, rear or interior of a vehicle, through which the driver can see the road, but does not include a coating added after manufacture of the material;

luminous transmittance, for glazing, means the amount of light that can pass through the glazing as a percentage of the amount of light that would be transmitted if the glazing were absent.

- (2) Glazing used in a windscreen of a motor vehicle must have a luminous transmittance of at least
 - (a) for a motor vehicle built after 1971 75%; or
 - (b) for another motor vehicle 70%.
- (3) Windscreen glazing of a motor vehicle must not be coated in a way that reduces its luminous transmittance.
- (4) Subregulations (2) and (3) do not apply to the greater of these areas of a windscreen
 - (a) the area above the highest point of the windscreen that is swept by a windscreen wiper;
 - (b) the upper 10% of the windscreen.
- (5) Glazing used in a window or interior partition of a motor vehicle must have a luminous transmittance of at least 70%.
- (6) Glazing in a window of a motor vehicle other than the windscreen may be coated to achieve a luminous transmittance of not less than 35%.
- (7) Glazing of a motor vehicle that has been coated to reduce its luminous transmittance must not have a reflectance of over 10%.

As at 24 Oct 2016 Version 00-j0-01 page 163

Part 10 Standards and requirements for motor vehicles, trailers and

combinations

Division 5 General safety requirements

r. 261

(8)The luminous transmittance requirement in subregulation (6) applies to a vehicle instead of the corresponding requirement in the relevant ADR.

261. Motor vehicle windscreen wipers and washers

- (1) A motor vehicle with 3 or more wheels that is fitted with a windscreen must be fitted with at least one windscreen wiper unless a driver in a normal driving position can obtain an adequate view of the road ahead of the motor vehicle without looking through the windscreen.
- (2) At least one windscreen wiper fitted to the motor vehicle must
 - be able to remove moisture from the part of the (a) windscreen in front of the driver to allow the driver an adequate view of the road ahead of the motor vehicle when the windscreen is wet; and
 - be able to be operated from a normal driving position; (b)
 - for a motor vehicle built after 1934 continue to (c) operate until the wiper is switched off; and
 - for a motor vehicle built after 1959 the driving position (d) of which is nearer one side of the vehicle than the other
 - be able to remove moisture from the part of the windscreen in front of the driver, and a corresponding part of the windscreen on the other side of the centre of the motor vehicle, to allow the driver an adequate view of the road ahead of the motor vehicle when the windscreen is wet: and
 - (ii) if the windscreen wipers are operated by engine manifold vacuum — be provided with a vacuum reservoir or pump to maintain the efficient operation of the wiper or wipers while the vehicle is in motion.

As at 24 Oct 2016 page 164 Version 00-j0-01

- If a motor vehicle was built after 1982 and is a heavy vehicle, it must also be fitted with a windscreen washer that can direct water onto the windscreen within the area swept by a windscreen wiper so the wiper can spread the water to all of the area swept by the wiper.
- (4) A windscreen washer of a motor vehicle must be able to be operated from a normal driving position.

262. Size and capacity of wheels and tyres of certain vehicles

The wheels and tyres fitted to an axle of a motor vehicle, trailer or any vehicle in a combination must be of sufficient size and capacity to carry the part of the vehicle's gross mass transmitted to the ground through the axle.

263. Pneumatic tyres for certain vehicles

A motor vehicle, trailer or any vehicle in a combination that was built after 1932 must be fitted with pneumatic tyres.

264. Pneumatic tyres for heavy vehicles

- (1) A heavy vehicle must not have pneumatic tyres of different carcass construction fitted to the same axle, but the tyres may have different cord materials and a different number of plies.
- (2) Subregulation (1) does not apply to a tyre being used in an emergency as a temporary replacement for a tyre complying with the subregulation.

265. Tyres for use on heavy vehicles

- (1) This regulation applies to a heavy vehicle instead of the tyre speed category requirements in the relevant ADR.
- A tyre fitted to a heavy vehicle must be suitable for road use at (2) the lesser of these speeds —
 - 100 km/h; (a)
 - the vehicle's top speed. (b)

As at 24 Oct 2016 page 165 Version 00-j0-01

Part 10 Standards and requirements for motor vehicles, trailers and

combinations

Division 5

General safety requirements

r. 266

266. Size and capacity of pneumatic tyres of certain vehicles

The size and capacity of a pneumatic tyre to be fitted to a motor vehicle, trailer or any vehicle in a combination must be decided using a cold inflation pressure that is not more than the lesser of —

- (a) the pressure recommended by the tyre manufacturer; and
- (b) a pressure of
 - for a radial ply tyre 825 kPa; or (i)
 - for another tyre 700 kPa. (ii)

267. Tyres defects of certain vehicles

A tyre fitted to a motor vehicle, trailer or any vehicle in a combination must be free of any apparent defect that could make the vehicle unsafe.

268. Manufacturer's rating for motor vehicle tyres

- (1) This regulation applies to a motor vehicle instead of the tyre speed category requirements in the relevant ADR.
- This regulation applies to a motor vehicle that (2)
 - (a) has 4 or more wheels; and
 - was built after 1972; and (b)
 - (c) is a light vehicle.
- (3) However, this regulation does not apply to a tyre if the tyre
 - is recommended by the vehicle builder as suitable for limited use on the vehicle in special circumstances at a speed less than the speed applying to the vehicle under subregulation (4); or
 - is being used in an emergency as a temporary (b) replacement for a tyre complying with this regulation.

Version 00-j0-01 As at 24 Oct 2016 page 166

- (4) A tyre fitted to a motor vehicle must, when first manufactured, have been rated by the tyre manufacturer as suitable for road use at the lesser of these speeds
 - a speed of at least
 - for a car with special features for off-road use 140 km/h; or
 - (ii) for another car — 180 km/h; or
 - for another motor vehicle 120 km/h; (iii)
 - (b) the vehicle's top speed.

269. **Retreads for certain vehicles**

- A tyre that is retreaded before 1 November 2002 must not be used on a motor vehicle, trailer or any vehicle in a combination if —
 - (a) AS 1973-1976 Retreaded Pneumatic Passenger Car and Light Truck Tyre or AS 1973-1985 Retreaded Pneumatic Passenger and Light Truck Tyre applies to the tyre; and
 - the tyre was retreaded after publication of the Australian (b) Standard; and
 - the tyre was not retreaded in accordance with (c) AS 1973-1976 Retreaded Pneumatic Passenger Car and Light Truck Tyre, AS 1973-1985 Retreaded Pneumatic Passenger and Light Truck Tyre or AS 1973-1993 Pneumatic Tyres — Passenger Car, Light Truck and *Truck/Bus* — *Retreading and Repair Processes*.
- (2) A tyre that is retreaded after 1 November 2002 must not be used on a vehicle if —
 - AS 1973-1993 Pneumatic Tyres Passenger Car, Light *Truck and Truck/Bus* — *Retreading and Repair* Processes applies to the tyre; and
 - the tyre was not retreaded in accordance with the (b) Australian Standard.

page 167 As at 24 Oct 2016 Version 00-j0-01

Part 10 Standards and requirements for motor vehicles, trailers and

combinations

Division 5 General safety requirements

r. 270

270. Tyre treads for certain vehicles

- A tyre on a motor vehicle must not have cleats or other gripping (1) devices that could damage road surfaces.
- Except at tread wear indicators, a tyre fitted to a motor vehicle, (2) trailer or any vehicle in a combination must have a tread pattern at least 1.5 mm deep in a band that runs continuously —
 - (a) across
 - for a heavy vehicle at least 75% of the tyre width that normally comes into contact with the road; or
 - for light vehicle the tyre width that normally (ii) comes into contact with the road;

and

- (b) around the whole circumference of the tyre.
- (3) A motor vehicle, trailer or any vehicle in a combination must not be fitted with a tyre that has been treated by recutting or regrooving the tread rubber, unless the tyre was –
 - constructed with an extra thickness of rubber designed for recutting or regrooving; and
 - labelled to indicate the construction. (b)

271. Motor cycle steering gear and handlebars

- The handlebars on a motor cycle must extend at least 250 mm, (1) but not over 450 mm, on each side of the centre line of the vehicle.
- (2) In taking a measurement for subregulation (1), mirrors and lights mounted on the handlebars of the motor cycle are disregarded.
- (3) The lowest part of the hand grip on the handlebars must not be higher than 380 mm above the attachment point of the handlebars to the motor cycle.

Version 00-j0-01 As at 24 Oct 2016 page 168

- (4) Hand grips on the handlebars must be fitted symmetrically.
- If a motor cycle has the head stem as the steering pivot point, (5) the horizontal distance from the midpoint between the head stem bearings to the centre of the front wheel must not be over 550 mm.



Maximum horizontal distance from midpoint between head stem bearings of motor cycle to centre of front wheel

272. Motor cycle foot rests

A motor cycle must be fitted with foot rests for the driver and for any passenger for whom a seating position is provided.

273. Motor cycle chain guards

- If the engine power of a motor cycle is transmitted to the rear (1) wheel by a chain, the driver and any passenger must be protected from the front sprocket and at least the upper part of the chain by
 - the frame or equipment of the motor cycle; or (a)
 - a chain guard. (b)
- A chain guard must cover the chain to a point (2)
 - at least 300 mm to the rear of the rearmost foot rest; or (a)
 - above the centre of the rear drive sprocket. (b)

page 169 As at 24 Oct 2016 Version 00-j0-01

Part 10 Standards and requirements for motor vehicles, trailers and

combinations

Division 6 Vehicle marking

r. 274

Division 6 — Vehicle marking

274. Identification numbers for vehicle and engine

(1) In this regulation —

number includes letter.

- (2) A motor vehicle must have an individual engine identification number clearly stamped, embossed or otherwise permanently marked on it.
- (3) A motor vehicle built after 1930 must have the engine identification number on its engine block or the main component of its engine.
- (4) A vehicle must have an individual vehicle identification number clearly stamped, embossed or otherwise permanently marked on a substantial part of its frame or chassis.
- (5) A VIN or engine identification number must be located where a person can read it easily without having to use tools to remove a part of the vehicle that would otherwise obstruct the person's view.

275. White or silver band on certain vehicles

- (1) This regulation applies to a motor vehicle, trailer or any vehicle in a combination that
 - (a) is at least 2.2 m wide; and
 - (b) has a body with a vertical measurement under 300 mm at the rear, measured from the lowest point of the body above ground level to the highest point; and
 - (c) is not fitted with rear marking plates in accordance with regulation 328.
- (2) For subregulation (1)(a), the width of a vehicle is measured disregarding any anti-skid device mounted on wheels, central tyre inflation systems, lights, mirrors, reflectors, signalling devices and tyre pressure gauges.

page 170 Version 00-j0-01 As at 24 Oct 2016

The vehicle must have a white or silver band at least 75 mm (3) high across the full width of the rearmost part of the body of the vehicle.

276. Warning signs for certain combinations

- (1) These vehicles must display road train warning signs complying with this regulation and regulation 277
 - a combination over 36.5 m long; (a)
 - (b) a road train over 30 m, but not over 36.5 m, long that includes one or more dog trailers.
- These vehicles must display road train warning signs, or a long (2) vehicle warning sign, complying with this regulation and regulation 277
 - a road train over 22 m, but not over 30 m, long that includes one or more dog trailers;
 - (b) a road train over 22 m, but not over 36.5 m, long that does not include a dog trailer.
- Another combination over 22 m, but not over 36.5 m, long must display a long vehicle warning sign complying with this regulation and regulation 277.
- (4) Subregulations (1), (2) and (3) do not apply to the extent of any inconsistency with a notice or permit issued under another law of this State that applies to the combination.
- (5) Road train warning signs must be used in pairs and fitted horizontally, one at the front and the other at the rear of the combination.
- A long vehicle warning sign must be fitted horizontally at the rear of the combination.

277. **Specifications for warning signs for certain combinations**

(1) A road train or long vehicle warning sign must be manufactured in one or 2 parts from sheet steel 0.8 mm thick or another

As at 24 Oct 2016 page 171 Version 00-j0-01

Part 10 Standards and requirements for motor vehicles, trailers and

combinations

Division 6 Vehicle marking

r. 277

material of at least the same stiffness, unless it is designed to be fixed to a vehicle using an adhesive.

- (2) The warning sign must be at least 1.02 m wide and at least 250 mm high.
- (3) A road train warning sign must display the words "road train", and a long vehicle warning sign must display the words "long vehicle", in black capital letters at least 180 mm high in typeface Series B (N) that complies with AS 1744-1975 Forms of Letters and Numerals for Road Signs.
- (4) If the warning sign is in 2 parts, one word of the expression "road train" or "long vehicle" must be on one part and the other word of the expression must be on the other part.
- (5) The warning sign must display the sign manufacturer's name or logo, and the brand and class of retro-reflective material used, in block letters not over 10 mm high.
- (6) The warning sign must have a black border.
- (7) The warning sign must be coated with yellow retro-reflective material of class 1 or 2 that meets AS 1906-1990 Retro-reflective Materials and Devices for Road Traffic Control Purposes.
- (8) The warning sign must be fitted so
 - (a) no part of the sign is
 - (i) over 1.8 m above ground level; or
 - (ii) under 500 mm above ground level;

and

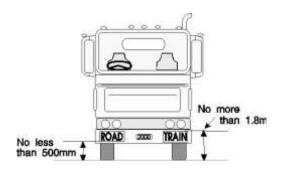
(b) if the sign is in 2 parts — the parts are fitted at the same height above ground level.

Vehicle configuration

Division 7

r. 278

Part 10



Positioning of a warning sign

278. Warning signs not to be displayed on other vehicles

- The whole or a part of a road train warning sign must not be (1) displayed on a vehicle unless the vehicle is in a combination or road train mentioned in regulation 276(1) or (2).
- (2) The whole or a part of a long vehicle warning sign must not be displayed on a vehicle unless the vehicle is in a combination or road train mentioned in regulation 276(2) or (3).

279. Left-hand drive signs

- (1) This regulation applies to a motor vehicle that is a heavy vehicle that has the centre of a steering control to the left of the centre of the vehicle.
- The vehicle must display the words "left hand drive" on the rear (2) of the vehicle.
- The words must be in letters at least 75 mm high, and in a (3) colour contrast with the background to the words.

Division 7 — Vehicle configuration

280. Axle configuration for various vehicles

- (1) A motor vehicle, except an articulated bus, must have only
 - one axle group or single axle towards the front of the vehicle; and

page 173 As at 24 Oct 2016 Version 00-j0-01

Part 10 Standards and requirements for motor vehicles, trailers and combinations

Division 7 Vehicle configuration

r. 280

- (b) one axle group or single axle towards the rear of the vehicle.
- (2) An articulated bus must have —
 - (a) on its front section
 - only one axle group or single axle towards the front of the section; and
 - (ii) only one axle group or single axle towards the rear of the section;

and

- (b) on another section — only one axle group or single axle.
- A trailer must have only
 - one axle group or single axle; or (a)
 - 2 axle groups, 2 single axles or one axle group and (b) single axle, in this configuration
 - one axle group or single axle towards the front of the vehicle, with all the wheels on the axle group or single axle connected to the steering mechanism for that part of the trailer; and
 - (ii) one axle group or single axle towards the rear of the vehicle.
- (4) A semi-trailer that is extendible or is fitted with sliding axles must
 - have a securing device that (a)
 - can securely fix the extendible part or sliding axles to the rest of the vehicle in any position of adjustment provided; and
 - is located in a position that can prevent (ii) accidental or inadvertent release, if the device is mounted on the chassis of the vehicle; and
 - is fitted with a visible or audible warning system (iii) to indicate to a person standing beside the vehicle that the device is not engaged; and

page 174 As at 24 Oct 2016 Version 00-j0-01

- (iv) is fitted with a way of preventing loss of air from the air brake supply, if the device uses air from the brake system and fails in a way allowing air to escape; and
- (v) is held in the applied position by direct mechanical action without the intervention of an electric, hydraulic or pneumatic device;

and

(b) be built so the adjustable parts of the vehicle remain connected if the securing device fails.

281. Relation between axles in axle group for heavy vehicles

The axles in an axle group, except a twinsteer axle group, fitted to a heavy vehicle must relate to each other through a load-sharing suspension system.

Division 8 — Lights and reflectors

Subdivision 1 — General requirements for lights and vehicles not required to have lights or reflectors

282. Certain requirements apply only at night

The requirements of this Division for a light, except a brake or direction indicator light, to be visible over a stated distance apply only at night.

283. Prevention of glare

A light, except a high-beam headlight, fitted to a motor vehicle, trailer or any vehicle in a combination must be built and adjusted to provide the necessary amount of light, without dazzling the driver of another vehicle approaching, or being approached by, the vehicle.

As at 24 Oct 2016 Version 00-j0-01 page 175

Extract from www.slp.wa.gov.au, see that website for further information

Part 10 Standards and requirements for motor vehicles, trailers and

combinations

Division 8

Lights and reflectors

r. 284

284. Pairs of lights

- (1) If lights are required under this Part to be fitted to a vehicle in pairs
 - (a) a light must be fitted on each side of the longitudinal axis of the vehicle; and
 - (b) the centre of each light in a pair must be the same distance from the longitudinal axis of the vehicle; and
 - (c) the centre of each light in a pair must be at the same height above ground level; and
 - (d) each light in a pair must project approximately the same amount of light of the same colour.
- (2) Subregulation (1) applies to a motor cycle with an attached sidecar as if the sidecar were not attached.

285. Certain vehicles not required to have lights or reflectors

This Division does not apply to a vehicle —

- (a) built before 1931 that is used only in the daytime; or
- (b) built before 1946 that is used mainly for exhibition purposes.

Subdivision 2 — Headlights

286. Motor vehicle headlights to be fitted

- (1) A motor vehicle must be fitted with
 - (a) one low-beam headlight if it is a moped, motor cycle or motor tricycle with one front wheel; or
 - (b) a pair of low-beam headlights if it has 4 or more wheels or is a motor tricycle, except a moped, with 2 front wheels.
- (2) If a motor vehicle built after 1934 can travel at over 60 km/h
 - (a) each low-beam headlight mentioned in subregulation (1) must be able to work in the high-beam position; or

page 176 Version 00-j0-01 As at 24 Oct 2016

- (b) the vehicle must be fitted with
 - (i) one headlight that can work in the high-beam position if the vehicle is required to have one low-beam headlight; or
 - (ii) a pair of headlights that can work in the high-beam position.
- (3) A motor cycle may be equipped with a headlight modulation system that
 - (a) varies the brightness of its high-beam headlight or low-beam headlight, but not both, at a rate of at least 200 and at most 280 flashes a minute; and
 - (b) is designed to operate only in the daytime.
- (4) Additional headlights may be fitted to a motor cycle or motor tricycle, or a motor vehicle with 4 or more wheels that was built before 1970.
- (5) Additional pairs of headlights may be fitted to a motor vehicle with 4 or more wheels that was built after 1969.

287. Motor vehicle headlights — how fitted

- (1) The centres of low-beam headlights fitted as a pair on a motor vehicle with 4 or more wheels must be at least 600 mm apart.
- (2) Subregulation (1) does not apply to a motor vehicle built before 1970 if the centres of its low-beam headlights
 - (a) were under 600 mm apart when the vehicle was built; and
 - (b) are not nearer than they were when the vehicle was built.
- (3) Each low-beam headlight of a pair on a motor tricycle (except a moped) with 2 front wheels must not be over 400 mm from the nearer side of the vehicle.
- (4) The centre of a low-beam headlight fitted to a motor vehicle built after June 1953 must be —

As at 24 Oct 2016 Version 00-j0-01 page 177

Part 10 Standards and requirements for motor vehicles, trailers and

combinations

Division 8 Lights and reflectors

r. 288

- (a) at least 500 mm above ground level; and
- (b) not over 1.4 m above ground level.

288. Motor vehicle single headlights — how fitted

- (1) A motor cycle or motor tricycle with a single headlight fitted must have the light fitted in the centre.
- (2) Subregulation (1) applies to a motor cycle with an attached sidecar as if the sidecar were not attached.

289. Motor vehicle additional headlights — how fitted

If 2 or more additional headlights are fitted to a motor vehicle with 4 or more wheels, the additional headlights must as far as possible be fitted in pairs.

290. Performance of headlights

- (1) When on, a headlight or additional headlight fitted to a vehicle must
 - (a) show only white light; and
 - (b) project its main beam of light ahead of the vehicle.
- (2) Headlights must be fitted to a vehicle so their light does not reflect off the vehicle into the driver's eyes.

291. Effective range of headlights

- (1) This regulation applies to a headlight that is on at night.
- (2) A low-beam headlight must illuminate the road ahead of the vehicle for at least 25 m.
- (3) A high-beam headlight must illuminate the road ahead of the vehicle for at least 50 m.
- (4) However, a low-beam headlight fitted to a motor vehicle built before 1931, or a moped, need only illuminate the road ahead of the vehicle for 12 m.

page 178 Version 00-j0-01 As at 24 Oct 2016

Part 10

292. Changing headlights from high-beam to low-beam position for motor vehicles

- (1) A motor vehicle built after 1934 that can travel at over 60 km/h must be fitted with
 - (a) a dipping device enabling the driver in the normal driving position
 - (i) to change the headlights from the high-beam position to the low-beam position; or
 - (ii) simultaneously to switch off a high-beam headlight and switch on a low-beam headlight;

and

- (b) for a vehicle built after June 1953 a device to indicate to the driver that the headlights are in the high-beam position.
- (2) A headlight fitted to a motor vehicle not fitted with a dipping device mentioned in subregulation (1)(a) must operate in the low-beam position.
- (3) When a headlight fitted to a motor vehicle is switched to the low-beam position, any other headlight on the vehicle must operate only in the low-beam position or be off.

Subdivision 3 — Parking lights

293. Motor vehicle parking lights

- (1) A motor vehicle built after June 1953 must be fitted with
 - (a) a pair of parking lights if it is a motor tricycle with 2 front wheels (except a moped) or a motor vehicle with 4 or more wheels; or
 - (b) at least one parking light if it is a motor cycle with an attached sidecar, or a motor tricycle with one front wheel, (except a moped).
- (2) A pair of parking lights fitted to a motor vehicle with 4 or more wheels must be fitted with the centre of each light —

As at 24 Oct 2016 Version 00-j0-01 page 179

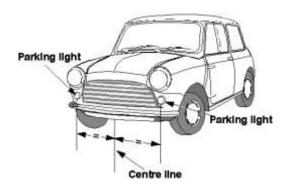
Part 10 Standards and requirements for motor vehicles, trailers and

combinations

Division 8 Lights and reflectors

r. 293

- (a) at least 600 mm from the centre of the other light; and
- (b) not over 510 mm from the nearer side of the vehicle.
- (3) However, a pair of parking lights fitted to a motor vehicle under 1 300 mm wide may be fitted with the centre of each light not under 400 mm from the centre of the other light.
- (4) A parking light fitted to a motor tricycle with 2 front wheels must not be over 400 mm from the nearer side of the vehicle.
- (5) A parking light fitted to a motor cycle with a sidecar must be fitted not over 150 mm from the side of the sidecar furthest from the motor cycle.



Location of parking lights on a vehicle

- (6) When on, a parking light required by this regulation must
 - (a) show a white or yellow light visible 200 m from the front of the vehicle; and
 - (b) not use over 7 W power.
- (7) A parking light fitted to a motor vehicle built after 1969 must be wired so the parking light is on when a headlight on the vehicle is on.
- (8) A parking light fitted to a sidecar attached to a motor cycle must be wired to operate when a headlight, tail light or parking light on the motor cycle is on.

page 180 Version 00-j0-01 As at 24 Oct 2016

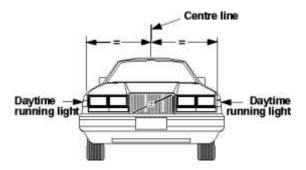
r. 294

(9) For subregulation (3), the width of a vehicle is measured disregarding any anti-skid device mounted on wheels, central tyre inflation systems, lights, mirrors, reflectors, signalling devices and tyre pressure gauges.

Subdivision 4 — Daytime running lights

294. Daytime running lights for certain vehicles

- (1) A pair of daytime running lights may be fitted to a motor vehicle.
- (2) A pair of daytime running lights fitted to a vehicle with 4 or more wheels must be fitted with the centre of each light
 - (a) at least 600 mm from the centre of the other light; and
 - (b) not over 510 mm from the nearer side of the vehicle.
- (3) However, a pair of daytime running lights fitted to a motor vehicle under 1 300 mm wide may be fitted with the centre of each light not under 400 mm from the centre of the other light.



Location of daytime running lights on a vehicle

- (4) When on, a daytime running light required by this regulation must
 - (a) show a white or yellow light visible from the front of the vehicle; and
 - (b) not use over 25 W power.

As at 24 Oct 2016 Version 00-j0-01 page 181

Extract from www.slp.wa.gov.au, see that website for further information

Part 10 Standards and requirements for motor vehicles, trailers and

combinations

Division 8 Lights and reflectors

r. 295

(5) Daytime running lights required by this regulation must be wired so they are off when a headlight, except a headlight being used as a flashing signal, is on.

(6) For subregulation (3), the width of a vehicle is measured disregarding any anti-skid device mounted on wheels, central tyre inflation systems, lights, mirrors, reflectors, signalling devices and tyre pressure gauges.

Subdivision 5 — Tail lights

295. Tail lights for various vehicles

- (1) A motor vehicle, trailer or any vehicle in a combination must have at least one tail light fitted on or towards the rear of the vehicle.
- (2) A motor tricycle with 2 rear wheels, or a motor vehicle with 4 or more wheels, built after 1959 must have at least one tail light fitted on or towards each side of the rear of the vehicle.
- (3) A trailer built after June 1973 must have at least one tail light fitted on or towards each side of the rear of the vehicle.
- (4) The centre of a tail light mentioned in subregulation (1), (2) or (3) must not be over
 - (a) 1.5 m above ground level; or
 - (b) if it is not practicable to fit the light lower 2.1 m above ground level.
- (5) A motor vehicle, trailer or any vehicle in a combination may have one or more additional tail lights at any height above ground level.

296. Pattern of fitting tail lights to certain vehicles

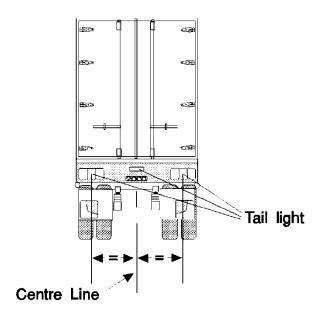
(1) If only one tail light is fitted to a motor vehicle, trailer or any vehicle in a combination, it must be fitted in the centre or to the right of the centre of the vehicle's rear.

page 182 Version 00-j0-01 As at 24 Oct 2016

Division 8 Lights and reflectors

r. 297

- (2) Subregulation (1) applies to a motor cycle with an attached sidecar as if the sidecar were not attached.
- (3) If 2 or more tail lights are fitted to a motor vehicle, trailer or any vehicle in a combination, at least 2 tail lights must be fitted as a pair.



Location of tail lights on a vehicle

(4) Tail lights fitted in accordance with this Subdivision may also serve as rear clearance lights if they are fitted to a vehicle in accordance with regulation 302(3).

297. Performance of tail lights of various vehicles

- When on, a tail light of a motor vehicle, trailer or any vehicle in (1) a combination must
 - show a red light visible 200 m from the rear of the (a) vehicle; and
 - not use over 7 W power. (b)

As at 24 Oct 2016 page 183 Version 00-j0-01

Part 10 Standards and requirements for motor vehicles, trailers and

combinations

Division 8 Lights and reflectors

r. 298

(2) A tail light fitted to a street rod vehicle may incorporate a blue lens not over 20 mm in diameter.

298. Motor vehicle tail light wiring

A tail light of a motor vehicle must be wired to come on, and stay on, when a parking light or headlight fitted to the vehicle is on, unless an external switch is fitted to operate the tail light.

Subdivision 6 — Number plate lights

299. Number plate lights for certain vehicles

- (1) At least one number plate light must be fitted to the rear of a motor vehicle, trailer or any vehicle in a combination.
- (2) When on, the number plate light or lights required by this regulation must illuminate a number plate on the rear of the vehicle with white light, so the characters on the number plate can be read at night 20 m from the rear of the vehicle.
- (3) A number plate light required by this regulation
 - (a) may be combined with another light; and
 - (b) must not project white light to the rear of the vehicle except by reflection; and
 - (c) must not obscure the characters on the number plate; and
 - (d) must be wired to come on, and stay on, when a parking light, headlight or tail light fitted to the vehicle is on.

Subdivision 7 — Clearance lights

300. Front clearance lights for various vehicles

- (1) Front clearance lights may be fitted only to a motor vehicle, trailer or a vehicle in a combination that is at least 1.8 m wide.
- (2) A pair of front clearance lights must be fitted to a motor vehicle that is at least 2.2 m wide or is a prime mover.

page 184 Version 00-j0-01 As at 24 Oct 2016

- (3) The centre of a front clearance light required or permitted by this regulation must be
 - (a) not over 400 mm from the nearer side of the vehicle; and
 - (b) if the vehicle was built after June 1953
 - (i) at least 750 mm higher than the centre of any low-beam headlight fitted to the vehicle; or
 - (ii) not lower than the top of the windscreen.
- (4) However, a front clearance light required or permitted by this regulation may be mounted on an external rear vision mirror or a mirror support if, when the mirror is correctly adjusted, no part of the lens of the clearance light is visible to a person in the normal driving position.
- (5) When on, a front clearance light required or permitted by this regulation must
 - (a) show a yellow or white light visible 200 m from the front of the vehicle; and
 - (b) not use over 7 W power.

301. External cabin lights

- (1) A motor vehicle fitted with front clearance lights may also have additional forward-facing lights on or above the roof of its cabin.
- (2) The additional forward-facing lights permitted by this regulation must be spaced evenly between the front clearance lights, with their centres at least 120 mm apart.
- (3) When on, an additional forward-facing light permitted by this regulation must
 - (a) show a yellow or white light; and
 - (b) not use over 7 W power.

As at 24 Oct 2016 Version 00-j0-01 page 185

Part 10 Standards and requirements for motor vehicles, trailers and

combinations

Division 8 Lights and reflectors

r. 302

302. Rear clearance lights for certain vehicles at least 1.8 m wide

- Rear clearance lights may be fitted only to a motor vehicle, (1) trailer or any vehicle in a combination that is at least 1.8 m wide.
- (2) A pair of rear clearance lights permitted by this regulation must be fitted to the rear of a vehicle that is at least 2.2 m wide.
- The centre of a rear clearance light permitted by this regulation (3) must be —
 - (a) not over 400 mm from the nearer side of the vehicle; and
 - if practicable, at least 600 mm above ground level. (b)
- (4) When on, a rear clearance light permitted by this regulation must
 - show a red light visible 200 m from the rear of the (a) vehicle; and
 - (b) not use over 7 W power.

Subdivision 8 — Side marker lights

303. Side marker lights for various vehicles

- (1) A pair of side marker lights must be fitted towards the rear of the sides of a motor vehicle that is over 7.5 m long and at least 2.2 m wide.
- (2) A pole-type trailer, and a motor vehicle built to tow a pole-type trailer, with at least one cross-bar or bolster must have a side marker light fitted to each side of the back or only cross-bar or bolster.
- A pole-type trailer with 2 or more cross-bars or bolsters may (3) also have a side marker light fitted to each side of the front cross-bar or bolster.
- (4) At least 2 side marker lights must be fitted to each side of —

Version 00-j0-01 As at 24 Oct 2016 page 186

- a trailer, except a pole-type trailer, that is at least 2.2 m (a) wide and not over 7.5 m long; and
- (b) a semi-trailer that is not over 7.5 m long.
- (5) At least 3 side marker lights must be fitted to each side of
 - a trailer, except a pole-type trailer, that is at least 2.2 m wide and over 7.5 m long; and
 - (b) a semi-trailer that is over 7.5 m long.
- For subregulations (1), (4) and (5), the width of a vehicle is (6) measured disregarding any anti-skid device mounted on wheels, central tyre inflation systems, lights, mirrors, reflectors, signalling devices and tyre pressure gauges.

304. Location of side marker lights for various vehicles

- (1) The centre of a side marker light must not be over 150 mm from the nearer side of a vehicle required or permitted under regulation 303 to have a side marker light.
- A front side marker light required under regulation 303 to be (2) fitted to a motor vehicle must be towards the front of the side of the vehicle with no part of the lens visible to the driver.
- The centre of a front side marker light required under (3) regulation 303 to be fitted to a trailer must be
 - within 300 mm of the front of the side of the trailer; or
 - if the construction of the trailer makes it impracticable to (b) comply with paragraph (a) — as near as practicable to the front of the trailer.
- (4) The centre of a rear side marker light fitted to a vehicle required under regulation 303 to have a side marker light must be
 - within 300 mm of the rear of the side of the vehicle; or (a)
 - if the construction of the vehicle makes it impracticable to comply with paragraph (a) — as near as practicable to the rear of the vehicle.

page 187 As at 24 Oct 2016 Version 00-j0-01

Part 10 Standards and requirements for motor vehicles, trailers and

combinations

Division 8 Lights and reflectors

r. 305

- (5) Side marker lights fitted to a vehicle required under regulation 303 to have a side marker light must, as far as practicable, be evenly spaced along the side of the vehicle.
- (6) Subregulations (2) to (5) do not apply to side marker lights fitted to a cross-bar or bolster of a pole-type trailer.
- (7) Only the side marker lights nearest to the rear need be fitted if complying with subregulations (3) and (4) would result in the front and rear side marker lights being under 2.5 m apart.
- (8) A side marker light fitted to a vehicle required under regulation 303 to have a side marker light must be fitted so
 - (a) its centre is not over
 - (i) 1.5 m above ground level; or
 - (ii) if it is not practicable to fit it lower 2.1 m above ground level;

and

- (b) its centre is at least 600 mm above ground level; and
- (c) it is, as far as practicable, in a row of side marker lights along the side of the vehicle.
- (9) Subregulation (8)(a) does not apply to a side marker light that is not required to be fitted to the vehicle by regulation 303.

305. Performance of side marker lights for various vehicles

- (1) When on, a side marker light fitted to a vehicle required under regulation 303 to have a side marker light must
 - (a) show a light visible 200 m from the vehicle; and
 - (b) not use over 7 W power.
- (2) When on, a side marker light fitted to a vehicle required under regulation 303 to have a side marker light must show
 - (a) to the front of the vehicle a yellow light; and
 - (b) to the rear of the vehicle —

page 188 Version 00-j0-01 As at 24 Oct 2016

Part 10

- if the light also operates as a rear light or reflector — a red light; and
- (ii) in any other case — a red or yellow light.
- If a pole-type trailer with 2 or more cross-bars or bolsters has the side marker lights permitted by regulation 303(3)
 - the side marker lights fitted to the front cross-bar must (a) show to the front of the vehicle a yellow light; and
 - (b) the side marker lights fitted to the back cross-bar must show to the rear of the vehicle a light in accordance with subregulation (2)(b)(i) or (ii).

306. Side marker lights may be rear clearance light in certain cases

The side marker light required or permitted by regulation 303 that is nearest to the rear of a vehicle may also be a rear clearance light for regulation 302.

Subdivision 9 — Brake lights

307. Brake lights for various vehicles

- (1) A brake light must be fitted to the rear of a motor vehicle, trailer or any vehicle in a combination built after 1934.
- A pair of brake lights must be fitted to the rear of (2)
 - a motor vehicle built after 1959 that has 4 or more wheels; and
 - a motor tricycle built after 1959 that has 2 rear wheels; (b) and
 - a trailer built after June 1973. (c)
- The centre of a brake light required by this regulation must (3) be
 - at least 350 mm above ground level; and (a)
 - (b) not over —

page 189 As at 24 Oct 2016 Version 00-j0-01

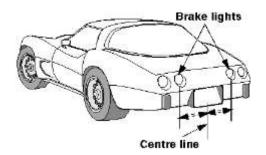
Part 10 Standards and requirements for motor vehicles, trailers and

combinations

Division 8 Lights and reflectors

r. 308

- 1.5 m above ground level; or (i)
- if it is not practicable to fit the light lower (ii) 2.1 m above ground level.
- (4) A motor vehicle, trailer or any vehicle in a combination may be fitted with one or more additional brake lights.
- (5) The centre of an additional brake light must be at least 350 mm above ground level.
- If only one brake light is fitted to a motor vehicle, trailer or any (6) vehicle in a combination, it must be fitted in the centre or to the right of the centre of the vehicle's rear.
- Subregulation (6) applies to a motor cycle with an attached (7) sidecar as if the sidecar were not attached.



Location of brake lights on a vehicle

308. Performance and operation of brake lights of various vehicles

- (1) In this regulation
 - brake light means a brake light required or permitted by regulation 307.
- (2) When on, a brake light must show a red light visible 30 m from the rear of the vehicle.
- (3) A brake light fitted to a street rod vehicle may incorporate a blue lens not over 20 mm in diameter.

page 190 Version 00-j0-01 As at 24 Oct 2016

r. 309

- (4) A brake light fitted to a motor vehicle must come on, if it is not already on, when
 - for a vehicle with 4 or more wheels or built after 1974 — a service brake is applied; or
 - for another vehicle the rear wheel brake is applied. (b)
- Subregulation (4) does not apply if the controls in the vehicle (5) that start the engine are in a position that makes it impossible for the engine to operate.
- A brake light on a trailer must come on when (6)
 - the brake light of the towing vehicle comes on; or
 - a brake control on the towing vehicle, which (b) independently activates the service brake on the trailer, is operated.
- (7)A brake light may be operated by an engine brake, retarder or similar device if the device does not interfere with the proper operation of the brake light.

Subdivision 10 — Reversing lights

309. **Reversing lights**

- One or more reversing lights may be fitted to the rear of a motor (1) vehicle, trailer or any vehicle in a combination and on each side towards the rear of the vehicle.
- (2) A reversing light must have its centre not over 1.2 m above ground level.
- When on, a reversing light must show a white or yellow light to (3) the rear or to the side and rear of the vehicle.
- (4) A reversing light fitted to a motor vehicle must be wired so it operates only when the vehicle is reversing or in reverse gear.
- A reversing light fitted to a trailer must be wired so it operates (5) only when a motor vehicle towing the trailer is reversing or in reverse gear.

As at 24 Oct 2016 Version 00-j0-01 page 191

Part 10 Standards and requirements for motor vehicles, trailers and

combinations

Division 8 Lights and reflectors

r. 310

(6) A yellow reversing light may also operate as a direction indicator light.

Subdivision 11 — Direction indicator lights

310. Motor vehicle direction indicator lights

- (1) A motor vehicle with 4 or more wheels that was built after August 1966 must have
 - (a) a pair of direction indicator lights fitted on or towards its front that face forwards; and
 - (b) a pair of direction indicator lights fitted on or towards its rear that face backwards.
- (2) A motor vehicle with 3 wheels or fewer that was built after June 1975 must have
 - (a) a pair of direction indicator lights fitted on or towards its front that face forwards; and
 - (b) a pair of direction indicator lights fitted on or towards its rear that face backwards.
- (3) A motor vehicle that is not required to have direction indicator lights may have
 - (a) one or more pairs of direction indicator lights that are visible from both the front and rear of the vehicle; or
 - (b) both
 - (i) a pair of direction indicator lights fitted on or towards its front that face forwards; and
 - (ii) a pair of direction indicator lights fitted on or towards its rear that face backwards.

311. Trailer direction indicator lights

(1) A trailer built after June 1973 must have a pair of direction indicator lights fitted on or towards its rear that face backwards.

page 192 Version 00-j0-01 As at 24 Oct 2016

Division 8

r. 312

(2) A trailer that is not required to have direction indicator lights may have one or more pairs of direction indicator lights fitted on or towards its rear that face backwards.

312. Location of direction indicator lights for various vehicles

- In this regulation (1)
 - direction indicator light means a direction indicator light required or permitted by this Subdivision.
- A pair of direction indicator lights fitted to a vehicle must have (2) the centre of each light at least
 - for a motor cycle or the single wheel end of a motor tricycle — 300 mm from the centre of the other light; and
 - for lights fitted at the 2 wheel end of a motor tricycle (b) 600 mm from the centre of the other light, unless the centre of each direction indicator light is not over 400 mm from the nearer side of the vehicle; and
 - for another motor vehicle or a trailer or vehicle in a combination with a width of not over 1 300 mm -400 mm from the centre of the other light; and
 - (d) for another motor vehicle or a trailer or vehicle in a combination with a width of over 1 300 mm — 600 mm from the centre of the other light.
- The centre of each direction indicator light must be at least (3) 350 mm above ground level.
- (4) The centre of each light in a pair of direction indicator lights to be fitted to a vehicle must not be over —
 - 1.5 m above ground level; or (a)
 - if it is not practicable for the light to be fitted lower (b) 2.1 m above ground level.
- (5) For subregulation (2), the width of a vehicle is measured disregarding any anti-skid device mounted on wheels, central

Part 10 Standards and requirements for motor vehicles, trailers and

combinations

Division 8 Lights and reflectors

r. 313

tyre inflation systems, lights, mirrors, reflectors, signalling devices and tyre pressure gauges.

313. Operation and visibility of direction indicator lights for various vehicles

In this regulation — (1)

> direction indicator light means a direction indicator light required or permitted by this Subdivision.

- A direction indicator light fitted to a motor vehicle must (2)
 - when operating, display regular flashes of light at a rate of not over 120 flashes a minute and
 - for a motor vehicle with 4 or more wheels at least 60 flashes a minute; and
 - (ii) for another motor vehicle — at least 45 flashes a minute;

and

- be able to be operated by a person in the normal driving (b) position; and
- be wired to an audible or visible device in the vehicle (c) that tells the driver that the direction indicator light is operating; and
- (d) flash at the same time and rate as any other direction indicator lights fitted on the same side of the vehicle.
- A direction indicator light fitted to a side of a trailer must, when (3) operating, flash at the same time and rate as the direction indicator light or lights fitted to the same side of the motor vehicle towing the trailer.
- The flashes of light displayed by a direction indicator light must (4) be
 - if the light faces forwards white or yellow; and (a)
 - if the light faces backwards (b)
 - yellow; or (i)

Version 00-j0-01 As at 24 Oct 2016 page 194

Division 8

Lights and reflectors

for a vehicle built before July 1973 — yellow or red:

and

- if the light faces out from the side of the vehicle (c)
 - white or yellow towards the front and side; and
 - (ii) for a vehicle built before July 1973 — yellow or red towards the rear and side; and
 - (iii) for a vehicle built after June 1973 — yellow towards the rear and side.
- (5) If a motor vehicle's direction indicator lights display only yellow light, the vehicle may be equipped to allow the lights to operate simultaneously on both sides of the vehicle but only if a visible or audible signal tells the driver when the lights are operating simultaneously.
- When on, a direction indicator light must be visible 30 m (6) from
 - if the light faces forwards the front of the vehicle; or (a)
 - if the light faces backwards the rear of the vehicle; or (b)
 - if the light faces out from the side of the vehicle that (c) side of the vehicle.
- When on, each direction indicator light in at least one pair of (7) lights fitted on or towards the front of a prime mover, or a motor vehicle over 7.5 m long, must be visible at a point —
 - 1.5 m at right angles from the side of the vehicle where (a) the light is fitted; and
 - in line with the rear of the vehicle. (b)

Subdivision 12 — Fog lights

314. Front fog lights for certain motor vehicles

(1) A pair of front fog lights may be fitted to a motor vehicle with 4 or more wheels.

Part 10 Standards and requirements for motor vehicles, trailers and

combinations

Division 8 Lights and reflectors

r. 315

- A pair of front fog lights or a single front fog light may be fitted (2) to a motor cycle or motor tricycle.
- (3) A pair of front fog lights fitted to a motor vehicle with 4 or more wheels must have the centre of each light not over 400 mm from the nearer side of the vehicle unless the centres of the lights are at least 600 mm apart.
- (4) If the top of a front fog light is higher than the top of any low-beam headlight on the vehicle, the centre of the fog light must not be higher than the centre of the low-beam headlight.
- (5) A front fog light must —
 - (a) when on
 - project white or yellow light in front of the (i) vehicle; and
 - (ii) be a low-beam light;

and

- be able to be operated independently of any headlight; (b)
- (c) be fitted so the light from it does not reflect off the vehicle into the driver's eyes.

315. Rear fog lights for certain vehicles

- A motor vehicle, trailer or any vehicle in a combination may (1) have fitted to its rear
 - a pair of rear fog lights; or (a)
 - one rear fog light fitted on or to the right of the centre of (b) the vehicle.
- (2) Subregulation (1)(b) applies to a motor cycle with an attached sidecar as if the sidecar were not attached.
- A rear fog light must (3)
 - have its centre
 - not over 1.5 m above ground level; and

As at 24 Oct 2016 page 196 Version 00-j0-01 Extract from www.slp.wa.gov.au, see that website for further information

- at least 100 mm from the centre of a brake light; and
- (b) when on, project red light behind the vehicle; and
- not use over 27 W power; and (c)
- be wired to a visible device in the vehicle that tells the (d) driver that the rear fog light is operating.

Subdivision 13 — Interior lights

316. Interior lights for certain vehicles

A motor vehicle, trailer or any vehicle in a combination may be fitted with interior lights that illuminate any interior part of the vehicle.

Subdivision 14 — Reflectors generally

317. General requirements for reflectors for certain vehicles

- A reflector fitted to a motor vehicle, trailer or any vehicle in a (1) combination must show a red, yellow or white reflection of light when light is projected directly onto the reflector at night by a low-beam headlight that
 - is 45 m from the reflector; and
 - (b) complies with each regulation in this Part that applies to the vehicle.
- (2) The reflection must be clearly visible from the position of the headlight.

Subdivision 15 — Rear reflectors

318. Rear reflectors for certain vehicles

- A motor vehicle with 4 or more wheels and a trailer must have a (1) rear-facing red reflector towards each side of its rear.
- A motor cycle, a sidecar attached to a motor cycle, and a motor (2) tricycle, must have a rear-facing red reflector.

page 197 As at 24 Oct 2016 Version 00-j0-01

Part 10 Standards and requirements for motor vehicles, trailers and

combinations

Division 8 Lights and reflectors

r. 319

- (3)The centre of each reflector required by this regulation, except a reflector fitted to a sidecar attached to a motor cycle, must be —
 - (a) at the same height above ground level; and
 - (b) not over 1.5 m above ground level.
- (4) A reflector fitted to a motor vehicle with 4 or more wheels or to a trailer must not be over 400 mm from the nearer side of the vehicle.
- (5) A vehicle fitted with rear-facing red reflectors in accordance with subregulation (1) or (2) may be fitted with additional red reflectors at any height above ground level or at any distance from the side of the vehicle.

Subdivision 16 — Side reflectors

319. Compulsory and optional side reflectors on pole-type trailers

- Yellow or red side-facing reflectors must be fitted to the pole of (1) a pole-type trailer so
 - one reflector is fitted to the middle third of the left and (a) right faces of the pole; and
 - the front reflector is not over 3 m from the front of the (b) trailer: and
 - (c) the other reflectors are not over 3 m apart.
- Additional side-facing reflectors may be fitted to a pole-type (2) trailer in accordance with regulation 320.

320. Optional side reflectors

- A motor vehicle, trailer or any vehicle in a combination may be (1) fitted with side-facing reflectors.
- A side-facing reflector (2)
 - towards the front of the vehicle must be yellow or white; and

Version 00-j0-01 As at 24 Oct 2016 page 198

r. 321

- (b) towards the rear of the vehicle must be yellow or red; and
- (c) on the central part of the vehicle must be yellow.

Subdivision 17 — Front reflectors

321. Compulsory and optional front reflectors on trailers

- (1) A front-facing white or yellow reflector must be fitted towards each side of the front of
 - (a) a semi-trailer, except a pole-type trailer; and
 - (b) the front cross-bar or bolster of a pole-type trailer; and
 - (c) a trailer that is at least 2.2 m wide.
- (2) Each reflector required by subregulation (1) must have its centre
 - (a) at the same height above ground level; and
 - (b) not over 1.5 m above ground level; and
 - (c) not over 400 mm from the nearer side of the vehicle.
- (3) Additional front-facing reflectors may be fitted to a trailer mentioned in subregulation (1) in accordance with regulation 322.

322. Optional front reflectors for various vehicles

- (1) A motor vehicle with 4 or more wheels or a trailer may have one or more front-facing white or yellow reflectors fitted towards each side of its front.
- (2) A motor vehicle with 3 wheels or fewer may have one or more front-facing white or yellow reflectors.
- (3) The centre of at least one reflector permitted by this regulation on each side of the front of the vehicle must be
 - (a) at the same height above ground level as the centre of the other reflector; and

Part 10 Standards and requirements for motor vehicles, trailers and

combinations

Division 8 Lights and reflectors

r. 323

- (b) the same distance from the longitudinal axis of the vehicle as the centre of the other reflector; and
- (c) at least
 - (i) for a vehicle with a width under 1 300 mm 400 mm from the centre of the other reflector; and
 - (ii) for another vehicle 600 mm from the centre of the other reflector.
- (4) For subregulation (3)(c), the width of a vehicle is measured disregarding any anti-skid device mounted on wheels, central tyre inflation systems, lights, mirrors, reflectors, signalling devices and tyre pressure gauges.

Subdivision 18 — Warning lights and signs on buses carrying children

323. Term used: bus

In this Subdivision —

bus means a bus that —

- (a) is used mainly for carrying children; and
- (b) was fitted with warning lights after June 1999.

324. Fitting of warning lights and signs

- (1) Two warning lights and a warning sign must be fitted to the front and rear of a bus.
- (2) The warning lights must be fitted
 - (a) on each side of, and the same distance from, the centre of the warning sign; and
 - (b) with the edge of the warning sign not over 100 mm from the nearest point on the lens of the warning lights; and
 - (c) with the distance between the warning lights at least 300 mm at the nearest point; and
 - (d) so no part of the bus obstructs the light displayed —

page 200 Version 00-j0-01 As at 24 Oct 2016

Lights and reflectors

Part 10

- 30° to the left and right of the centre of each light; and
- (ii) 10° above and below the centre of each light.
- (3) The warning lights may be on the warning sign if the words or image on the sign are not obscured.
- (4) The warning lights at the same end of the bus must be fitted —
 - (a) at the same height; and
 - (b) as high as practicable; and
 - (c) with the lowest point on the lens of each light not lower than midway between the highest and lowest points on the bus body.
- If the centres of the warning lights are under 1.8 m above (5) ground level, no part of the warning lights or warning sign may be on the left of the bus.
- This regulation applies to a bus despite any requirement of a (6) third edition ADR.

325. Operation and performance of warning lights

- (1) When operating, a bus's warning light must display regular flashes of yellow light at a rate of at least 90, and not over 180, flashes a minute.
- (2) The warning lights at the same end of a bus must flash alternately.
- A bus's warning lights must operate automatically when a door (3) on the bus opens and for at least 10, and not over 20, seconds after all the doors on the bus have closed, unless the driver has turned the warning lights off.
- A bus must have a visible or audible signal that tells the driver (4) when the warning lights are operating.
- (5) A bus must be fitted with a switch that allows the driver to turn the warning lights off.

Part 10 Standards and requirements for motor vehicles, trailers and

combinations

Division 8 Lights and reflectors

r. 325

- A warning light must have (6)
 - an effective lit lens area of at least 60 cm²; and
 - a luminous intensity (in candela) of at least the values (b) mentioned in the Table when measured at the angles mentioned in the Table.

Table

Vertical angle from centre of light		Hor	Horizontal angle from centre of light						
	-30°	-20°	-10°	-5°	0°	5°	10°	20°	30°
10°				50	80	50			
5°		180	320	350	450	350	320	180	
0°	75	450	1000	1250	1500	1250	1000	450	75
-5°	40	270	450	570	600	570	450	270	40
-10°				75	75	75			

For subregulation (6)(b), the luminous intensity of a light must be measured in accordance with the test method mentioned in the third edition ADR 6.

As at 24 Oct 2016 page 202 Version 00-j0-01

326. **Specifications for warning signs**

- (1) A warning sign at the front of a bus must
 - display the words 'school bus' in capital letters at least 100 mm high; or
 - (b) display an image of 2 children in the same proportions as the children in AS 1743-2001 Road Signs — Specifications (Image W6-3), with the image of the taller child at least 230 mm high.
- (2) A warning sign at the rear of a bus must display an image of 2 children in the same proportions as the children in AS 1743-2001 Road Signs — Specifications (Image W6-3), with the image of the taller child at least 230 mm high.
- (3) The warning sign mentioned in subregulations (1)(b) and (2) must
 - be a rectangular shape at least (a)
 - if warning lights are on the warning sign 550 mm wide and 400 mm high; and
 - in any other case 400 mm wide and 250 mm (ii) high;

and

- have a black border; and (b)
- have black graphics and be coated with yellow (c) retro-reflective material of class 1 or 2 that meets AS 1906-1990 Retro-reflective Materials and Devices for Road Traffic Control Purposes.

Subdivision 19 — Other lights, reflectors, rear marking plates or signals

327. Other lights and reflectors

A vehicle may be fitted with any light or reflector not (1) mentioned in this Part.

Part 10 Standards and requirements for motor vehicles, trailers and

combinations

Division 8 Lights and reflectors

r. 327

- (2) However, unless subregulation (3) applies, a vehicle must not display
 - (a) a light that flashes; or
 - (b) a light or reflector that
 - (i) shows a red light to the front; or
 - (ii) shows a white light to the rear; or
 - (iii) is shaped or located in a way that reduces the effectiveness of a light or reflector that is required to be fitted to the vehicle under this Part.
- (3) Despite any requirement of a third edition ADR
 - (a) an exempt vehicle may be fitted with any light or reflector approved by the CEO; and
 - (b) a special use vehicle may be fitted with one or more flashing yellow lights (or flashing lights of another colour or colours approved by the CEO).
- (4) In subregulation (3) —

exempt vehicle means any of these —

- (a) an emergency vehicle;
- (b) an Australian Protective Service vehicle;
- (c) an Australian Customs and Border Protection Service vehicle;
- (d) an Airservices Australia vehicle;
- (e) any other type of vehicle approved by the CEO and used in conformity with any conditions that may be imposed by the CEO;

special use vehicle means any of these —

(a) a vehicle built or fitted for use in hazardous situations on a road;

page 204 Version 00-j0-01 As at 24 Oct 2016

Division 8

Lights and reflectors

- (b) a vehicle that because of its dimensions is permitted to be driven only in accordance with
 - (i) an order or permit as defined in section 32 or 38; or
 - (ii) a permit issued under regulation 453 or 454;
- (c) a vehicle built or fitted to accompany a vehicle mentioned in paragraph (b);
- (d) a bus fitted, before July 1999, with a sign telling road users that the bus carries children;
- (e) a transport enforcement vehicle;
- (f) any other type of vehicle approved by the CEO and used in conformity with any conditions that may be imposed by the CEO.

328. Rear marking plates for certain vehicles

(1) In this regulation —

rear marking plate means a rear marking plate complying with rule 13.6.101 of third edition ADR 13/00 as published in the *Periodic Gazette* issue of the *Commonwealth of Australia Gazette* No. GN 48 of 13 December 1989.

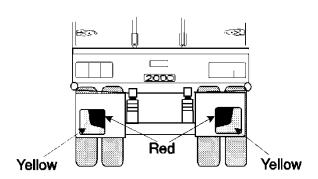
- (2) Rear marking plates must be fitted to
 - (a) a motor vehicle with a GVM of more than 12 t, except a bus fitted with hand grips or similar equipment for standing passengers to hold; and
 - (b) a trailer with a GTM of more than 10 t.
- (3) Subregulation (2) applies to a vehicle even if it was built before the date stated in the ADR.
- (4) Rear marking plates may be fitted to a motor vehicle with a GVM of 12 t or less or a trailer with a GTM of 10 t or less.

Part 10 Standards and requirements for motor vehicles, trailers and

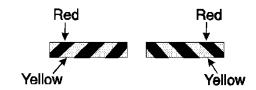
combinations

Division 8 Lights and reflectors

r. 329



Rear marking plates



Alternative pattern for rear marking plates

329. Signalling devices for certain motor vehicles

A motor vehicle must be fitted with a mechanical signalling device or a pair of turn signals if —

- the vehicle is not fitted with a brake light or direction (a) indicator light mentioned in Subdivision 9 or 11; and
- (b) the construction of the vehicle would otherwise prevent the driver from hand signalling an intention
 - to turn or move the vehicle to the right; or (i)
 - to stop or suddenly reduce the speed of the (ii) vehicle.

330. Mechanical signalling devices

- A mechanical signalling device required by regulation 329 (1) must
 - be fitted to the right side of the motor vehicle; and (a)

page 206 Version 00-j0-01 As at 24 Oct 2016

Lights and reflectors

Part 10

- (b) be able to be operated by the driver from a normal driving position; and
- (c) consist of a white or yellow representation of an open human hand at least 150 mm long; and
- be constructed so that the driver of the motor vehicle can (d) keep the device —
 - (i) in a neutral position so it is unlikely that the driver of another vehicle or anyone else would regard it as a signal; and
 - (ii) in a horizontal position with the palm of the hand facing forwards and the fingers pointing out at a right angle to the vehicle to signal an intention to turn or move right; and
 - with the palm of the hand facing forwards and (iii) the fingers pointing upwards to signal an intention to stop or reduce speed suddenly.
- (2) When the mechanical signalling device is in a position mentioned in subregulation (1)(d)(ii) or (iii), the complete hand must be clearly visible from both the front and the rear of the vehicle, at a distance of 30 m.

331. **Turn signals**

A turn signal required by regulation 329 must —

- consist of a steady or flashing illuminated yellow sign at least 150 mm long and 25 mm wide that
 - when in operation is kept horizontal; and (i)
 - (ii) when not in operation — is kept in a position so it is unlikely that the driver of another vehicle or anyone else would regard it as a signal;

and

be fitted to the side of the motor vehicle at least 500 mm (b) and not over 2.1 m above ground level, in a position so

Part 10 Standards and requirements for motor vehicles, trailers and

combinations

Division 9 Braking systems

r. 332

the driver of the vehicle, from the normal driving position, can see whether the signal is in operation; and

- (c) be able to be operated by the driver from the normal driving position; and
- when in operation, be visible from both the front and (d) rear of the vehicle at a distance of 30 m.

Division 9 — Braking systems

Subdivision 1 — Brake requirements for motor vehicles, trailers, combinations

332. Braking system materials, components for certain vehicles

- A brake tube or hose fitted to a motor vehicle, trailer or any (1) vehicle in a combination must
 - be manufactured from a material appropriate to its intended use in the vehicle; and
 - (b) be long enough to allow for the full range of steering and suspension movements of the vehicle; and
 - be fitted to prevent it being damaged during the (c) operation of the vehicle by —
 - (i) a source of heat; or
 - any movement of the parts to which it is attached (ii) or near.
- Each component of the braking system of a heavy vehicle must (2) comply with the design and performance requirements of
 - a relevant standard made on or before 29 January 1999 approved by any of these bodies and as in force on 29 January 1999 —
 - (i) Standards Australia;
 - British Standards Institution; (ii)
 - American Society of Automotive Engineers; (iii)
 - (iv) American National Standards Institute;

page 208 As at 24 Oct 2016 Version 00-j0-01

Braking systems

Part 10

Division 9

Japanese Standards Association;

- (vi) Deutsches Institut für Normung;
- (vii) International Organisation for Standardisation;
- (viii) European Committee for Standardization (CEN); or
- a relevant standard made after 29 January 1999 (b) approved by any of the bodies mentioned in paragraph (a) and as in force on the day on which the standard was approved.

333. Provision for wear

(v)

The braking system of a motor vehicle, trailer or any vehicle in a combination must allow for adjustment to take account of normal wear.

334. Supply of air or vacuum to brakes of certain vehicles

- If air brakes are fitted to a motor vehicle, trailer or any vehicle (1) in a combination
 - the compressor supplying air to the brakes must be able (a) to build up air pressure to at least 80% of the governor cut-out pressure in not over 5 minutes after the compressed air reserve is fully used up; and
 - (b) for a heavy vehicle — the air storage tanks must have sufficient capacity to allow 5 applications of the service brakes before the air pressure drops below half the governor cut-out pressure; and
 - there must be an automatic or manual condensate drain (c) valve at the lowest point of each air brake reservoir in the system; and
 - (d) any spring brake fitted to the vehicle must not operate before the warning mentioned in regulation 338(4)(a) or 341(4)(a) has been given.
- (2)In subregulation (1)(d) —

Part 10 Standards and requirements for motor vehicles, trailers and

combinations

Division 9 Braking systems

r. 335

spring brake means a brake using one or more springs to store the energy needed to operate the brake.

- (3) If vacuum brakes are fitted to a motor vehicle, trailer or any vehicle in a combination, the vacuum supply must be able to build up a vacuum
 - (a) to the level when the warning signal mentioned in regulation 338(4)(a) or 341(4)(a) no longer operates within 30 seconds after the vacuum reserve is fully used up; and
 - (b) to the normal working level within 60 seconds after the vacuum reserve is fully used up.

335. Performance of braking systems of certain vehicles

- (1) One sustained application of the brake of a motor vehicle built after 1930, or a combination that includes a motor vehicle built after 1930, must be able to produce the performance mentioned in subregulations (2) to (7)
 - (a) when the vehicle or combination is on a dry, smooth, level road surface, free from loose material; and
 - (b) whether or not the vehicle or combination is loaded; and
 - (c) without part of the vehicle or combination moving outside a straight path
 - (i) centred on the longitudinal axis of the vehicle or combination before the brake was applied; and
 - (ii) 3.7 m wide.
- (2) The braking system of a motor vehicle with a gross mass of less than 2.5 t must bring the vehicle from a speed of 35 km/h to a stop within
 - (a) 12.5 m when the service brake is applied; and
 - (b) 30 m when the emergency brake is applied.

page 210 Version 00-j0-01 As at 24 Oct 2016

- The braking system of a motor vehicle with a gross mass of 2.5 t or more must bring the vehicle from a speed of 35 km/h to a stop within —
 - (a) 16.5 m when the service brake is applied; and
 - 40.5 m when the emergency brake is applied. (b)
- (4) The braking system of a motor vehicle with a gross mass of less than 2.5 t must decelerate the vehicle from any speed at which the vehicle can travel, by an average of at least —
 - 3.8 m a second a second when the service brake is applied; and
 - 1.6 m a second a second when the emergency brake is (b) applied.
- The braking system of a motor vehicle with a gross mass of 2.5 t (5) or more must decelerate the vehicle from any speed at which the vehicle can travel, by an average of at least —
 - (a) 2.8 m a second a second when the service brake is applied; and
 - (b) 1.1 m a second a second when the emergency brake is applied.
- The braking system of a motor vehicle with a gross mass of less (6) than 2.5 t must achieve a peak deceleration of the vehicle from any speed at which the vehicle can travel, of at least —
 - 5.8 m a second a second when the service brake is applied; and
 - (b) 1.9 m a second a second when the emergency brake is applied.
- The braking system of a motor vehicle with a gross mass of 2.5 t (7) or more must achieve a peak deceleration of the vehicle from any speed at which the vehicle can travel, of at least —
 - 4.4 m a second a second when the service brake is applied; and

page 211 As at 24 Oct 2016 Version 00-j0-01

Part 10 Standards and requirements for motor vehicles, trailers and

combinations

Division 9 Braking systems

r. 336

- (b) 1.5 m a second a second when the emergency brake is applied.
- (8) The parking brake of a motor vehicle, trailer or any vehicle in a combination must be able to hold the vehicle stationary on a 12% gradient.

Subdivision 2 — Motor vehicle braking systems

336. Motor vehicle braking system requirements

(1) In this regulation —

independent brake, for a motor vehicle, means a brake that is operated entirely separately from any other brake on the vehicle, except for any drum, disc or part, on which a shoe, band or friction pad makes contact, that is common to 2 or more brakes.

- (2) A motor vehicle with 4 or more wheels built or used mainly for transporting goods or people by road must be fitted with
 - (a) a braking system that
 - (i) consists of brakes fitted to all wheels of the vehicle; and
 - (ii) has at least 2 separate methods of activation, arranged so effective braking remains on at least 2 wheels if a method fails;

or

- (b) 2 independent brakes, each of which, when in operation, acts directly on at least half the number of wheels of the vehicle.
- (3) The braking system of a motor vehicle mentioned in subregulation (2) that was built after 1945 must have a service brake operating on all wheels that, when applied
 - (a) acts directly on the wheels and not through the vehicle's transmission; or
 - (b) acts on a shaft between a differential of the vehicle and a wheel.

page 212 Version 00-j0-01 As at 24 Oct 2016

Part 10

- (4) The braking system of a motor vehicle with 4 or more wheels must have a parking brake that
 - is held in the applied position by direct mechanical action without the intervention of an electrical, hydraulic or pneumatic device; and
 - (b) is fitted with a locking device that can hold the brake in the applied position; and
 - (c) has its own separate control.
- (5) A motor vehicle's parking brake may also be its emergency brake.
- (6)If 2 or more independent brakes are fitted to a motor vehicle with 4 or more wheels, the brakes must be arranged so brakes are applied to all the wheels on at least one axle of the vehicle when any brake is operated.
- A motor cycle or motor tricycle must be fitted with (7)
 - 2 independent brakes; or
 - (b) a single brake that acts directly on all wheels of the vehicle and is arranged so effective braking remains on at least one wheel if a part of the system fails.
- Subregulation (7) applies to a motor cycle with a sidecar (8) attached as if the sidecar were not attached.
- (9) A motor tricycle must have a parking brake that is held in the applied position by mechanical means.

337. Operation of brakes on motor vehicles

The braking system on a motor vehicle must be arranged to allow the driver of the motor vehicle to apply the brakes from a normal driving position.

338. Air or vacuum brakes on motor vehicles

If a motor vehicle has air brakes, the braking system of the (1) vehicle must include at least one air storage tank.

page 213 As at 24 Oct 2016 Version 00-j0-01

Part 10 Standards and requirements for motor vehicles, trailers and

combinations

Division 9 Braking systems

r. 339

(2) If a motor vehicle has vacuum brakes, the braking system of the vehicle must include at least one vacuum storage tank.

- (3) An air or vacuum storage tank must be built so the service brake can be applied to meet the performance standards of regulation 335 at least twice if the engine of the vehicle stops or the source of air or vacuum fails.
- (4) An air or vacuum storage system must
 - be built to give a visible or audible warning to the driver, while in a normal driving position, of a lack of air or vacuum that would prevent the service brake from being applied to meet the performance standards of regulation 335 at least twice; and
 - (b) be safeguarded by a check valve or other device against loss of air or vacuum if the supply fails or leaks.
- (5) However, subregulation (4)(a) does not apply to a light vehicle that is fitted with an air or vacuum assisted braking system.
- (6) If air brakes or vacuum brakes are fitted to a motor vehicle equipped to tow a trailer, the brakes of the vehicle must be able to stop the vehicle, at the performance standards for emergency brakes under regulation 335 if the trailer breaks away.
- (7) The braking system of a heavy vehicle equipped to tow a trailer fitted with air brakes must include protection against loss of supply line air or brake control signal air.
- (8)The protection mentioned in subregulation (7) must —
 - (a) operate automatically if a brake supply line hose connecting the motor vehicle and a trailer fails; and
 - maintain enough air pressure to allow the brakes to be (b) applied to meet performance standards for emergency brakes under regulation 335; and
 - include a visible or audible warning to the driver. (c)

As at 24 Oct 2016 page 214 Version 00-j0-01

combinations

Braking systems **Division 9**

r. 339

Part 10

Subdivision 3 — Trailer braking systems

339. **Trailer braking system requirements**

- (1) A trailer with a GTM of more than 750 kg must have brakes that operate on at least one wheel at each end of one or more axles of the trailer.
- (2) A semi-trailer or converter dolly with a GTM of more than 2 t must have brakes that operate on all its wheels.

340. **Operation of brakes on trailers**

- The braking system of a trailer with a GTM of more than 2 t (1) must allow the driver of a motor vehicle towing the trailer to operate the brakes from a normal driving position.
- (2) However, subregulation (1) does not apply to an unloaded converter dolly that weighs less than 3 t if the motor vehicle towing the converter dolly has a GVM of more than 12 t.
- The brakes on a trailer with a GTM of more than 2 t must (3)
 - operate automatically and quickly if the trailer breaks away from the towing vehicle; and
 - (b) remain in operation for at least 15 minutes after a break-away; and
 - be able to hold the trailer on a 12% gradient while in (c) operation after a break-away.

341. Air brakes or vacuum brakes on trailers

- (1) This regulation does not apply to a trailer with a GTM of 2 t or less.
- (2) If a trailer has air brakes, its braking system must include at least one air storage tank.
- If a trailer has vacuum brakes, its braking system must include (3) at least one vacuum storage tank.

Part 10 Standards and requirements for motor vehicles, trailers and

combinations

Division 9 Braking systems

r. 342

- (4) An air or vacuum storage system required by this regulation must
 - (a) be built to give a visible or audible warning to the driver of the towing vehicle, while in a normal driving position, of a lack of air or vacuum that would prevent the brakes from meeting the performance standards of regulation 335; and
 - (b) be safeguarded by a check valve or other device against loss of air or vacuum if the supply fails or leaks.

Subdivision 4 — Additional brake requirements for B-doubles and long road trains

342. Subdivision does not apply to certain road trains

This Subdivision does not apply to a road train or to a vehicle used in a road train, if the road train has a length of 19 m or less.

343. Braking system design for a prime mover in a B-double

- (1) A prime mover used in a B-double must comply with second edition ADR 35A or third edition ADR 35.
- (2) A prime mover used in a B-double must also have an anti-lock braking system complying with third edition ADR 64, if the prime mover
 - (a) was built after 1989; and
 - (b) is used in a B-double that includes a road tank vehicle carrying dangerous goods.

344. Braking system design for motor vehicles in road trains

The performance of the service, secondary and parking brake systems of a motor vehicle used in a road train must comply with second edition ADR 35A or third edition ADR 35 if the vehicle would not otherwise be required to comply with an ADR about braking.

page 216 Version 00-j0-01 As at 24 Oct 2016

Braking systems

Part 10

345. Braking system design for trailers in B-doubles or road trains

- (1) The performance of the service, secondary and parking brake systems of a trailer used in a B-double or road train must comply with second edition ADR 38 or third edition ADR 38 if the trailer would not otherwise be required to comply with an ADR about braking.
- A road train trailer to which subregulation (1) applies need not (2) be fitted with a mechanical parking brake if it carries wheel chocks that provide a performance equal to the performance standard required for a parking brake system.
- A semi-trailer, regardless of when it was built, must have an (3) anti-lock braking system that complies with third edition ADR 38/01, if –
 - it is being used in a B-double that includes a road tank vehicle, whether or not the semi-trailer is itself a road tank vehicle; and
 - (b) the road tank vehicle is carrying dangerous goods.

346. Air brakes of motor vehicles in B-doubles or road trains

- If a B-double or road train is fitted with brakes that operate (1) using compressed air, the braking system of the motor vehicle must comply with subregulations (2) and (3) when
 - the pressure is measured in an 800 mL vessel connected by a 2 m pipe with a bore of approximately 13 mm to the coupling head of the braking system; and
 - (b) the air pressure before the brakes are applied is not under —
 - (i) the average of the maximum and minimum pressures in the operating pressure range specified by the vehicle's manufacturer; or
 - if there is no manufacturer's specification (ii) 650 kPa.

Part 10 Standards and requirements for motor vehicles, trailers and

combinations

Division 9 Braking systems

r. 347

(2) The pressure must reach at least 420 kPa within 400 milliseconds after the rapid and complete application of the foot-operated brake control.

(3) After the brakes have been fully applied, the pressure must fall within half a second after the release of the foot-operated brake control to 35 kPa.

347. Air brakes in a B-double or road train — least favoured chamber

(1) In this regulation —

least favoured chamber means the brake chamber with the longest line to the treadle valve in the prime mover.

- (2) The pressure in the least favoured chamber of the braking system of a B-double or road train with brakes that operate using compressed air must comply with subregulations (3) and (4) when the air pressure before the brakes are applied is not under
 - (a) the average of the maximum and minimum pressures in the operating pressure range specified by the vehicle's manufacturer; or
 - (b) if there is no manufacturer's specification 650 kPa.
- (3) The pressure must reach at least 420 kPa within
 - (a) for a B-double one second after the rapid and complete application of the foot-operated brake control;
 - (b) for a road train 1.5 seconds after the rapid and complete application of the foot-operated brake control.
- (4) After the brakes have been fully applied, the pressure must fall to 35 kPa, or the pressure at which the friction surfaces cease to contact each other, within
 - (a) for a B-double one second after the release of the foot-operated brake control; or

page 218 Version 00-j0-01 As at 24 Oct 2016

r. 348

for a road train — 1.5 seconds after the release of the (b) foot-operated brake control.

348. Recovery of air pressure for brakes in B-doubles and road trains

The air pressure in each air brake reservoir in a B-double or road train must recover to at least 420 kPa within one minute after 3 full brake applications have been made within a 10 second period if, before the 3 brake applications have been made —

- the engine is running at maximum speed; and (a)
- (b) the governor cut-in pressure is no higher than
 - the pressure specified by the vehicle's manufacturer; or
 - (ii) if there is no manufacturer's specification — 550 kPa;

and

- the air pressure in the storage tanks of the vehicle is not under -
 - (i) the average of the maximum and minimum pressures in the operating pressure range specified by the vehicle's manufacturer; or
 - if there is no manufacturer's specification (ii) 650 kPa.

349. Air supply for brakes in B-doubles and road trains

A B-double or road train that uses compressed air to operate accessories must have —

- sufficient air compressor capacity and air receiver volume to ensure that the operation of the accessories does not adversely affect brake performance; and
- (b) a compressed air system built to ensure that the brake system is preferentially charged.

Part 10 Standards and requirements for motor vehicles, trailers and

combinations

Division 10 Vehicle emissions

r. 350

350. Brake line couplings

(1) Brake line couplings on the same part of a vehicle in a B-double or road train must not be interchangeable.

(2) The couplings must be polarised in accordance with AS D8-1971 *Hose Couplings for Use with Vacuum and Air-Pressure Braking Systems on Prime Movers, Trailers and Semi-trailers* if the hoses used with the brake couplings are used for the same purpose as the hoses mentioned in the standard.

351. Simultaneous parking brake application

- (1) If the parking brake of a motor vehicle in a B-double or road train is applied, the parking brakes of any attached trailer must be applied automatically.
- (2) This regulation does not apply to a trailer carrying wheel chocks complying with regulation 345(2).

352. Capacity of air reservoirs

- (1) The capacity of the air storage tanks of a motor vehicle used in a B-double or road train must be at least 12 times the volume of all the brake activation chambers on the motor vehicle.
- (2) The capacity of the air storage tanks of a trailer used in a B-double or road train must be at least 8 times the volume of all the brake activation chambers on the trailer.

Division 10 — Vehicle emissions

Subdivision 1 — Crank case gases and visible emissions

353. Crank case gases of various motor vehicles

(1) This regulation applies to a motor vehicle with 4 or more wheels that is powered by a petrol engine and was built after 1971.

page 220 Version 00-j0-01 As at 24 Oct 2016

(2) A motor vehicle mentioned in subregulation (1) must be built to prevent, or fitted with equipment that prevents, crank case gases from escaping to the atmosphere.

354. Visible emissions of certain motor vehicles

- This regulation applies to a motor vehicle that is propelled by an (1) internal combustion engine and was built after 1930.
- A motor vehicle mentioned in subregulation (1) must not emit (2) visible emissions for a continuous period of at least 10 seconds.
- (3) This regulation does not apply to emissions that are visible only because of heat or the condensation of water vapour.

Subdivision 2 — Exhaust systems

355. **Exhaust systems for various motor vehicles**

- (1) The outlet of the exhaust system fitted to a motor vehicle (except a bus) must extend —
 - (a) behind the back seat; and
 - at least 40 mm beyond the outermost joint of the floorpan that is not continuously welded or permanently sealed; and
 - to the edge of the vehicle, if (c)
 - the body of the vehicle is permanently enclosed; (i)
 - the vehicle is not fitted with a vertical exhaust (ii) system;

and

- (d) no further than the edge of the vehicle at its widest point.
- The outlet required by subregulation (1) must discharge the (2) main exhaust flow to the air
 - if the vehicle is fitted, or required to be fitted, with an (a) exhaust system with a vertical outlet pipe —

Part 10 Standards and requirements for motor vehicles, trailers and combinations

Division 10 Vehicle emissions

r. 355

- (i) at an angle above the horizontal; and
- (ii) at least 150 mm above the cab of the vehicle; and
- (iii) rearwards or to the right of the vehicle;

and

- (b) in any other case
 - horizontally or at an angle of not over 45° downwards: and
 - under 750 mm above ground level; and (ii)
 - (iii) rearwards or to the right of the vehicle.
- An exposed section of a vertical exhaust system fitted to a (3) motor vehicle that is a heavy vehicle (except a bus) must be positioned or shielded to prevent injury.
- (4) The outlet of the exhaust system fitted to a bus that is a heavy vehicle must —
 - (a) be as near as practicable to the rear of the vehicle; and
 - (b) extend no further than the edge of the bus at its widest point.
- (5) The outlet required by subregulation (4) must discharge the main exhaust flow to the air
 - if the bus is fitted, or required to be fitted, with an exhaust system with a vertical outlet pipe —
 - (i) behind the passenger compartment; and
 - at an angle above the horizontal; and (ii)
 - upwards or rearwards; (iii)

and

- (b) in any other case
 - horizontally or at an angle of not over 45° downwards: and
 - rearwards or to the right of the vehicle. (ii)

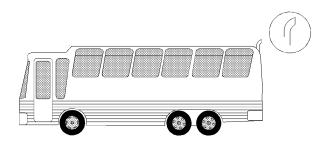
page 222 As at 24 Oct 2016 Version 00-j0-01

combinations

Vehicle emissions **Division 10**

r. 356

- A vertical exhaust system fitted to a motor vehicle that is a (6) heavy vehicle must
 - if the vehicle is fitted with an exhaust system with a vertical outlet pipe that does not direct the main exhaust flow straight up — direct the flow rearwards at an angle within 0° to 45° of the longitudinal centre line of the vehicle; and
 - if a rain cap is fitted to the outlet pipe be installed so (b) the hinge of the cap is at an angle of 90° (plus or minus 10°) to the longitudinal centre line of the vehicle when viewed from above.



Bus exhaust outlet pipe

Subdivision 3 — Emission control systems

356. Emission control systems to be fitted and properly maintained

(1) In this regulation —

> emission control system, for a vehicle, means an emission control system -

- fitted to the vehicle when it was built; or (a)
- better than, or equivalent to, an emission control system fitted to the vehicle when it was built.
- (2) This regulation
 - applies to a motor vehicle or trailer whether or not it (a) forms part of a combination; and

Part 10 Standards and requirements for motor vehicles, trailers and

combinations

Division 10 Vehicle emissions

r. 357

- (b) does not apply to an agricultural implement.
- (3) Each emission control system of a vehicle must remain fitted to the vehicle.
- (4) Each emission control system fitted to a vehicle must be in a condition that ensures that the system continues operating essentially in accordance with the system's original design.

Subdivision 4 — Noise emissions

357. Measurement of stationary noise levels

For this Subdivision, the stationary noise level of a motor vehicle must be measured in accordance with the test method mentioned in the *Roadworthiness Guidelines* that are approved by the Ministerial Council for Road Transport established by the Heavy Vehicles Agreement, a copy of which is set out in the *National Road Transport Commission Act 1991* (Commonwealth) Schedule 1, and in force at 1 November 2002.

358. Silencing device for exhaust systems

A motor vehicle propelled by an internal combustion engine must be fitted with a silencing device through which all the exhaust from the engine passes.

359. Stationary noise levels: car-type vehicles and motor cycles and motor tricycles

(1) In this regulation —

car-type vehicle means —

- (a) a car; or
- (b) a utility truck, panel van or another motor vehicle derived from a car design; or
- (c) another motor vehicle with 4 or more wheels that is built mainly to carry not over 9 people including the driver.

page 224 Version 00-j0-01 As at 24 Oct 2016

- r. 360
- (2) The stationary noise level of a car-type vehicle or motor cycle or motor tricycle, must not exceed —
 - (a) for a car-type vehicle built after 1982 — 90 dB(A); or
 - for another car-type vehicle 96 dB(A); or (b)
 - (c) for a motor cycle or motor tricycle built after February 1985 — 94 dB(A); or
 - for another motor cycle or motor tricycle 100 dB(A). (d)

360. Stationary noise levels: other vehicles with spark ignition engines

- (1) This regulation applies to a motor vehicle (except a motor vehicle to which regulation 359 applies) with a spark ignition engine.
- (2) The stationary noise level of the motor vehicle must not exceed the noise level applying to the vehicle under the Table.

Table GVM Exhaust When vehicle built **Noise** height level **(t)** (mm) (dB(A))≤ 3.5 < 1 500 before July 1983 92 after June 1983 89 > 3.5 < 1 500 before July 1983 98 after June 1983 95 before July 1983 88 ≤ 3.5 ≥ 1 500 after June 1983 85 before July 1983 94 > 3.5 ≥ 1 500 after June 1983 91

361. Stationary noise levels: other vehicles with diesel engines

(1) This regulation applies to a motor vehicle (except a motor vehicle to which regulation 359 applies) with a diesel engine.

Part 10 Standards and requirements for motor vehicles, trailers and

combinations

Division 10 Vehicle emissions

r. 361

(2) The stationary noise level of the motor vehicle must not exceed the noise level applying to the vehicle under the Table.

Table

GVM (t)	Exhaust height (mm)	When vehicle built	Noise level (dB(A))
≤ 3.5	< 1 500	before July 1980	105
		after June 1980 but	
		before July 1983	102
		after June 1983	99
> 3.5 but ≤ 12	< 1 500	before July 1980	107
		after June 1980 but	
		before July 1983	104
		after June 1983	101
> 12	< 1 500	before July 1980	109
		after June 1980 but	
		before July 1983	106
		after June 1983	103
≤ 3.5	≥ 1 500	before July 1980	101
		after June 1980 but	
		before July 1983	98
		after June 1983	95
> 3.5 but ≤ 12	≥ 1 500	before July 1980	103
		after June 1980 but	
		before July 1983	100
		after June 1983	97
> 12	≥ 1 500	before July 1980	105
		after June 1980 but	
		before July 1983	102
		after June 1983	99

page 226 Version 00-j0-01 As at 24 Oct 2016

LPG fuel systems

Division 11

r. 362

Part 10

Division 11 — LPG fuel systems

362. LPG-powered vehicles

- (1) A motor vehicle equipped to run on LPG must comply with the requirements for the use of LPG in vehicles in
 - (a) the version of Australian/New Zealand Standard AS/NZS 1425-1999 *LP Gas fuel systems for vehicle engine*, jointly published by Standards Australia and Standards New Zealand in force at 1 November 2002; or
 - (b) if an earlier version of the standard was current when the vehicle was first equipped to run on LPG that version.
- (2) A vehicle equipped to run on LPG must have fixed conspicuously to the front and rear number plates a label that is
 - (a) made of durable material; and
 - (b) at least 25 mm wide and 25 mm high; and
 - (c) reflective red conforming to AS 1742-1975 *Manual of Uniform Traffic Control Devices*, Appendix C, Class 2; and
 - (d) marked "LPGAS" or "LPG", or with words or acronyms to similar effect, in capital letters at least 6 mm high.

Division 12 — Maximum road speed limiting

363. Speed limiting for certain heavy vehicles

- (1) A bus that with a GVM of more than 14.5 t that was built after 1987 must comply with third edition ADR 65.
- (2) A prime mover with a GVM of more than 15 t that was built after 1987 must comply with third edition ADR 65.
- (3) For third edition ADR 65, the maximum road speed capability of a motor vehicle used in a road train is 100 km/h.

Part 10 Standards and requirements for motor vehicles, trailers and

combinations

Division 13 Mechanical connections between vehicles

r. 364

- Subregulations (1), (2) and (3) do not apply to these (4)
 - (a) an emergency vehicle;
 - (b) a bus fitted with hand grips or similar equipment for standing passengers to hold;
 - a 2-axle prime mover if (c)
 - it was built after 1987 but before July 1991; and
 - (ii) the responsible person for it is a person who uses it for agriculture, horticulture or other primary production activities (except forestry, fishing and mining).

Division 13 — Mechanical connections between vehicles

Subdivision 1 — Coupling requirements for all motor vehicles, trailers and combinations

364. **General coupling requirements**

- (1) A fifth wheel coupling, the mating parts of a coupling, a kingpin or a towbar must not be used for a load more than the manufacturer's load rating.
- A kingpin must be used only with a fifth wheel coupling that (2) has a corresponding jaw size.
- (3)The mating parts of a coupling used to connect a semi-trailer to a towing vehicle must not allow the semi-trailer to roll to an extent that makes the towing vehicle unstable.

365. **Trailer connections**

- A trailer must be securely coupled to the vehicle in front of it. (1)
- The components of a coupling used between vehicles must be (2) compatible and properly connected to each other.

Version 00-j0-01 As at 24 Oct 2016 page 228

366. Drawbar couplings

- (1) A coupling for attaching a trailer, except a semi-trailer or pole-type trailer, to a towing vehicle must be built and fitted so
 - (a) the coupling is equipped with a positive locking mechanism; and
 - (b) the positive locking mechanism can be released regardless of the angle of the trailer to the towing vehicle.
- (2) If the trailer is in a combination and is not fitted with breakaway brakes in accordance with regulation 340(3), it must be connected to the towing vehicle by at least one chain, cable or other flexible device, as well as the coupling required by subregulation (1).
- (3) A connector must be built and fitted so
 - (a) the trailer is kept in tow if the coupling breaks or accidentally detaches; and
 - (b) normal angular movement of the coupling is permitted without unnecessary slack.
- (4) If practicable, a connector must be built and fitted so the drawbar of the trailer is prevented from hitting the ground if the coupling accidentally detaches.
- (5) In subregulations (3) and (4) —

connector means any thing that connects a trailer and a towing vehicle and includes any of these —

- (a) a chain;
- (b) a cable;
- (c) a thing fixed to a trailer or a towing vehicle to which a chain is attached;
- (d) a shackle.

As at 24 Oct 2016 Version 00-j0-01 page 229

Part 10 Standards and requirements for motor vehicles, trailers and

combinations

Division 13 Mechanical connections between vehicles

r. 367

Subdivision 2 — Additional coupling requirements for B-doubles and long road trains

367. Various kingpins

In this Subdivision —

50 mm kingpin means a kingpin meeting the dimension requirements for a 50 mm kingpin in AS 2175-1990 Articulated Vehicles — Kingpins;

75 mm kingpin means a kingpin with the dimensions mentioned in regulation 373(3);

90 mm kingpin means a kingpin meeting the dimension requirements for a 90 mm kingpin in AS 2175-1990 Articulated *Vehicles* — *Kingpins*;

road train means a road train that exceeds 19 m in length.

368. **Couplings for B-doubles and road trains**

- (1) A fifth wheel coupling used to connect a towing vehicle to a semi-trailer used in a B-double or road train must not be built with a pivot that allows a semi-trailer to roll relative to the towing vehicle.
- (2) However, subregulation (1) does not apply to a fifth wheel coupling if —
 - (a) the semi-trailer design requires torsional stresses to be minimised; and
 - the roll axis of the fifth wheel coupling is above the (b) surface of the coupler plate; and
 - the degree of rotation allowed around the roll axis of the (c) fifth wheel coupling is restricted to prevent roll instability.
- A trailer with only one axle group or a single axle (except a (3) semi-trailer or a converter dolly) that is used in a road train must not have a coupling fitted at its rear.

page 230 Version 00-j0-01 As at 24 Oct 2016

Part 10

369. Selection of fifth wheel couplings for B-doubles and road trains

- (1) A fifth wheel coupling used in a B-double or road train must have a D-value complying with AS 1773-1990 Articulated Vehicles — Fifth Wheel Assemblies.
- (2) A turntable used in a B-double or road train must have a D-value complying with AS 1773-1990 Articulated Vehicles — Fifth Wheel Assemblies.
- (3) If a fifth wheel coupling used in a B-double or road train is built for a 50 mm kingpin or 90 mm kingpin, the coupling must
 - meet the dimension requirements in AS 1773-1990 Articulated Vehicles — Fifth Wheel Assemblies; and
 - not be worn away more than recommended by the (b) standard.
- If a fifth wheel coupling used in a B-double or road train is built for a 75 mm kingpin, the coupling must
 - be compatible with the kingpin mentioned in regulation 373(3); and
 - (b) not be worn away so that it does not comply with regulation 370.

370. D-value of a fifth wheel coupling

In testing a fifth wheel coupling built for a 75 mm kingpin used in a B-double or road train to decide whether its D-value complies with regulation 369(1), the longitudinal movement (after readjusting the jaws of the coupling using a kingpin built to the dimensions mentioned in regulation 373(3)(a)) must not be over 4 mm.

371. Mounting of fifth wheel couplings on B-doubles and road trains

A fifth wheel coupling must be mounted on a prime mover or a semi-trailer used in a B-double or road train in accordance with

As at 24 Oct 2016 Version 00-i0-01 page 231

Part 10 Standards and requirements for motor vehicles, trailers and

combinations

Division 13 Mechanical connections between vehicles

r. 372

AS 1771-1987 Installation of Fifth Wheel and Turntable Assemblies.

372. Branding of fifth wheel couplings and turntables on B-doubles and road trains

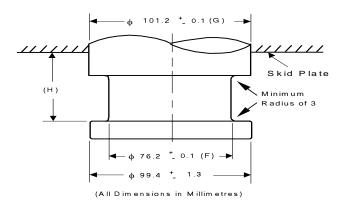
- (1) A fifth wheel coupling on a vehicle built after June 1991 forming part of a B-double or road train must be clearly and permanently marked in accordance with AS 1773-1990 *Articulated Vehicles Fifth Wheel Assemblies* with
 - (a) the name or trademark of its manufacturer; and
 - (b) its D-value rating; and
 - (c) its nominal size.
- (2) A turntable used in a vehicle built after 1 November 2002 that forms part of a B-double or road train must be marked with
 - (a) the name or trademark of the turntable's manufacturer; and
 - (b) the D-value rating of the turntable in accordance with AS 1773-1990 *Articulated Vehicles Fifth Wheel Assemblies*.

373. Selection of kingpins for B-doubles and road trains

- (1) A kingpin used in a B-double or road train must
 - (a) be a 50 mm kingpin, 75 mm kingpin or 90 mm kingpin; and
 - (b) have a D-value complying with AS 2175-1990 *Articulated Vehicles Kingpins*.
- (2) A 50 mm kingpin or 90 mm kingpin used in a B-double or road train must
 - (a) be built to meet the dimension requirements in AS 2175-1990 *Articulated Vehicles Kingpins*; and
 - (b) not be worn away more than recommended by the standard.

page 232 Version 00-j0-01 As at 24 Oct 2016

- A 75 mm kingpin used in a B-double or road train must (3)
 - be built to meet the dimensions in the essential diagram; and
 - (b) not be worn away more than mentioned in subregulation (4).



Dimensions of a 75 mm kingpin

- (4) In testing a 75 mm kingpin mentioned in the essential diagram in subregulation (3) to decide whether its D-value complies with subregulation (1)(b)
 - diameter F must not wear more than 3 mm; and
 - (b) diameter G must not wear more than 2 mm; and
 - (c) height H must not wear more than 2.3 mm.

374. Attachment of kingpins on B-doubles and road trains

A kingpin used in a trailer that forms part of a B-double or road train must be attached in accordance with —

- the manufacturer's specifications and instructions; or (a)
- (b) the guidelines detailed in AS 2175-1990 Articulated *Vehicles* — *Kingpins*.

page 233 As at 24 Oct 2016 Version 00-j0-01

Part 10 Standards and requirements for motor vehicles, trailers and

combinations

Division 13 Mechanical connections between vehicles

r. 375

375. Branding of kingpins on B-doubles and road trains

A kingpin used in a trailer built after June 1991 that forms part of a B-double or road train must be clearly and permanently marked on the lower circular face of the kingpin in accordance with AS 2175-1990 *Articulated Vehicles* — *Kingpins* with —

- (a) the name or trademark of its manufacturer; and
- (b) its D-value rating; and
- (c) its nominal size.

376. Selection of couplings and drawbar eyes for road trains

A drawbar-type coupling or drawbar eye used in a road train must —

- (a) be a 50 mm pin type; and
- (b) have a D-value complying with AS 2213-1984 50 mm Pin Type Couplings and Drawbar Eyes for Trailers; and
- (c) be built to the dimensions mentioned in the standard; and
- (d) not be worn away more than is recommended in the standard.

377. Attachment of couplings and drawbar eyes on road trains

A drawbar-type coupling or drawbar eye used in a road train must be built and positioned so —

- (a) when the road train is moving, the drawbar can move at least 15° upwards or downwards from the position it occupies when the road train is parked on level ground; and
- (b) the pivot point of the coupling is not over 300 mm forward of the rear of the trailer to which it is attached; and

page 234 Version 00-j0-01 As at 24 Oct 2016

it is at a height of at least 800 mm, but not over 950 mm. when the road train is unloaded and parked on level ground.

378. Branding of couplings and drawbar eyes on road trains

A drawbar-type coupling or drawbar eye used on a vehicle built after June 1991 that forms part of a road train must be clearly and permanently marked in accordance with AS 2213-1984 50 mm Pin Type Couplings and Drawbar Eyes for Trailers with —

- the name or trademark of its manufacturer; and (a)
- (b) its D-value rating.

379. Tow coupling overhang on road trains

(1) In this regulation —

> tow coupling overhang of a vehicle means the horizontal distance from the centre of the axle group, or the centre of the single axle, at the rear of the vehicle to the pivot point of the coupling near the rear of the vehicle.

- The tow coupling overhang of a motor vehicle, except a prime (2) mover, used in a road train must not be more than the greater of these distances —
 - 30% of the distance from the centre of the front axle to the centre of the axle group or single axle at the rear of the vehicle:
 - 2.7 m. (b)
- The tow coupling overhang of a semi-trailer, or a dog trailer (3) consisting of a semi-trailer and converter dolly, used in a road train must not be more than 30% of the distance from the point of articulation to the centre of the axle group or single axle at the rear of the vehicle.
- (4) The tow coupling overhang of another dog trailer used in a road train must not be more than 30% of the distance from the centre

As at 24 Oct 2016 page 235 Version 00-j0-01

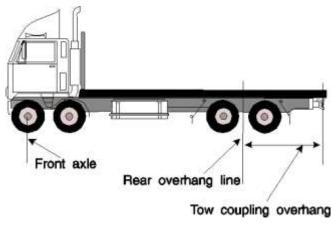
Part 10 Standards and requirements for motor vehicles, trailers and

combinations

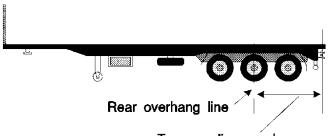
Division 13 Mechanical connections between vehicles

r. 379

of the front axle group or single axle to the centre of the axle group or single axle at the rear of the vehicle.



Tow coupling overhang



Tow coupling overhang

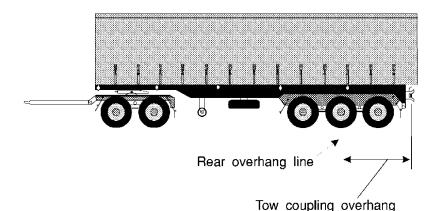
Tow coupling overhang — semi-trailer with extra coupling at rear

Standards and requirements for motor vehicles, trailers and Part 10 combinations

Omnibuses, illuminated signs, immobilisers, compliance plates

Division 14

r. 380



Tow coupling overhang — dog trailer

Division 14 — Omnibuses, illuminated signs, immobilisers, compliance plates

380. Passengers on omnibus with minimum 1.5 m interior height

- In this regulation (1) omnibus means an omnibus with an interior height of 1.5 m or more.
- The maximum number of passengers that an omnibus is (2) permitted to carry is the least of these numbers -
 - (a) the number equal to the total number of seating and standing positions recommended for the omnibus by the manufacturer;
 - the greatest number that does not permit the potential (b) loaded mass of the omnibus to exceed its GVM:
 - if the number that is the lesser of paragraphs (a) and (b) (c) is likely to jeopardise the safety of the passengers in circumstances in which the omnibus is likely to be used — the greatest number compatible with promoting the safety of those passengers, as determined by the CEO.

page 237 As at 24 Oct 2016 Version 00-j0-01

Part 10 Standards and requirements for motor vehicles, trailers and

combinations

Division 14 Omnibuses, illuminated signs, immobilisers, compliance plates

r. 381

(3)The potential loaded mass of an omnibus is the amount, in kilograms, equal to M in the formula —

$$M = (P \times L) + T$$

where —

is the number of standing and seating positions recommended for the omnibus by the manufacturer;

L is —

- (a) if provision is made on the omnibus for hand luggage and other luggage — 80;
- (b) if no provision is made on the omnibus for any luggage except hand luggage — 65;

T is the unloaded mass of the omnibus.

381. Passengers on omnibus with less than 1.5 m interior height

The total number of passengers that an omnibus with an interior height of less than 1.5 m is permitted to carry is the adult seating capacity of that omnibus.

382. Display of number of passengers permitted on omnibuses

The number of passengers an omnibus is permitted to carry under regulation 380(2) or 381 must be clearly displayed on the interior of the omnibus in letters and numerals that are at least 25 mm in height.

383. Omnibus standing positions and equipment

- (1) A standing position on an omnibus must be floor space with these qualities
 - the floor space must be rearward of the driver's seat; (a)
 - (b) there must be a handhold that is easily accessible to a person standing in that floor space;

page 238 Version 00-j0-01 As at 24 Oct 2016 Omnibuses, illuminated signs, immobilisers, compliance plates

Division 14 r. 384

- the floor space must be greater than 380 mm in width (c) and length;
- (d) the floor must be of a gradient less than 1:16;
- the floor must not be part of any step at a doorway or an (e) area within the opening radius of a door;
- the floor space must be at least 200 mm in front of any (f) seat cushions.
- (2) Floor space for a wheelchair may be regarded as one or more "standing positions" if it is not being occupied by a wheelchair.
- (3) Handholds must satisfy these criteria —
 - (a) there must be at least one for each nominated standing position;
 - the handhold must be in the form of a handrail, a seat (b) "corner grip", a stirrup-type strap, a stanchion or an overhead hand strap, all of which are subject to the approval of the CEO;
 - the handholds must be on either side of the omnibus and, in the CEO's opinion, readily accessible to a passenger in a standing position to which the handhold relates;
 - the CEO must be of the opinion that the handholds are (d) safe, sufficiently supportive and are associated with appropriate floor space.

384. **Omnibus destination signs**

When an omnibus other than a school bus is plying for hire, the name of its destination —

- (a) must be clearly and conspicuously exhibited on the destination sign fitted to the omnibus; and
- (b) must be capable of being read, in the daytime or when illuminated at night, at a distance of 27 m.

385. School bus exterior colours and signs

The exterior of a school bus —

page 239 As at 24 Oct 2016 Version 00-j0-01

Part 10 Standards and requirements for motor vehicles, trailers and combinations

Division 14 Omnibuses, illuminated signs, immobilisers, compliance plates **r. 386**

- (a) must be painted in a predominantly orange colour relieved with green on the body, with the roof painted cream or white; and
- (b) must have the words "SCHOOL BUS" conspicuously painted on both the front and rear, in letters of not less than 100 mm in height, unless the school bus is fitted with warning lights or signs under Division 8 Subdivision 18.

386. First aid kit on non-metropolitan omnibus

An omnibus operating on a route all or most of which lies outside the metropolitan region must be equipped with a comprehensive and serviceable first aid kit, carried in a position on the vehicle so as to be readily available for use.

387. Fitting of illuminated signs to certain vehicles

- (1) In addition to the lights prescribed or permitted under Division 8
 - (a) an omnibus may be equipped with a light or lights for lighting a sign indicating the route, destination or other necessary information relating to the omnibus; and
 - (b) a motor vehicle, licensed for the carriage of not more than 8 passengers for hire or reward, may be equipped with a light or lights for the lighting of any sign authorised or required to be displayed on the vehicle by any enactment relating to taxi-cars; and
 - (c) a vehicle that is
 - (i) an emergency vehicle; or
 - (ii) a motor breakdown service vehicle,
 - may be equipped with a light or lights for lighting a sign ordinarily displayed by that vehicle; and
 - (d) any other motor vehicle, trailer or vehicle in a combination may be equipped with a light or lights for lighting a sign on that vehicle if the sign —

page 240 Version 00-j0-01 As at 24 Oct 2016

- is mounted on the roof of the vehicle or on a bar across the roof; and
- (ii) is fitted with no more than 2 globes each of 7 W
- (2) Lights fitted to a vehicle mentioned in subregulation (1)(b) for the purpose of illuminating a sign may be fitted so as to have the capacity to display intermittent flashes in the circumstances prescribed under the *Road Traffic Code 2000* regulation 289.
- Lights fitted to a vehicle mentioned in subregulation (1)(c) for (3) the purpose of illuminating a sign may be fitted so as to have the capacity to display intermittent flashes when other flashing warning lights fitted to that vehicle are activated but not otherwise.

388. Required immobilisers for certain motor vehicles

- This regulation applies to a car, an omnibus or a goods vehicle (1) unless —
 - (a) the vehicle has an unloaded mass of 3 t or more; or
 - the vehicle is a heavy vehicle; or (b)
 - the vehicle was built 25 years or more before the time (c) the application for the grant or transfer of the licence for the vehicle is made; or
 - the application has been made in relation to the (d) vehicle —
 - (i) for the grant or transfer of a licence to a dealer in the circumstances mentioned in the Duties Act 2008 section 246(1) or (2); or
 - (ii) for the grant or transfer of a licence arising out of a transaction involving a deceased estate mentioned in the *Duties Act 2008* section 139; or
 - for the transfer of a licence under a judgment or (iii) order of a court.

page 241 As at 24 Oct 2016 Version 00-j0-01

Part 10 Standards and requirements for motor vehicles, trailers and combinations

Division 14 Omnibuses, illuminated signs, immobilisers, compliance plates r. 388

(2) A motor vehicle in relation to which an application is made for the grant or transfer of the licence for the vehicle must be fitted with one of these immobilisers —

- (a) an immobiliser fitted to a vehicle by the manufacturer of the vehicle or a person authorised by the manufacturer, at the time the vehicle is being manufactured;
- (b) an immobiliser that complies with Part III ("Approval of immobilisers and approval of a vehicle with regard to its immobiliser") of ECE 97 "Vehicle Alarm Systems" published by the United Nations Economic Commission for Europe;
- (c) an immobiliser fitted to a vehicle as an integral part of an alarm system complying with Australian/New Zealand Standard AS/NZS 3749.1:1997 *Intruder alarm systems Road vehicles*, jointly published by Standards Australia and Standards New Zealand;
- (d) an immobiliser that complies with Australian/New Zealand Standard AS/NZS 4601:1999 *Vehicle immobilisers*, jointly published by Standards Australia and Standards New Zealand:
- (e) an immobiliser
 - (i) fitted to a vehicle before 1 July 1999; and
 - (ii) that is self-arming and immobilises the engine either by interrupting the fuel, ignition, starter or engine management system;
- (f) an immobiliser
 - (i) fitted to a vehicle before 1 January 2001; and
 - (ii) that complies with "Specifications for Vehicle Immobiliser" published by the Department of Transport on 4 August 2000 and available from its Vehicle Safety Branch at 21 Murray Road South, Welshpool WA 6106;
- (g) a device known as the "GT2000 Gearlock Auto-armed Pinlock", manufactured by "Grip-Tech (Pty) Ltd", that

page 242 Version 00-j0-01 As at 24 Oct 2016

Standards and requirements for motor vehicles, trailers and combinations

Omnibuses, illuminated signs, immobilisers, compliance plates

Division 14

r. 389

is fitted to a vehicle in accordance with the manufacturer's instructions.

(3) If a vehicle is required under subregulation (2) to be fitted with a prescribed immobiliser at the time an application is made, the immobiliser must remain fitted to the vehicle after that time.

389. Compliance plates

If an ADR other than a third edition ADR applies to the design and construction of a vehicle, the vehicle must be fitted with a compliance plate.

As at 24 Oct 2016 Version 00-j0-01 page 243

Part 11 Standards and requirements for animal drawn vehicles and

bicycles

Division 1 Animal drawn vehicles

r. 390

Part 11 — Standards and requirements for animal drawn vehicles and bicycles

Division 1 — Animal drawn vehicles

390. Terms used

In this Division, unless the contrary intention appears — *animal drawn vehicle* means a vehicle built to be drawn, or being drawn, by an animal;

pole-type trailer means a conveyance built to be drawn, or being drawn, behind an animal that —

- (a) is attached to the animal by a pole, or an attachment fitted to a pole; and
- (b) is ordinarily used for transporting loads comprising logs, pipes, structural members or other long objects that can generally support themselves like beams between supports.

391. Light visibility

A reference in this Division to the visibility or showing of a light is a reference to its capacity to be seen under normal atmospheric conditions at night.

392. Compliance with standards and requirements

A person must not drive an animal drawn vehicle unless the vehicle complies with each regulation in this Division that applies to the vehicle.

Penalty: a fine of 4 PU. Modified penalty: 1 PU.

393. Front and rear lights

(1) A two-wheeled animal drawn vehicle at night must be equipped on opposite sides with 2 lamps capable of showing a bright

page 244 Version 00-j0-01 As at 24 Oct 2016

Part 11

white light to the front of the vehicle and a red light to the rear of the vehicle.

- (2) A four-wheeled animal drawn vehicle, or an animal drawn vehicle having more than 4 wheels, other than a pole-type trailer, on a road at night must be equipped
 - (a) with 2 lamps capable of showing a bright white light to the front of the vehicle located on opposite sides at the front of the vehicle, at a height of not more than 1.9 m from the ground; and
 - (b) with a lamp capable of showing a bright red light to the rear of the vehicle located at the rear, centre or right of the vehicle at a height of not more than 1.5 m from the ground.
- (3) A pole-type trailer on a road at night must be equipped
 - (a) with 2 lighted lamps capable of showing a bright white light visible to the front of the vehicle and located on opposite sides at the front of the vehicle at a height of not more than 1.9 m from the ground; and
 - (b) with a lamp capable of showing a bright red light to the rear of the vehicle located on the rear end of the pole of the trailer.

394. Rear reflectors

- (1) In addition to the rear light prescribed by regulation 393, there must be symmetrically fitted to each side of the rear of an animal drawn vehicle on a road at night a reflector, that
 - (a) is so located that it is not higher than 1.5 m from the ground; and
 - (b) is capable of projecting a red reflection of light from the lamp of any following vehicle.
- (2) Subregulation (1) does not apply to an animal drawn vehicle to which a reflector is affixed in accordance with regulation 396.

As at 24 Oct 2016 Version 00-j0-01 page 245

Part 11 Standards and requirements for animal drawn vehicles and

bicycles

Division 1 Animal drawn vehicles

r. 395

395. Front clearance lamps

(1) An animal drawn vehicle on a road at night that, together with its load is 2.2 m or more in width, must be equipped on each side of the front of the vehicle with a lamp capable of showing a white light only, to the front of the vehicle.

- (2) The lamps prescribed by subregulation (1) must be fitted, so that no part of the vehicle or its load on the side of the vehicle to which the lamp is fitted, projects more than 150 mm laterally from the centre of the lamp.
- (3) Subregulations (1) and (2) do not apply to an animal drawn vehicle, of which no part, including its load on either side, projects more than 150 mm laterally from the centre of a lighted lamp, fitted in accordance with regulation 393.
- (4) If an animal drawn vehicle on a road at night drawing a trailer that, together with its load, is 2.2 m or more in width, or that projects 150 mm or more on either side, beyond the width of the vehicle drawing it, then, in addition to any other requirement of these regulations relating to lights, a lamp, capable of showing a white light, only to the front, must be fitted to each side of the front of the trailer, in a manner so that no part of the trailer or its load, on the side to which the lamp is fitted, projects more than 150 mm laterally from the centre of the lamp.

396. Rear clearance lamps or reflectors

- (1) An animal drawn vehicle on a road at night that, together with its load is 2.2 m or more in width must have a lamp or reflector fitted to each side at the rear of the vehicle or, in the case of a vehicle and trailer, at the rear of the trailer.
- (2) The lamp or reflector must
 - (a) be so placed that it is not higher than 1.5 m from the ground and no part of the vehicle or its load or, in the case of a vehicle drawing a trailer, no part of the trailer, and no part of any load on either vehicle or trailer, on the side on which the lamp or reflector is fitted, projects

page 246 Version 00-j0-01 As at 24 Oct 2016

- more than 150 mm laterally from the centre of the lamp or reflector; and
- (b) be capable of showing a clear red light to the rear and no other light.

397. Requirements in regard to reflectors

A reflector required to be fitted to an animal drawn vehicle under regulations 394 and 396 must —

- have a diameter of not less than 32 mm and, if not circular, be of a size that a circle 32 mm in diameter might be described on its surface; and
- (b) give a red reflection that is clearly visible to the driver of a vehicle to which a headlamp complying with the provisions of Part 10 and applicable to motor vehicles is fitted when light from the headlamp is projected directly on to the reflector from a distance not exceeding 100 m; and
- if rectangular, be fitted in a vertical position; and (c)
- (d) be unobscured and in a clean condition.

398. Light on projecting load

- If the load of an animal drawn vehicle on a road at night projects more than 1.2 m beyond the rearmost portion of the vehicle, or if the load of a pole-type trailer projects beyond the rear end of the pole, a lamp capable of showing a clear red light must be fitted upon the extreme rear of the load.
- The light required by this regulation to be fitted is in addition to (2) the rear light required by regulation 393, and a person must not place the rear light required by regulation 393 upon the extreme end of the load.

page 247 As at 24 Oct 2016 Version 00-j0-01

Part 11 Standards and requirements for animal drawn vehicles and

bicycles

Division 1 Animal drawn vehicles

r. 399

399. Dimension requirements for animal drawn vehicles and their loads

- (1) An animal drawn vehicle together with its load must not exceed 12 m in length, 2.5 m in width or 4 m in height.
- (2) No part of an animal drawn vehicle or its load must project
 - (a) past the head of a horse or other animal drawing the vehicle; or
 - (b) more than 1.2 m backward of the body of a two-wheeled vehicle, or more than 1.2 m backward of the body, or the rear wheels, of a four-wheeled vehicle; or
 - (c) more than 300 mm from the outer extremity of the wheels or body of the vehicle.
- (3) Despite subregulations (1) and (2), a load not exceeding 8 m in length, may project more than 1.2 m to the rear of an animal drawn vehicle, if a red flag of not less than 300 mm squared, or a red metal disc, of not less than 225 mm in diameter, is carried at the extreme rear end of the load and the flag or disc is kept clearly visible to persons on the road, in the near vicinity of the vehicle.

400. Brakes

- (1) An efficient brake capable of stopping and holding an animal drawn vehicle must be fitted in some convenient part of the vehicle, but an animal drawn vehicle having 2 wheels and drawn by an animal attached to the vehicle by harness, that is suitable and sufficient to keep the animal attached to the vehicle, must be taken to be equipped with an efficient brake.
- (2) An animal drawn vehicle exceeding one tonne in mass must not have a nave brake.

page 248 Version 00-j0-01 As at 24 Oct 2016

Standards and requirements for animal drawn vehicles and

bicycles Bicycles

Division 2

Part 11

r. 401

Division 2 — Bicycles

401. Compliance with standards and requirements

(1) A person must not ride a bicycle on a road unless the bicycle complies with each regulation in this Division that applies to the bicycle.

Penalty: a fine of 4 PU.

Modified penalty: 1 PU.

(2) An alleged offender against subregulation (1) who is under 14 years of age must not be dealt with by way of an infringement notice and modified penalty.

402. Brakes

A bicycle must be capable of being braked by either or both of these means —

- (a) an effective foot brake operated by turning the pedals in the reverse direction;
- (b) an effective hand operated brake fitted to the rear wheel having the operating handle fixed in a position providing for convenient operation.

403. Bell

A bicycle must have a bell or other effective warning device fixed in a convenient position.

404. Handlebar

The handlebar of a bicycle must extend not less than 180 mm nor more than 330 mm on each side of the centre of the bicycle and the height of the uppermost point of the handlebar must not exceed the height of the uppermost part of the seat by more than 300 mm.

As at 24 Oct 2016 Version 00-j0-01 page 249

Part 11 Standards and requirements for animal drawn vehicles and

bicycles

Division 2 Bicycles

r. 405

405. Rake and angle of front forks

The horizontal distance between the axle of the front wheel of a bicycle and a line dropped vertically from the centre of the pivot head bearing on the front tube of the frame must not exceed 250 mm.

406. Dimension requirements for bicycles and their loads

The overall width of any equipment or load carried on a bicycle must not exceed 660 mm.

407. Child-carrying seats

Any child-carrying seat on a bicycle —

- (a) must be securely attached to the frame of the bicycle; and
- (b) must be soundly constructed without sharp edges or protrusions; and
- (c) must not be located on the handlebars; and
- (d) if attached in close proximity to a wheel must be fitted with a guard to prevent any part of the occupant of the seat from contacting any moving part of the bicycle; and
- (e) must be fitted with
 - (i) a footrest or other device to steady the occupant; and
 - (ii) a restraining device that cannot be easily or accidentally released by the occupant of the seat.

Part 12 — Tow trucks and towed vehicles

Division 1 — Standards and requirements in respect of tow trucks

408. Compliance with standards and requirements

- (1) A person must not use or drive a tow truck or operate a vehicle as a tow truck unless the vehicle licence for the tow truck or vehicle allows it to be used as a tow truck.
- (2) A person must not use or drive a tow truck or operate a vehicle as a tow truck unless the tow truck and the vehicle being towed comply with each regulation in this Division that applies to the tow truck or the vehicle being towed.

Penalty applicable to subregulations (1) and (2):

- (a) for a first offence, a fine of 2 PU;
- (b) for a second or subsequent offence, a fine of 4 PU.

409. General equipment

- (1) A tow truck must be fitted with dual wheels on the rear axle or axles on both the left and right sides of the vehicle.
- (2) A tow truck must have its steering wheel on the right side of the vehicle.
- (3) The driver's seat on a tow truck must be so constructed that no person can occupy any portion of the seat on the right hand side of the driver.
- (4) A tow truck must be equipped with suitable spacer bars and safety chains to enable the driver of the tow truck to exercise efficient control over the towed vehicle while it is being towed and the spacer bars must be so designed as to minimise any damage to the towed vehicle caused by the towing vehicle or its equipment.
- (5) A tow truck must be equipped with a fire extinguisher of a type and capacity approved by the CEO and maintained in an

As at 24 Oct 2016 Version 00-j0-01 page 251

Part 12 Tow trucks and towed vehicles

Division 1 Standards and requirements in respect of tow trucks

r. 410

- effective condition and installed in a position where it is readily available for use.
- (6) A tow truck must be equipped with a broom and other equipment that is necessary for the removal of any broken glass, debris, oil or other matter deposited on the roadway as a result of an accident or breakdown.
- (7) A tow truck must have clearly marked on a conspicuous part of the right side of the vehicle, in letters at least 50 mm high and 25 mm wide
 - (a) the name and address of the owner of the vehicle; and
 - (b) the vehicle's unloaded mass and GVM; and
 - (c) the vehicle's classification under regulation 414.

410. Lights and warning devices

- (1) A tow truck must be equipped with
 - (a) a flashing amber light for use in circumstances mentioned in the *Road Traffic Code 2000* and not otherwise; and
 - (b) a suitable adjustable white light mounted so that at night it is capable of effectively illuminating the area in which the coupling of the tow truck to any vehicle to be lifted or towed is to be effected, in addition to the vehicle lights and reflectors required under these regulations with respect to motor vehicles generally.
- (2) A tow truck must have equipment which can be placed on the towed vehicle and connected electrically to the towing vehicle of a kind that enables the requirements of these regulations relating to lights to be observed by both vehicles whilst a vehicle is being towed.
- (3) A tow truck must be equipped with at least 3 portable warning devices complying with the Standard Specification for warning signs set out in AS 3790-1992 *Portable warning triangles for motor vehicles* and maintained in good order.

page 252 Version 00-j0-01 As at 24 Oct 2016

411. Dimension requirements for tow trucks and their loads

The maximum overall length of a tow truck and the vehicle it is towing may exceed 16.8 m if —

- signs bearing the word "Overlength" in black lettering, 200 mm high on a vellow background are affixed to the front and rear of the combination of vehicles; and
- if the towing takes place at night, the inscriptions on (b) those signs are of reflective material.

412. **Cranes**

- (1) The design, construction and marking of the crane fitted to a tow truck, its attachments and supporting structure must be generally in accordance with the requirements of AS 1418 Cranes (including hoists and winches) as amended from time to time.
- A crane must be located and mounted on a tow truck in the (2) manner generally or specifically directed by the CEO and must comply with the stability requirements of the standard specified in subregulation (1).
- (3) A tow truck crane must be provided with adequate means for supporting the load in its raised position whilst under tow.
- (4) A tow truck does not comply with this regulation unless
 - a certificate has been issued by the CEO certifying that the design of the crane is in accordance with the standard specified in subregulation (1); and
 - the crane has satisfactorily passed working and stability (b) tests.

413. **Crane operators**

A person must not operate a power operated crane on a tow truck if —

the person is required under the Occupational Safety and (a) Health Regulations 1996 to hold a high risk work

As at 24 Oct 2016 Version 00-i0-01 page 253

licence as defined in regulation 6.1 of those regulations to operate the crane; and

(b) the person does not hold the relevant licence.

Penalty:

- (a) for a first offence, a fine of 2 PU;
- (b) for a second or subsequent offence, a fine of 4 PU.

414. Classification and limitation

(1) In this regulation —

load capacity, in relation to a vehicle, means the difference between its GVM and its unloaded mass.

(2) Tow trucks are to be classified in accordance with these specifications —

Class 1 —

Tow trucks having a load capacity of not less than 1 270 kg and fitted with a crane having a safe working load of not less than 1 045 kg.

Class 2 —

Tow trucks having a load capacity of not less than 3 040 kg and fitted with a crane having a safe working load of not less than 2 540 kg.

Class 3 —

Tow trucks having a load capacity of not less than 6 125 kg and fitted with a crane having a safe working load of not less than 5 080 kg.

(3) A tow truck is limited to the lifting, carrying, towing or salvaging of vehicles having a GVM appropriate to the load capacity of the tow truck, and must not be operated so as to exceed these limits —

page 254 Version 00-j0-01 As at 24 Oct 2016

Class of tow truck	GVM of vehicle
1	2 030 kg
2	5 080 kg

415. Lifting requirements

- (1) The GVM of any vehicle being lifted must not be more than the GVM of the tow truck.
- (2) The mass supported by the crane of a tow truck must not be more than the safe working load of that crane.
- (3) When a vehicle has been partially but not fully lifted for towing by a tow truck, it must be supported by means other than the hoist rope or chain of the crane and some of the mass must be taken on at least 2 wheels or a single axle of the towed vehicle before the tow truck is put in motion.
- (4) When a vehicle has been fully lifted for towing by a tow truck, it must be wholly supported on the carrying area of the tow truck, or on a trailer approved by the CEO for that purpose, and adequately secured before the tow truck is put in motion.
- (5) A towed vehicle must not be supported by the hoist rope or chain of a crane whilst the tow truck is in motion.
- (6) Despite subregulation (4), a tow truck must not be used to lift and carry a vehicle which is so damaged that it cannot be safely towed on any 2 wheels of a single axle unless that tow truck has been approved by the CEO for the purpose.

416. Tow truck brakes

The service brakes of a tow truck must be maintained in an efficient condition at all times and the reading as measured with a Tapley Brake Meter must be at least 60% when tested at its unloaded mass.

As at 24 Oct 2016 Version 00-j0-01 page 255

Division 2 Authority to tow

r. 417

417. Brakes of towed vehicle

- (1) In the case of a Class 3 tow truck towing a vehicle of which the driver of the tow truck has control of the braking system, and the brakes can be used, there is no limitation on the mass of the towed vehicle.
- (2) If a Class 3 tow truck is required to tow a vehicle which is damaged so as to prevent coupling of the braking system to the tow truck, the brakes may be operated from the driving position of the towed vehicle.
- (3) If a vehicle is so damaged as to prevent the braking system from being used, a police officer may authorise the vehicle to be towed, by a tow truck of the appropriate class, to the nearest place of safety.
- (4) A person must not alter the setting of the brake (slack) adjusters of a vehicle fitted with maxi-spring emergency/parking brakes for the purpose of towing the vehicle.

Penalty for an offence under this subregulation:

- (a) for a first offence, a fine of 2 PU;
- (b) for a second or subsequent offence, a fine of 4 PU.

Division 2 — Authority to tow

418. Towing articulated vehicles

- (1) In this regulation
 - articulated vehicle has the meaning given in the Road Traffic Code 2000 regulation 3(1).
- (2) A Class 3 tow truck may, with the permission of a police officer or the Commissioner of Main Roads, tow a disabled articulated vehicle to a place where it will not constitute a hazard to traffic or to any person if, in the opinion of that police officer or the Commissioner, it would not be safe to uncouple the vehicle to tow part only of the vehicle.

page 256 Version 00-j0-01 As at 24 Oct 2016

- A police officer who, under subregulation (2), authorises the (3) towing of an articulated vehicle
 - may impose conditions about the towing including conditions relating to the route to be taken or the speed at which the vehicle is to be towed; and
 - (b) unless the police officer intends to be present throughout the towing operation, must give the driver of the tow truck written authorisation containing these particulars
 - the tow truck's number plate details; (i)
 - the identifying particulars of the articulated (ii) vehicle to be towed;
 - (iii) the place from where the articulated vehicle is to be moved:
 - (iv) the place to where the articulated vehicle is to be moved:
 - (v) the date, time, and period during which, towing is authorised;
 - the conditions to be observed whilst towing. (vi)
- Each driver of a tow truck that is the subject of a written (4) authorisation under subregulation (3)(b) must comply with each condition set out in the authorisation.

Penalty:

- for a first offence, a fine of 2 PU; (a)
- for a second or subsequent offence, a fine of 4 PU. (b)
- Each driver of a tow truck that is the subject of a written (5) authorisation under subregulation (3)(b) must ensure that the authorisation is kept in the tow truck.

Penalty:

- for a first offence, a fine of 2 PU; (a)
- for a second or subsequent offence, a fine of 4 PU. (b)

As at 24 Oct 2016 Version 00-j0-01 page 257 Authority to tow

(6) Each driver of a tow truck that is the subject of a written authorisation under subregulation (3)(b) must produce the authorisation to a police officer if required by that officer to do so.

Penalty for an offence under this subregulation:

- (a) for a first offence, a fine of 2 PU;
- (b) for a second or subsequent offence, a fine of 4 PU.

419. Tow truck driver's statement

- (1) Subject to regulation 420, the driver of a tow truck must not tow or salvage any vehicle from the scene of an accident until the driver has completed in duplicate a statement containing these particulars
 - (a) the name and address of the person licensed to operate the tow truck;
 - (b) the name and address of the tow truck's driver;
 - (c) the tow truck's number plate details;
 - (d) the name and address of the owner of the vehicle to be towed or salvaged, if that is known;
 - (e) if the removal of the vehicle to be towed or salvaged is authorised by a police officer, the police officer's name and number assigned for official purposes;
 - (f) otherwise, the name and address of the person authorising the vehicle to be towed or salvaged;
 - (g) the make and number plate details of the vehicle to be towed or salvaged;
 - (h) the place from where the vehicle is to be moved;
 - (i) the place to where the vehicle is to be moved;
 - (j) the date and time at which the authority to tow or salvage is signed,

page 258 Version 00-j0-01 As at 24 Oct 2016

- and has signed, and obtained the signature of the person authorising the tow or salvage to, both copies of that statement when so completed.
- (2) If the removal of the vehicle to be towed or salvaged is authorised by a police officer, the police officer must sign the statement under subregulation (1) for the vehicle to be towed or salvaged.
- The driver of a tow truck must not tow or salvage a vehicle (3) unless the original of the signed completed statement under subregulation (1) has been given to the person authorising the tow or salvage.

Penalty:

- for a first offence, a fine of 2 PU; (a)
- for a second or subsequent offence, a fine of 4 PU. (b)
- (4) The driver of a tow truck must give a copy of a signed completed statement under subregulation (1) to a responsible person for the vehicle.

Penalty:

- for a first offence, a fine of 2 PU; (a)
- for a second or subsequent offence, a fine of 4 PU. (b)
- A responsible person for a tow truck must ensure that each copy (5) of a signed completed statement under subregulation (1) is kept for a period of 12 months.

Penalty:

- for a first offence, a fine of 2 PU; (a)
- (b) for a second or subsequent offence, a fine of 4 PU.
- Each driver of a tow truck that is the subject of a statement (6) under subregulation (1) must produce a copy of the statement to a police officer if required by that officer to do so.

Penalty for an offence under this subregulation:

for a first offence, a fine of 2 PU; (a)

page 259 As at 24 Oct 2016 Version 00-j0-01

for a second or subsequent offence, a fine of 4 PU.

420. Commissioner of Main Roads may authorise tow

- Despite regulation 419, the driver of a tow truck may tow or (1) attempt to tow away a vehicle from the scene of an accident or breakdown, or from the place of the vehicle's abandonment, if that particular tow has first been authorised orally by the Commissioner of Main Roads on behalf of the driver, owner or person in charge of the vehicle.
- (2) The Commissioner of Main Roads may only give oral authorisation to tow a vehicle if the tow involves removing the vehicle to the nearest place of safety from the scene of the accident or breakdown, or from the place of the vehicle's abandonment, and to do so will, in the opinion of the Commissioner, prevent or reduce an obstruction or a danger to the safety of persons or property.
- (3) If an oral authorisation has given rise to the towing of a vehicle, the driver of the tow truck involved must complete in duplicate the statement of particulars described in regulation 419 (with the appropriate modifications) within 24 hours of the completing of the towing job.
- (4) The driver of a tow truck, who is required to complete a statement under subregulation (3), must deliver the original of the completed statement to the person authorising the tow, or that person's representative.
- (5) The driver of a tow truck, who is required to complete a statement under subregulation (3), must give the duplicate of the signed completed statement to a responsible person for the vehicle.
- The responsible person given a duplicate of a statement under (6) subregulation (5) must retain the statement for a period of 12 months.

Penalty for an offence under subregulation (3), (4), (5) or (6):

for a first offence, a fine of 2 PU; (a)

As at 24 Oct 2016 page 260 Version 00-j0-01

for a second or subsequent offence, a fine of 4 PU.

421. Extent of authority to tow or salvage

An authority obtained by a driver of a tow truck under this Division to tow or salvage a vehicle —

- does not commit a police officer, or the Commissioner, to any personal liability, cost or charge;
- is evidence only of the giving of an authority for the (b) removal of the vehicle and in respect of salvage and storage connected therewith, but not for the carrying out of any repair or for any other purpose.

422. Offences about towing

(1) A person must not cause or induce by any trick, pretence, force, threat or persistent soliciting, or unfair means, another person to sign an authority to lift, salvage, carry or tow any vehicle involved in an accident.

Penalty:

- for a first offence, a fine of 2 PU: (a)
- (b) for a second or subsequent offence, a fine of 4 PU.
- (2) A person must not intimidate by threat or force the driver of a tow truck from lifting, salvaging, carrying or towing a vehicle if that driver is acting in accordance with the provisions of this Division.

Penalty:

- for a first offence, a fine of 2 PU; (a)
- for a second or subsequent offence, a fine of 4 PU.
- (3) A person must not, without reasonable excuse, refuse or neglect to deliver up a vehicle or any article of value in a vehicle when requested by the owner, if the charges in respect of the carrying, salvaging, towing or storage of that vehicle have been tendered by the owner to that person.

Penalty for an offence under this subregulation:

As at 24 Oct 2016 page 261 Version 00-j0-01

Part 12 Tow trucks and towed vehicles

Division 2 Authority to tow

r. 422

- (a) for a first offence, a fine of 2 PU;
- (b) for a second or subsequent offence, a fine of 4 PU.

Part 13 — Towed agricultural implements

Division 1 — Preliminary

423. Terms used

(1) In this Part, unless the contrary intention appears —

on a road includes partly on a road but does not include on a road when an agricultural implement is being towed from gate to gate in accordance with regulation 425;

tow includes haul;

towed vehicle means a vehicle that is being towed by a towing vehicle:

towing vehicle means a motor vehicle that is towing an agricultural implement or 2 or more vehicles that include an agricultural implement;

used, in relation to a vehicle or a combination, includes being driven, or towed, and being left stationary.

- Nothing in this Part affects the application of these regulations (2) or any other written law to a towing vehicle, a pilot vehicle or an escort vehicle.
- (3) When there is an inconsistency between a provision of this Part and any other provision of these regulations, the provision in this Part prevails to the extent of that inconsistency.

424. Compliance with standards and requirements

A person must not drive a towing vehicle on a road unless the towing vehicle and the towed vehicle comply with each regulation in this Part that applies to the towing vehicle or the towed vehicle.

Penalty: a fine of 8 PU.

425. Gate to gate towing

In this regulation — (1)

As at 24 Oct 2016 Version 00-j0-01 page 263

Part 13 Towed agricultural implements

Division 2 Standards and requirements in respect of towing and towed

agricultural implements

r. 426

gate to gate means 2 gates facing each other, one on each side of a road, where the distance between the 2 centrelines, drawn at right angles to the road, of each gate is 20 m or less.

- (2) While an agricultural implement is being towed from gate to gate in accordance with this regulation the agricultural implement is not subject to any other regulation that would otherwise apply to it under a road law.
- Despite any other provision in this Part, a person may tow an agricultural implement or an agricultural combination from gate to gate —
 - (a) if the Commissioner of Main Roads has given approval to cross, during the tow, any road that is the Commissioner's responsibility; and
 - if the traffic management plan entitled "Traffic (b) Management Requirements — Towed Agricultural Implements Crossings Ref Number 07/2071 D07#103477" has been approved by the Commissioner of Main Roads and published in the Gazette.
- A person is not towing an agricultural implement or an (4) agricultural combination from gate to gate in accordance with this regulation if the towing is carried out in a manner contrary to the approved management plan.
- (5) Approval under subregulation (3)(a) must be sought and obtained in writing.
- A person may tow an agricultural implement or an agricultural (6) combination from gate to gate in accordance with this regulation during the daytime or at night.

Division 2 — Standards and requirements in respect of towing and towed agricultural implements

426. Lighting equipment generally

In this regulation — (1)

Version 00-j0-01 As at 24 Oct 2016 page 264

lighting equipment means lights, reflectors and ancillary equipment.

- (2) If a towed vehicle is being towed on a road at night there must be fitted to the towed vehicle, and connected electrically to the towing vehicle, lighting equipment which complies with
 - if the towed vehicle is a trailer
 - Part 10 Division 8; or
 - (ii) this Division;

or

- (b) if the towed vehicle is not a trailer — this Division.
- If the lighting equipment mentioned in subregulation (2) is fitted by means of a light board, that light board —
 - (a) must be securely installed; and
 - (b) may —
 - (i) be installed with straps; and
 - (ii) incorporate a wiring harness connected to a suitable connector on the towing vehicle.

427. Positioning of lights and reflectors

All lights and reflectors required by this Division —

- subject to paragraph (b), must be fitted not less than 400 mm and not more than 1.5 m above ground level; and
- if there is no suitable structure not more than 1.5 m (b) above ground level to which those lights and reflectors can be fitted, may be fitted higher than, but as near as possible to 1.5 m above ground level; and
- must be fitted symmetrically, to each side of the rear of (c) the towed vehicle, and
 - wherever possible, horizontally and inwards in the sequence stop light, reflector, rear light and signalling light; or

Part 13 Towed agricultural implements

Division 2 Standards and requirements in respect of towing and towed agricultural implements

r. 428

if it is not possible to fit those lights and reflectors in accordance with subparagraph (i), be fitted vertically, in the sequence mentioned with the stop light on the top and the signalling light on the bottom;

and

- (d) must have the outer edge of their reflective or illuminated area not more than 400 mm from each of the lateral extremities of the towed vehicle; and
- must diffuse or direct their emitted or reflected light so (e) as not to cause glare adversely affecting the vision of a person.

428. Stop lights

- (1) There must be fitted to each towed vehicle towed on a road 2 stop lights —
 - (a) each of which, when lighted, displays a red light clearly visible in sunlight at all distances up to 60 m to the rear of the towed vehicle; and
 - each of which is lighted when the foot brake of the (b) towing vehicle is applied.
- (2) Subregulation (1) does not apply if the combination of which the towed vehicle is a part is fitted with a flashing amber light in accordance with regulation 433 and that light is operating whenever the combination is being moved on a road.

429. Reflectors

(1) If an agricultural implement is towed or left stationary on a road at night the driver of the towing vehicle or the person who left the implement stationary must ensure that the towed implement, or in the case of an agricultural combination consisting of more than one towed vehicle, the rear vehicle of that combination, is fitted with 2 reflectors —

As at 24 Oct 2016 page 266 Version 00-j0-01

- each of which, at night, emits a red reflection of the light (a) projected on to that reflector by a headlight complying with Part 10 Division 8 Subdivision 2 so as to be visible clearly, at a distance of 100 m, to the driver of the vehicle from which that light is projected; and
- each of which consists of (b)
 - a reflective tape with an area of not less than 25 sq cm and a width of not less than 25 mm; or
 - a reflecting lens of not less than 25 mm in (ii) diameter fitted to a rear light.

Penalty: a fine of 8 PU.

- In addition to the reflectors required under subregulation (1) (2) there may be fitted to a towed vehicle a third reflector which
 - complies with the requirements of subregulation (1)(b); (a) and
 - occupies a central position between the signalling lights (b) mentioned in regulation 431.

430. Rear lights

If an agricultural implement is towed on a road at night, there must be fitted to that implement, or, in the case of an agricultural combination consisting of more than one towed vehicle, the rear vehicle of that combination, 2 rear lights —

- each of which is of a power not exceeding 7 W; and
- (b) each of which, when lighted, displays a red light clearly visible at night at all distances up to 200 m to the rear of the towed vehicle.

431. Signalling lights

If an agricultural implement is towed on a road at night, there must be fitted to that implement, or, in the case of an agricultural combination consisting of more than one towed vehicle, the rear vehicle of that combination, 2 signalling lights —

As at 24 Oct 2016 page 267 Version 00-j0-01

Part 13 Towed agricultural implements

Division 2 Standards and requirements in respect of towing and towed

agricultural implements

r. 432

- (a) each of which, when lighted, displays an amber light clearly visible in sunlight at all distances up to 60 m to the rear of the towed vehicle; and
- (b) which are readily operated by the driver of the towing vehicle from the proper driving position; and
- (c) the operation of which is indicated by means of a tell-tale indicator that is visible and audible to the driver of the towing vehicle; and
- (d) the switching on of each of which is followed by the display of its light within a maximum period of one second and by the regular flashing of its light thereafter at a rate of not less than 60 times or more than 120 times, per minute; and
- (e) each of which flashes in phase with its counterpart on the same side of the towing vehicle and is operated by the same control switch; and
- (f) which are capable of operating as flashing warning lights.

432. Clearance lights

- (1) In this regulation
 - *clearance light* means a light which, when lighted, gives an indication of the width of the towed vehicle from the front and from the rear of that vehicle.
- (2) If an agricultural implement with a width exceeding 2.5 m is towed on a road at night, a clearance light must be fitted to each side of that implement.

433. Flashing amber light

- (1) For the purposes of this Division, a flashing amber light, when switched on
 - (a) must not be a strobe light; and
 - (b) must emit a rotating, flashing, yellow (or another colour or colours approved by the CEO) coloured light; and

page 268 Version 00-j0-01 As at 24 Oct 2016

- (c) must flash between 120 and 200 times a minute; and
- (d) must be clearly visible at a distance of 500 m in all directions or be supplemented by one or more additional warning lights so that the light emanating from at least one of them is clearly visible at a distance of 500 m in any direction.
- (2) For the purposes of this Division, a flashing amber light that is not a strobe light, when switched on, must have a power of at least 55W.

434. Safety of components and attachments

- (1) Every component of a towed vehicle being towed on a road must be maintained in a condition that is unlikely to render the use of that towed vehicle unsafe.
- (2) Any folded arm, mechanism or structure which
 - (a) forms part of a towed vehicle; and
 - (b) is capable of moving so as to increase any of the dimensions of the towed vehicle,

must be prevented from moving in that manner by chains, pins or some other mechanical locking system.

(3) Any component or hopper, bin or other attachment of, or to, a towed vehicle which is capable of becoming loose or detached from that towed vehicle must be secured to prevent it from becoming loose or detached.

435. Safety chains

- (1) Each agricultural implement being towed on a road must be connected to the towing vehicle or, in the case of an agricultural combination consisting of more than one towed vehicle, to the vehicle in front of it, not only by a coupling but also by
 - (a) safety chains that conform with and are fitted in accordance with subregulations (3) and (4); or

As at 24 Oct 2016 Version 00-j0-01 page 269

Part 13 Towed agricultural implements

Division 2 Standards and requirements in respect of towing and towed agricultural implements

r. 435

- (b) a safe locking device that conforms with subregulation (2).
- (2) The safe locking device mentioned in subregulation (1) must consist of a spring clip, split pin or similar device which is designed to mechanically capture the coupling to prevent the accidental disconnection of the coupling.
- (3) Safety chains mentioned in subregulation (1) must
 - (a) consist of 2 chains; and
 - (b) be capable of keeping the agricultural implement in tow in the event of the failure or accidental disconnection of the coupling between that implement and the towing vehicle or the vehicle in front of that implement, as the case requires; and
 - (c) be fitted to the frame or other substantial portion of the agricultural implement and to a substantial portion of the towing vehicle or the vehicle in front of that implement, as the case requires; and
 - (d) not be liable to accidental disconnection; and
 - (e) permit all normal angular movements of the coupling mentioned in paragraph (b) without unnecessary slack in the chains mentioned in paragraph (a).
- (4) The chains mentioned in subregulation (3)(a) must
 - (a) be as short as practicable; and
 - (b) be fitted in a crossed over position so as to prevent the forward end of the drawbar of the towed vehicle from striking the ground in the event of accidental disconnection of the coupling mentioned in subregulation (3)(b); and
 - (c) have their forward ends fitted to the towing vehicle or another towed vehicle, as the case requires, as close to the pivot of the coupling mentioned in subregulation (3)(b) as practicable; and

page 270 Version 00-j0-01 As at 24 Oct 2016

- (d) each have links with the constituent metal thereof having a minimum diameter of 10 mm; and
- (e) each be attached to each end by a ring or shackle which is made of steel with a minimum diameter of 10 mm.

436. Portable warning signs

All agricultural combinations must carry and use portable warning signs in accordance with the *Road Traffic Code 2000* regulation 191 as though *heavy vehicle* in that regulation included an agricultural combination.

437. Towed mass ratios

The mass of a towed vehicle being towed on a road by a towing vehicle other than an agricultural machine must not exceed twice the unloaded mass of the towing vehicle.

438. Lighting for night towing

- (1) An agricultural combination must not be used on a road at night if it exceeds 3.5 m in width or 25 m in length.
- (2) An agricultural combination, other than a combination mentioned in subregulation (1), may be used on a road at night if it
 - (a) is fitted with a flashing amber light in accordance with regulation 433 and that light is operating whenever the combination is being moved on a road; and
 - (b) complies with regulations 429, 430, 431 and 432.

439. Brakes

- (1) An agricultural combination being used on a road must be capable of stopping from whichever of these speeds that is the lower speed, within a distance not exceeding 15 m
 - (a) a speed of 30 km/h; or
 - (b) the maximum speed of which it is capable.

As at 24 Oct 2016 Version 00-j0-01 page 271

Part 13 Towed agricultural implements

Division 2 Standards and requirements in respect of towing and towed

agricultural implements

r. 440

(2) Any braking system on a towed vehicle which is capable of being connected to the towing vehicle must be connected to that vehicle while it and the towed vehicle are in motion on a road.

440. **Headlights**

An agricultural vehicle, or the front vehicle in an agricultural combination, must have its low-beam headlights on while travelling in the daytime, unless it is not required under these regulations to have headlights.

441. **Mirrors**

Unless a flashing amber light is fitted to an agricultural combination in accordance with regulation 433 and is operated whenever the combination is being moved on a road a towing vehicle must be equipped with mirrors which enable the driver to see vehicles approaching from the rear.

442. Warning flags

An agricultural combination that exceeds 2.5 m in width must not be used on a road unless warning flags, made of high visibility yellow or orange material and of at least 450 mm square in size are attached to each lateral extremity of the combination.

443. Certain vehicles may be equipped with flashing amber light

If a towing vehicle, a pilot vehicle or an escort vehicle is fitted with a flashing amber light in accordance with regulation 433 the light is not to be operated unless —

- the towing vehicle is towing, on a road
 - a towed vehicle at night; or (i)
 - a towed vehicle exceeding 2.5 m in width and (ii) 25 m in length; or
 - (iii) a towed vehicle the shape and dimensions of which obscure the driver's rearward view;

or

page 272 Version 00-j0-01 As at 24 Oct 2016

- (b) the pilot motor vehicle is piloting an agricultural combination which is being used on a road; or
- (c) the escort motor vehicle is escorting an agricultural combination which is being used on a road.

444. Warning signs for oversize agricultural combinations

- (1) An agricultural combination which exceeds 3.5 m in width or 25 m in length must not be used on a road unless
 - warning signs displaying the word "OVERSIZE" are affixed to the front of the towing vehicle and the rear of the towed vehicle or, in the case of a combination consisting of more than one towed vehicle, the rear towed vehicle; and
 - (b) it is preceded, at a distance of not more than 500 m or less than 300 m, by a pilot vehicle and followed, at a distance of not more than 300 m or less than 200 m, by a pilot vehicle.
- (2) Warning signs mentioned in subregulation (1) and warning signs on pilot vehicles must
 - subject to subregulation (3), be made of a rigid material; (a) and
 - have in black lettering on a yellow reflective background (b) in upper case and at least —
 - 200 mm high with a brush stroke at least 28 mm wide for the word "OVERSIZE"; and
 - 100 mm high with a brush stroke at least 15 mm (ii) wide for the words "LOAD AHEAD";

and

- be of these dimensions (c)
 - 1 200 mm long and 450 mm wide in the case of a (i) single line of lettering;
 - (ii) 1 200 mm long and 600 mm wide in the case of a double line of lettering.

page 273 As at 24 Oct 2016 Version 00-j0-01

Part 13 Towed agricultural implements

Division 2 Standards and requirements in respect of towing and towed

agricultural implements

r. 445

- (3) If a rigid sign cannot adequately be mounted on the rear of a towed vehicle a flexible sign, not being made of paper or cloth, which otherwise complies with subregulation (2) may be used on that vehicle.
- (4) A pilot vehicle may carry a load or tow a trailer or an agricultural implement as long as the vehicle, together with its load, if any
 - (a) has a loaded mass that does not exceed 4.5 t; and
 - (b) together with the trailer or implement, if any, does not exceed 25 m in length or 2.5 m in width.
- (5) Despite subregulation (1)(b), a pilot vehicle to the rear of the combination is not required for a combination which exceeds 3.5 m in width or 25 m in length if the combination is fitted with a flashing amber light in accordance with regulation 433 and that light is operating whenever the combination is being moved on a road.

445. Communication devices

- (1) An oversize agricultural combination and any accompanying pilot vehicle or escort vehicle must each have an electronic device that allows the drivers to communicate effectively with each other.
- (2) Subregulation (1) does not apply if
 - (a) the combination includes an oversize agricultural machine; or
 - (b) the escort vehicle (if there is one) is a police vehicle.

446. Vehicles other than agricultural implements

- (1) A vehicle, other than an agricultural implement, that
 - (a) is a heavy vehicle; or
 - (b) exceeds 2.5 m in width,

must not be towed in an agricultural combination.

page 274 Version 00-j0-01 As at 24 Oct 2016

Towed agricultural implements

Part 13

Standards and requirements in respect of towing and towed agricultural implements **Division 2**

r. 446

- Subject to subregulation (3), if a motor vehicle or pig trailer is (2) being towed in an agricultural combination, the motor vehicle or pig trailer must be the rearmost vehicle in the agricultural combination.
- A motor vehicle or pig trailer must not be towed in an (3) agricultural combination if the towing apparatus of another vehicle in the agricultural combination does not have the towing capacity to tow the motor vehicle or pig trailer.
- A vehicle, other than an agricultural implement, that is being (4) towed in an agricultural combination must be attached to the vehicle in front of it by
 - a coupling which complies with these regulations; or (a)
 - (b) if the towed vehicle is a motor vehicle — a towing apparatus of a kind approved by the CEO.

page 275 As at 24 Oct 2016 Version 00-j0-01

Part 13 Towed agricultural implements

Division 3 Other obligations in relation to towing and towed agricultural

implements

r. 447

Division 3 — Other obligations in relation to towing and towed agricultural implements

447. Speed restrictions

- (1) Subject to subregulation (2), an agricultural combination must not travel at a speed exceeding 20 km/h below the local speed limit or, where the local speed limit is 80 km/h or more, 80 km/h.
- (2) If a motor vehicle is being towed in an agricultural combination, the agricultural combination must not travel at a speed exceeding 20 km/h below the local speed limit or, where the local speed limit is 70 km/h or more, 50 km/h.

448. Movements of agricultural combinations in metropolitan region, during peak hours, on freeways

- (1) An agricultural combination with a width not exceeding 2.5 m and a length not exceeding 25 m must not be used on a road within the metropolitan region during peak hours.
- (2) An agricultural combination with a width exceeding 2.5 m or a length exceeding 25 m must not be used on a road within the metropolitan region without the approval of the Commissioner of Main Roads.
- (3) An agricultural combination must not be used on a road or portion of a road that is designated as a freeway by signs erected on or adjacent to the road on a freeway.

449. Parking of agricultural combinations on a carriageway

(1) In this regulation —

built-up area means the territory contiguous to and including any road —

(a) on which there is provision for lighting by means of street lights; or

page 276 Version 00-j0-01 As at 24 Oct 2016

- (b) which is built-up with structures devoted to business, industry or dwelling houses at intervals of less than 500 m; or
- beyond a sign indicating "BUILT-UP AREA" erected at (c) the roadside to face drivers approaching a development consisting of dwelling houses, business or industrial structures.
- (2) An agricultural combination, or any component of an agricultural combination, that exceeds 2.5 m in width must not be parked on a carriageway —
 - (a) in a built-up area; or
 - outside a built-up area, except in a truck bay or other (b) area set aside for the parking of vehicles.

450. Convoys

- No more than 2 agricultural combinations may be moved in a (1) convoy.
- (2) Regulation 444(1)(b) does not apply to an agricultural combination if the combination is moved in a convoy with another agricultural combination as long as the convoy is preceded by a pilot vehicle and followed by a pilot vehicle each of which is fitted with an amber flashing light in accordance with regulation 433 which is operating whenever the convoy is being moved on a road.

451. Limit on number of towed vehicles

- (1) The maximum number of agricultural implements that may be towed in an agricultural combination is
 - if no other vehicles are being towed in the agricultural (a) combination — 3 agricultural implements; or
 - if one other vehicle is being towed in the agricultural (b) combination — 2 agricultural implements.

page 277 As at 24 Oct 2016 Version 00-j0-01

Part 13 Towed agricultural implements

Division 3 Other obligations in relation to towing and towed agricultural

implements

r. 452

Only one vehicle that is not an agricultural implement may be (2) towed in an agricultural combination.

452. Permission for movement of excessively high agricultural combinations

- If an agricultural combination exceeds 4.3 m in height or may (1) come into contact with an electricity supply line while being used on a road it must not be used on that road unless written permission has been obtained from each relevant body established by the *Electricity Corporations Act* 2005 section 4(1).
- A written permission may be made subject to compliance with (2) specified requirements including a requirement that the combination be escorted by a police officer while being used.
- (3) A written permission has effect for 12 months from the day it is obtained.

453. Permits for movement of excessively wide or long agricultural combinations

- (1) If an agricultural combination exceeds 7.5 m in width or 30 m in length it must not be used on a road unless a permit issued under this regulation is in effect in relation to the combination and there is compliance with each condition imposed on the permit.
- (2) A permit issued under this regulation must be in a form approved by the Commissioner of Police and may be issued by
 - a police officer; or (a)
 - a person employed under the Public Sector Management (b) Act 1994 by the Commissioner of Police in the Police Service and authorised for that purpose (*Police Service* employee).
- (3) On an application for a permit a police officer or Police Service employee must issue the permit unless that person is of the opinion that the use of the combination on a road forming the

page 278 As at 24 Oct 2016 Version 00-j0-01

- whole or any part of the route to be followed by that combination would endanger safety.
- (4) A permit may be subject to specified conditions that the person issuing the permit considers necessary to ensure the combination is moved safely, including
 - any speed limit to be observed while moving the (a) combination; and
 - the route to be followed by the combination; and (b)
 - (c) the times during which the combination may be used on a road; and
 - whether the combination must be accompanied by a (d) police escort when being used on a road.
- A permit has effect for 12 months from the day it issued. (5)

454. Permits in relation to movements of agricultural combinations

- If the CEO is satisfied that it is appropriate to do so in respect of (1) a proposed movement of an agricultural combination, the CEO may issue a permit that authorises the combination to be moved on a road in a way that would not be in accordance with a regulation in Division 2 specified in the permit other than regulation 434 or 435.
- (2) A permit must be in a form approved by the CEO.
- (3) A permit is subject to
 - the condition that it must be carried by the driver of the towing vehicle while the combination is being moved under the authority of the permit; and
 - any conditions that the CEO considers necessary to (b) ensure the combination is moved safely that are specified in the permit.
- Without limiting subregulation (3)(b), the conditions that may (4) be specified under that paragraph include —

page 279 As at 24 Oct 2016 Version 00-i0-01

Part 13 Towed agricultural implements

Division 3 Other obligations in relation to towing and towed agricultural

implements

r. 454

- (a) any speed limit to be observed by the person driving the towing vehicle; and
- (b) the route to be followed by the combination; and
- (c) the times during which the combination may be moved on a road; and
- (d) whether the combination must be accompanied by a police escort when being moved on a road.
- (5) If a condition to which a permit issued under this regulation is subject is not complied with, the permit ceases to have effect.
- (6) A permit issued under this regulation may be obtained without payment of a fee and is valid for the period specified in the permit.

page 280 Version 00-j0-01 As at 24 Oct 2016

Part 14 — Minister's declarations and **CEO's exemptions**

Division 1 — Preliminary

455. Terms used

In this Part —

application means an application for —

- the making, variation or revocation of a declaration; or
- (b) the grant, variation or cancellation of a CEO exemption, as is relevant to the case;

CEO exemption means an exemption granted by the CEO under regulation 462(1);

declaration means a declaration of the Minister under regulation 457(1);

specified means specified in a CEO exemption or a declaration, as is relevant to the case.

Division 2 — Minister's declarations

456. Instigating action as to Ministerial declarations

- (1) A declaration may be given on the volition of the Minister or on an application.
- (2) A declaration may be varied or revoked on the volition of the Minister or on the application of a person to whom the declaration applies or a person who has sufficient interest in the vehicle to which the declaration applies.

457. Minister's declarations that specified regulations do not apply to specified persons or vehicles (s. 138)

- The Minister may declare, in writing, that a specified provision (1) of these regulations does not apply to any of these
 - a specified person; (a)

As at 24 Oct 2016 Version 00-j0-01 page 281 Part 14 Minister's declarations and CEO's exemptions

Division 2 Minister's declarations

r. 458

- (b) all persons of a specified kind;
- (c) a specified vehicle;
- (d) all vehicles of a specified kind.
- (2) The Minister may make a declaration only if satisfied that
 - (a) compliance with the provision would prevent the vehicle from operating in the way in which, or for the purpose for which, the vehicle was built or modified; or
 - (b) the vehicle is an experimental vehicle, a prototype, or another vehicle, that could not reasonably be expected to comply with the provision; or
 - (c) before the provision commenced
 - (i) the vehicle was licensed, or otherwise authorised, by the CEO or a corresponding authority, to be driven or towed on a road; and
 - (ii) was not required to comply with a similar provision before that commencement.
- (3) When deciding whether to make a declaration, the Minister must take into account the likelihood and significance of any adverse effect on safety or the environment if the declaration were made.

458. Variation of a declaration

- (1) The Minister may vary a declaration only if satisfied that
 - (a) since the declaration was made, a change has happened in relation to something the Minister considered in deciding to make the declaration; and
 - (b) the declaration would have been made as it is proposed to be varied if the change had happened before the declaration was made.
- (2) In deciding whether to vary a declaration, the Minister must take into account the likelihood and significance of any adverse effect on safety or the environment if the variation were made.

page 282 Version 00-j0-01 As at 24 Oct 2016

Minister's declarations and CEO's exemptions
CEO's exemptions from regulations about standards or other requirements in respect of vehicles

Part 14 Division 3

r. 459

459. Revocation of declaration

The Minister may revoke a declaration only if —

- (a) since the declaration was made, a change has happened in relation to something the Minister considered in deciding to make the declaration; and
- (b) the declaration would not have been made if the change had happened before the declaration was made.

Division 3 — CEO's exemptions from regulations about standards or other requirements in respect of vehicles

460. Term used: vehicle standard regulation

In this Division —

vehicle standard regulation —

- (a) in relation to an agricultural implement, means a regulation in Part 13 Division 2 other than regulation 434 or 435;
- (b) otherwise, means a regulation made under section 132(2)(b).

461. Instigating action as to CEO exemptions

- (1) A CEO exemption may be granted on the volition of the CEO or on an application.
- (2) A CEO exemption may be varied or cancelled
 - (a) on the volition of the CEO
 - (i) in urgent circumstances, under regulation 465; or
 - (ii) other than in urgent circumstances, under regulation 466;

or

(b) on the application of a person to whom the exemption applies or a person who has sufficient interest in the vehicle to which the exemption applies.

As at 24 Oct 2016 Version 00-j0-01 page 283

Part 14 Minister's declarations and CEO's exemptions

Division 3 CEO's exemptions from regulations about standards or other

requirements in respect of vehicles

r. 462

462. CEO's exemptions from specified provisions of vehicle standard regulations

- (1) The CEO may grant an exemption from a specified provision of a vehicle standard regulation in respect of any of these
 - a specified person having an interest in a specified vehicle or vehicles of a specified kind;
 - all persons having a specified interest in a specified (b) vehicle or vehicles of a specified kind;
 - (c) a specified vehicle;
 - (d) all vehicles of a specified kind.
- (2) The CEO may grant an exemption from a provision of a vehicle standard regulation in respect of a vehicle only if satisfied that —
 - (a) compliance with the provision would prevent the vehicle from operating in the way in which, or for the purpose for which, the vehicle was built or modified; or
 - (b) the vehicle is an experimental vehicle, a prototype, or another vehicle, that could not reasonably be expected to comply with the provision; or
 - before the provision commenced (c)
 - the vehicle was licensed, or otherwise authorised, by the CEO or a corresponding authority, to be driven or towed on a road; and
 - (ii) was not required to comply with a similar provision before that commencement;

or

- the vehicle has been constructed, equipped or adapted so (d) as to enable it to be driven by a person with a physical disability who cannot safely drive a vehicle that has not been so constructed, equipped or adapted; or
- it would be unreasonable to require the vehicle to (e) comply with the provision.

Version 00-j0-01 As at 24 Oct 2016 page 284

- (3) When deciding whether to grant a CEO exemption, the CEO must take into account the likelihood and significance of any adverse effect on safety or the environment if the exemption were granted.
- (4) In deciding whether to grant a CEO exemption on the basis that it would be unreasonable for a vehicle to comply with a provision, the CEO must take into account all of these things
 - (a) the use or proposed use of the vehicle or combination of which the vehicle is a part;
 - (b) the nature of the exemption;
 - (c) whether or not the vehicle or combination of which the vehicle is a part can be operated safely despite not complying with the provision;
 - (d) the public interest in the vehicle or combination of which the vehicle is a part not complying with the provision.

463. Variation of a CEO exemption

- (1) The CEO may vary a CEO exemption only if satisfied
 - (a) that
 - (i) since the exemption was granted, a change has happened in relation to something the CEO considered in deciding to grant the exemption; and
 - (ii) the exemption would have been granted as it is proposed to be varied if the change had happened before the exemption was given;

or

(b) that the application for the exemption was false or misleading in a material respect but the circumstances do not require its cancellation.

As at 24 Oct 2016 Version 00-j0-01 page 285

Part 14 Minister's declarations and CEO's exemptions

Division 3 CEO's exemptions from regulations about standards or other

requirements in respect of vehicles

r. 464

(2)In deciding whether to vary a CEO exemption, the CEO must take into account the likelihood and significance of any adverse effect on safety or the environment if the variation were made.

464. **Cancellation of CEO exemptions**

The CEO may cancel a CEO exemption only if —

- since the exemption was granted (a)
 - a change has happened in relation to something the CEO considered in deciding to grant the exemption; and
 - (ii) the exemption would not have been granted if the change had happened before the exemption was given;

or

the application for the exemption was false or (b) misleading in a material respect.

Variation or cancellation of CEO exemption in urgent 465. circumstances

The CEO must vary or cancel a CEO exemption if satisfied that —

- (a) the CEO could vary the exemption under regulation 463(1) or cancel the exemption under regulation 464; and
- it is necessary to vary or cancel the exemption (b) immediately to avoid, eliminate or minimise the risk of personal injury or death, property damage or harm to the environment.

466. Variation or cancellation of CEO exemption other than in urgent circumstances

The CEO may vary or cancel a CEO exemption if satisfied (1) that —

page 286 Version 00-j0-01 As at 24 Oct 2016

r. 467

- (a) the CEO could vary the exemption under regulation 463(1) or cancel the exemption under regulation 464; but
- (b) it is not necessary to vary or cancel the exemption immediately to avoid, eliminate or minimise the risk of personal injury or death, property damage or harm to the environment.
- (2) If the CEO exemption had been granted or varied previously on an application the CEO must, before taking action under subregulation (1)
 - (a) inform each person to whom the exemption applies in writing
 - (i) of the proposed variation or cancellation; and
 - (ii) of the reasons for the proposed variation or cancellation; and
 - (iii) that the person may, within a stated time of at least 28 days after the notice is given to the person, provide written submissions as to why the exemption should not be varied or cancelled as proposed by the CEO (the *proposed action*);

and

(b) consider the submissions provided.

Division 4 — General provisions about Ministerial declarations and CEO exemptions

467. Applications

- (1) An application must be in a form approved by the CEO and given to the CEO.
- (2) An application for the grant, variation or cancellation of a CEO exemption must be accompanied by the fee, if any, that is applicable under regulation 468.

As at 24 Oct 2016 Version 00-j0-01 page 287

Part 14 Minister's declarations and CEO's exemptions

Division 4 General provisions about Ministerial declarations and CEO

exemptions

r. 468

- (3)The Minister may, by written notice, require an applicant for the making, variation or revocation of a declaration to give the Minister additional information necessary to decide the application.
- The CEO may, by written notice, require an applicant for the (4) grant, variation or cancellation of a CEO exemption to give the CEO additional information necessary to decide the application.

468. Fees for applications

- (1) The fee payable for an application for the grant, variation or cancellation of a CEO exemption is \$51.25.
- (2) The CEO may reduce, waive or refund the fee payable under subregulation (1) if it would, in the opinion of the CEO, be unreasonable for the applicant to pay the fee taking into account
 - the circumstance of the applicant; and (a)
 - (b) the use or proposed use of the vehicle; and
 - (c) the nature of the exemption; and
 - the extent to which the CEO has or will examine or (d) assess the vehicle or application.

[Regulation 468 amended in Gazette 14 Jun 2016 p. 2000.]

469. Conditions on declarations, CEO exemptions

- (1) The Minister may impose conditions on a declaration or a varied declaration.
- (2) The CEO may impose conditions on a CEO exemption or a varied CEO exemption.
- (3) A person to whom a declaration or CEO exemption applies, or who is in charge of a vehicle to which a declaration or CEO exemption applies, must not contravene a condition imposed on the declaration or CEO exemption.

Penalty for an offence under this subregulation: a fine of 16 PU.

As at 24 Oct 2016 page 288 Version 00-j0-01

470. **Notification of Minister's decisions**

(1) In this regulation —

affected person —

- in the case of a decision made on an application means
 - each applicant; and (i)
 - each other person to whom, in the opinion of the Minister, the decision applies;

and

- in the case of a decision made on the Minister's volition (b) means each person, in the Minister's opinion, to whom the decision applies.
- (2) As soon as practicable after making a decision under Division 2 or regulation 469(1), the Minister must give each affected person notice in writing of the decision.
- (3) For the purposes of subregulation (2), notice in writing may be given —
 - (a) individually to each affected person; or
 - by publication in the Gazette; or (b)
 - by other means that, in the Minister's opinion, is (c) sufficient to notify persons to whom the decision applies.

471. Notification and reconsideration of CEO exemption decisions

Part 15 provides for the notification and reconsideration of the CEO's decisions made under Division 3 and regulation 469(2).

472. When decisions take effect

(1) A decision of the Minister under Division 2 or regulation 469(1) takes effect —

page 289 As at 24 Oct 2016 Version 00-j0-01

Part 14 Minister's declarations and CEO's exemptions

Division 4 General provisions about Ministerial declarations and CEO exemptions

r. 473

- (a) when notice is given under regulation 470(2) of the decision; or
- (b) if the notice specifies that the decision takes effect at a later time at the later time.
- (2) A decision of the CEO under Division 3 or regulation 469(2) takes effect
 - (a) when written notice is given under regulation 479(2) of the decision; or
 - (b) if the notice specifies that the decision takes effect at a later time at the later time.

473. Duration of declaration, CEO exemption

A declaration or CEO exemption has effect for the specified period.

474. Effect of declaration, CEO exemption

- (1) A declaration, including a varied declaration, has effect according to its tenor.
- (2) A CEO exemption, including a varied CEO exemption, has effect according to its tenor.

475. Evidence of declarations, CEO exemption

- (1) The CEO must issue a document setting out the terms of a declaration made, or CEO exemption granted, on an application.
- (2) If a declaration made, or CEO exemption granted, on application is varied, the CEO must issue a replacement document setting out the new terms of the declaration or exemption.
- (3) If the CEO is satisfied that a document has been defaced, destroyed, lost or stolen, the CEO must provide, on payment of a fee of \$25, a replacement document to the person to whom the document was issued.

page 290 Version 00-j0-01 As at 24 Oct 2016

Minister's declarations and CEO's exemptions General provisions about Ministerial declarations and CEO exemptions

Part 14 **Division 4**

r. 476

476. Driver to produce declaration, CEO exemption document to police officers

A person driving a vehicle in respect of which a document has been issued under regulation 475 must, if required to do so by a police officer, produce the document for inspection.

Penalty: a fine of 16 PU.

Modified penalty: 4 PU.

477. **Return of documents**

- The CEO may, by written notice, require a person issued with a (1) document under regulation 475 in respect of a declaration that is varied or revoked or a CEO exemption that is varied or cancelled to return the document to the CEO within a time stated in the notice which must be at least 7 days after the notice is given.
- A person must comply with a requirement in a notice under (2) subregulation (1).

Penalty for an offence under this subregulation: a fine of 16 PU.

As at 24 Oct 2016 page 291 Version 00-j0-01

Part 15 Notification and reconsideration of reviewable decisions

Division 1 Reviewable decisions other than improvement notice

reviewable decisions

r. 478

Part 15 — Notification and reconsideration of reviewable decisions

Division 1 — Reviewable decisions other than improvement notice reviewable decisions

478. Terms used

In this Division —

CEO exemption reviewable decision means a decision —

- (a) under Part 14 Division 3 to grant, vary or cancel a CEO exemption or to refuse to do any of those things; or
- (b) under regulation 469(2) to impose, or refuse to impose, a condition on a CEO exemption or a varied CEO exemption;

decision maker —

- (a) in the case of a CEO exemption reviewable decision, means the CEO; and
- (b) in the case of an MDL reviewable decision, means the Commissioner of Main Roads; and
- (c) in the case of a vehicle licensing reviewable decision, means the CEO;

MDL reviewable decision means a decision —

- (a) under Part 4 Division 2 of the Act to modify or refuse to modify a mass or dimension requirement; or
- (b) under Part 4 Division 2 of the Act to vary, suspend or cancel a modified mass or dimension requirement or to refuse to do any of those things; or
- (c) to specify or to refuse to specify in an order or permit, as defined in section 32, a matter in relation to a modified mass or dimension requirement; or
- (d) under Part 4 Division 3 of the Act to give, vary, suspend or cancel an access approval or to refuse to do any of those things; or

page 292 Version 00-j0-01 As at 24 Oct 2016

- to specify or to refuse to specify in an order or permit, as (e) defined in section 38, a matter in relation to an access approval; or
- (f) to accredit, or to refuse to accredit, a person under Part 4 Division 4 of the Act: or
- under Part 4 Division 4 of the Act, to vary, suspend or (g) cancel an accreditation, to impose a requirement in relation to an accreditation or to refuse to do any of those things; or
- under regulation 188 to exempt a vehicle or its load or a (h) vehicle and its load from the application of a mass, dimension or loading requirement in an emergency area, to impose a condition on an exemption or to refuse to do any of those things;

reviewable decision means —

- a CEO exemption reviewable decision; or (a)
- an MDL reviewable decision; or (b)
- (c) a vehicle licensing reviewable decision;

vehicle licensing reviewable decision means a decision under Part 2 of the Act to grant, renew, transfer, vary, cancel or suspend a licence, or to refuse to do any of those things.

479. Notification of reviewable decisions

In this regulation — (1)

affected person —

- in the case of a reviewable decision made on an application, means
 - each applicant; and (i)
 - each other person to whom, in the opinion of the (ii) decision maker, the decision applies;

and

As at 24 Oct 2016 Version 00-j0-01 page 293 Part 15 Division 1 Notification and reconsideration of reviewable decisions Reviewable decisions other than improvement notice

reviewable decisions

r. 479

- (b) in the case of a reviewable decision made on the volition of the decision maker to vary or cancel a decision previously made on application, means
 - (i) each applicant for the previous decision; and
 - (ii) each other person to whom, in the opinion of the decision maker, the decision applies;

and

- (c) in the case of any other reviewable decision made on the volition of the decision maker, means each person, in the opinion of the decision maker, to whom the decision applies.
- (2) As soon as practicable after making a reviewable decision, the decision maker must give notice in writing to each affected person
 - (a) of the decision; and
 - setting out the reasons for the reviewable decision if the decision differs from that sought by an affected person;
 and
 - (c) informing the person that
 - (i) under regulation 483, an affected person may request the decision maker to reconsider the reviewable decision; and
 - (ii) under the *Road Traffic (Administration)*Regulations 2014 Part 9, the person may apply to the State Administrative Tribunal for a review of the reviewable decision or the decision made on reconsidering the reviewable decision under regulation 483.
- (3) For the purposes of subregulation (2), notice in writing may be given
 - (a) individually to each affected person; or
 - (b) by publication in the *Gazette*; or

page 294 Version 00-j0-01 As at 24 Oct 2016

by other means that, in the opinion of the decision (c) maker, is sufficient to notify persons to whom the decision applies.

480. **Reconsideration of reviewable decisions**

- A person affected by a reviewable decision may request the (1) decision maker in writing to reconsider the decision.
- The request must be made within (2)
 - 28 days after notice of the decision is given under regulation 479(2); or
 - (b) a longer period that is allowed by the decision maker.
- (3) A request for reconsideration must state the decision that the affected person wants the decision maker to make after reconsideration of the reviewable decision and outline why the decision maker should make that decision.
- (4) Within 28 days after receiving the request, the decision maker must reconsider the reviewable decision and —
 - (a) confirm the decision; or
 - (b) amend the decision; or
 - set aside the decision and substitute a new decision. (c)
- (5) The decision maker must, in writing, inform the person who made the request
 - of the result of the reconsideration; and (a)
 - if the decision maker does not make the decision sought (b) by the person
 - of the reasons for the decision made on reconsidering the reviewable decision; and
 - that the person may apply to the State (ii) Administrative Tribunal for a review of the decision made on reconsidering the reviewable decision.

As at 24 Oct 2016 Version 00-j0-01 page 295

Part 15 Notification and reconsideration of reviewable decisions

Division 2 Improvement notices and notices of amendments to

improvement notices

r. 481

Division 2 — Improvement notices and notices of amendments to improvement notices

481. Terms used

In this Division —

consulting officer has the meaning given in section 78(4); *improvement notice* has the meaning given in section 77; *improvement notice reviewable decision* means a decision —

- (a) under section 78(1) or (2) to give an improvement notice; or
- (b) under section 81(1) or (2) to amend an improvement notice.

482. Content of improvement notices, notices of amendment of improvement notices

- (1) In addition to the matters set out in section 79, an improvement notice must
 - (a) state whether or not a discussion with a consulting officer took place under section 78(3); and
 - (b) if a discussion with a consulting officer did not take place, specify if, and what, attempts were made to contact a consulting officer; and
 - (c) state that the improvement notice may be cancelled under section 82(1) or (2); and
 - (d) advise the person to be given the notice that
 - (i) under regulation 483, the person may request a consulting officer to reconsider the improvement notice reviewable decision; and
 - (ii) under the *Road Traffic (Administration)*Regulations 2014 Part 9, the person may apply to the State Administrative Tribunal for a review of the improvement notice reviewable decision or

page 296 Version 00-j0-01 As at 24 Oct 2016

r. 483

the decision made on reconsidering the reviewable decision under regulation 483.

- (2) In addition to the matters set out in section 81(5), notice of an amendment of an improvement notice must inform the person to be given the notice that
 - (a) under regulation 483, the person may request a consulting officer to reconsider the improvement notice reviewable decision; and
 - (b) under the *Road Traffic (Administration)*Regulations 2014 Part 9, the person may apply to the State Administrative Tribunal for a review of the improvement notice reviewable decision or the decision made on reconsidering the reviewable decision under regulation 483.

483. Reconsideration of improvement notice reviewable decisions

- (1) A person affected by an improvement notice reviewable decision may request a consulting officer in writing to reconsider the decision.
- (2) The request must be made within
 - (a) 28 days after receipt of the notice under section 78 or 81; or
 - (b) a longer period that is allowed by a consulting officer.
- (3) A request for reconsideration must state the decision that the affected person wants the consulting officer to make after reconsideration of the improvement notice reviewable decision and outline why the consulting officer should make that decision.
- (4) Within 28 days after receiving the request, a consulting officer must reconsider the improvement notice reviewable decision and
 - (a) confirm the decision; or
 - (b) amend the decision; or

As at 24 Oct 2016 Version 00-j0-01 page 297

Part 15 Notification and reconsideration of reviewable decisions

Division 2 Improvement notices and notices of amendments to improvement notices

r. 483

- (c) set aside the decision and substitute a new decision.
- (5) The consulting officer must, in writing, inform the affected person
 - (a) of the result of the reconsideration; and
 - (b) if the consulting officer does not make the decision sought by the person
 - (i) of the reasons for the decision made on reconsidering the improvement notice reviewable decision; and
 - (ii) that the person may apply to the State
 Administrative Tribunal for a review of the
 decision made on reconsidering the improvement
 notice reviewable decision.

r. 484

Part 16 — Transitional provisions relating to *Road Traffic (Vehicles) Regulations 2014*

484. Term used: commencement day

In this Part —

commencement day means the day fixed under the *Road Traffic* (Administration) Act 2008 section 2(b).

485. Application for permits for unlicensed vehicles

An application that was made under the *Road Traffic* (*Licensing*) *Regulations 1975* regulation 11(2) before commencement day but not decided before commencement day must, on and from commencement day, be taken to be an application made under regulation 44(1) of these regulations.

486. Permit documents

A permit document issued under the *Road Traffic (Licensing) Regulations 1975* regulation 11(4) that was in effect immediately before commencement day must, on and from commencement day, be taken to be a permit document issued under regulation 45 of these regulations.

487. Authorisations to carry goods other than stock

An authorisation under the *Road Traffic (Charges and Fees) Regulations 2006* regulation 14(3) that was in effect immediately before commencement day must, on and from commencement day, be taken to be an authorisation under regulation 79(3) of these regulations.

488. Number plate non-reflective film, cover

A transparent film or cover approved for the purposes of the *Road Traffic (Licensing) Regulations 1975* regulation 25AA(11)(a) must, on and from commencement day, be taken to be a transparent film or cover approved for the purposes of regulation 120(11)(a) of these regulations.

As at 24 Oct 2016 Version 00-j0-01 page 299

Transitional provisions relating to Road Traffic (Vehicles) Regulations 2014

r. 491

[489, 490. Deleted in Gazette 24 Jun 2016 p. 2343.]

491. Written-off vehicles

- (1) A written-off vehicle notice as defined in the *Road Traffic* (Written-Off Vehicle Register) Regulations 2003 regulation 2 that was in effect immediately before commencement day must, on and from commencement day, be taken to be a written-off vehicle notice as mentioned in regulation 152(2)(a) of these regulations.
- A written-off warning label as defined in the *Road Traffic* (2) (Written-Off Vehicle Register) Regulations 2003 regulation 2 that was in effect immediately before commencement day must, on and from commencement day, be taken to be a written-off warning label as mentioned in regulation 152(2)(b)(i) of these regulations.
- (3) The Written-Off Vehicle Register under the *Road Traffic* (Written-Off Vehicle Register) Regulations 2003 regulation 13 that was in effect immediately before commencement day must, on and from commencement day, be taken to be the WOVR for these regulations.

492. RAV notices or RAV permits to have effect as orders or permits by which mass or dimension requirements modified

- A class 1 notice under the *Road Traffic (Vehicle Standards)* (1) Regulations 2002 that was in effect immediately before commencement day must, on and from commencement day, be taken to be an order mentioned in section 34(1)(a) by which a mass or dimension requirement is modified.
- A class 3 notice under the *Road Traffic (Vehicle Standards)* (2) Regulations 2002 that was in effect immediately before commencement day must, on and from commencement day, be taken to be an order mentioned in section 34(1)(a) by which a mass or dimension requirement is modified.
- Subreglation (2) is subject to section 149. (3)

As at 24 Oct 2016 page 300 Version 00-j0-01

- (4) A class 1 permit under the *Road Traffic (Vehicle Standards)*Regulations 2002 that was in effect immediately before commencement day must, on and from commencement day, be taken to be a permit mentioned in section 34(1)(b) by which a mass or dimension requirement is modified.
- (5) A class 3 permit under the *Road Traffic (Vehicle Standards)*Regulations 2002 that was in effect immediately before commencement day must, on and from commencement day, be taken to be a permit mentioned in section 34(1)(b) by which a mass or dimension requirement is modified.

493. Class 2 notices or permits to have effect as orders or permits by which access approvals given

- (1) A class 2 notice under the *Road Traffic (Vehicle Standards)*Regulations 2002 that was in effect immediately before commencement day must, on and from commencement day, be taken to be an order mentioned in section 41(1)(a) by which an access approval is given.
- (2) A class 2 permit under the *Road Traffic (Vehicle Standards)*Regulations 2002 that was in effect immediately before commencement day must, on and from commencement day, be taken to be a permit mentioned in section 41(1)(b) by which an access approval is given.

494. Accreditation

A person who, immediately before commencement day, holds an accreditation certificate under the *Road Traffic (Vehicle Standards) Regulations 2002* regulation 23 must, on and from commencement day, be taken to be accredited for the purposes of sections 33(4) and 40(2), on the same terms and conditions that applied to the person's accreditation certificate immediately before commencement day.

As at 24 Oct 2016 Version 00-j0-01 page 301

r. 495

495. Emergency vehicles, transport enforcement vehicles

- (1) A declaration under the *Road Traffic (Vehicle Standards)*Regulations 2002 Glossary clause 1(3)(a) that is in effect immediately before commencement day must, on and from commencement day, be taken to be a declaration under regulation 227(a).
- (2) A declaration under the *Road Traffic (Vehicle Standards) Regulations 2002* Glossary clause 1(3)(b) that is in effect immediately before commencement day must, on and from commencement day, be taken to be a declaration under regulation 227(b).

496. Tow truck crane certificates

A certificate under the *Road Traffic (Tow Truck)* Regulations 1975 regulation 8(4) that was in effect immediately before commencement day must, on and from commencement day, be taken to be a certificate under regulation 412(4) of these regulations.

497. Gate to gate towing

An approval under the *Road Traffic (Towed Agricultural Implements) Regulations 1995* regulation 31(1)(a) that was in effect immediately before commencement day must, on and from commencement day, be taken to be an approval under regulation 425(3)(a) of these regulations.

498. Approval to use oversize agricultural combinations on metropolitan roads

An approval under the *Road Traffic (Towed Agricultural Implements) Regulations 1995* regulation 19(2) that was in effect immediately before commencement day must, on and from commencement day, be taken to be an approval under regulation 448(2) of these regulations.

page 302 Version 00-j0-01 As at 24 Oct 2016

499. Permissions to move excessively high agricultural combinations

A written permission under the *Road Traffic (Towed Agricultural Implements) Regulations 1995* regulation 27(1) that was in effect immediately before commencement day must, on and from commencement day, be taken to be a written permission under regulation 452(1) of these regulations.

500. Permits to move excessively wide or long agricultural combinations

A permit under the *Road Traffic (Towed Agricultural Implements) Regulations 1995* regulation 28 that was in effect immediately before commencement day must, on and from commencement day, be taken to be a permit under regulation 453 of these regulations.

501. Permits to move agricultural combinations

A permit under the *Road Traffic (Towed Agricultural Implements) Regulations 1995* regulation 29B that was in effect immediately before commencement day must, on and from commencement day, be taken to be a permit under regulation 454 of these regulations.

502. Agricultural implement exemptions

- (1) In this regulation
 - AI exemption means an exemption under the Road Traffic (Towed Agricultural Implements) Regulations 1995 regulation 29A as that regulation was in effect immediately before commencement day.
- (2) An AI exemption, exempting an agricultural implement from the operation of any provision of the *Road Traffic (Towed Agricultural Implements) Regulations 1995* (the *former provision*), that was in effect immediately before commencement day must, on and from commencement day, be taken to be an exemption granted by the CEO under

As at 24 Oct 2016 Version 00-j0-01 page 303

Extract from www.slp.wa.gov.au, see that website for further information

r. 503

regulation 462(1) of these regulations exempting the agricultural implement from the provision of Part 13 Division 2 (other than regulation 434 or 435) of these regulations that corresponds to the former provision, on the same conditions as the AI exemption.

(3) An application for an AI exemption that was made before commencement day but not decided before commencement day must, on and from commencement day, be taken to be an application made under regulation 467 of these regulations.

503. SAT reviews of certain vehicle licensing decisions

(1) In this regulation —

former section 25(1) means the Road Traffic Act 1974 section 25(1) as it was in effect immediately before commencement day.

- (2) Without affecting the *Interpretation Act 1984* section 37(1)
 - (a) any right under former section 25(1) to apply to the State Administrative Tribunal for a review is not affected by the repeal of former section 25(1) by the *Road Traffic Legislation Amendment Act 2012* section 8; and
 - (b) any review that had started, but was not finalised, before commencement day must be dealt with as if former section 25(1) were still in operation.
- (3) A vehicle licence that is granted, renewed, transferred or varied as a result of the review must be taken to be a vehicle licence under the *Road Traffic (Vehicles) Act 2012* applying in accordance with the grant, renewal, transfer or variation.
- (4) If, on the review, the cancellation or suspension of a vehicle licence is set aside, the licence must be taken to be a vehicle licence under the *Road Traffic (Vehicles) Act 2012* applying in accordance with the decision to set aside the cancellation or suspension.

page 304 Version 00-j0-01 As at 24 Oct 2016

504. Ministerial exemptions

(1) In this regulation —

> *Ministerial exemption* has the meaning that it had in the *Road* Traffic (Vehicle Standards) Regulations 2002 Glossary immediately before commencement day.

- A Ministerial exemption, declaring that a provision of the *Road* (2) Traffic (Vehicle Standards) Regulations 2002 or the Road *Traffic (Vehicle Standards) Rules 2002 (the former provision)* does not apply to a person or vehicle, that was in effect immediately before commencement day must, on and from commencement day, be taken to be a declaration of the Minister under regulation 457(1) of these regulations exempting the person or vehicle from the provision of the Road Traffic (Vehicles) Act 2012 or of these regulations that corresponds to the former provision, on the same conditions as the Ministerial exemption.
- (3) An application for a Ministerial exemption that was made before commencement day but not decided before commencement day must, on and from commencement day, be taken to be an application made under regulation 467 of these regulations.

505. **Departmental exemptions**

(1) In this regulation —

> departmental exemption has the meaning that it had in the Road Traffic (Vehicle Standards) Regulations 2002 Glossary immediately before commencement day.

(2) A departmental exemption, exempting a person or vehicle from a provision of a regulation made under the *Road Traffic* Act 1974 section 111(2)(d) (the former provision), that was in effect before commencement day must, on and from commencement day, be taken to be an exemption granted by the CEO under regulation 462(1) of these regulations exempting the person or vehicle from the provision of the Road Traffic (Vehicles) Act 2012 or of these regulations that corresponds to

As at 24 Oct 2016 Version 00-j0-01 page 305

r. 506

- the former provision, on the same conditions as the departmental exemption.
- (3) An application for a departmental exemption that was made before commencement day but not decided before commencement day must, on and from commencement day, be taken to be an application made under regulation 467 of these regulations.

506. Magistrates Court reviews of reconsidered decisions about departmental exemptions

(1) In this regulation —

former regulation 60 means the Road Traffic (Vehicle Standards) Regulations 2002 regulation 60 as it was in effect immediately before commencement day.

- (2) Without affecting the *Interpretation Act 1984* section 37(1)
 - (a) any right under former regulation 60 to apply to the Magistrates Court for a review of a decision reconsidered by the Director General under the *Road Traffic (Vehicle Standards) Regulations 2002* regulation 59 is not affected by the repeal of those regulations by the *Road Traffic (Repeals and Amendment) Regulations 2014* regulation 3; and
 - (b) any review that had started, but was not finalised, before commencement day must be dealt with as if former regulation 60 were still in operation.
- (3) If, on the review, the Magistrates Court decides to grant or amend an exemption from a provision of a regulation made under the *Road Traffic Act 1974* section 111(2)(d) as it was in effect before commencement day (the *former provision*), the exemption must be taken to be an exemption from the provision of the *Road Traffic (Vehicles) Act 2012* or of these regulations that corresponds to the former provision.

page 306 Version 00-j0-01 As at 24 Oct 2016

507. Certain vehicle standards approvals

- (1) A colour for a flashing light approved for the purposes of the *Road Traffic (Vehicle Standards) Regulations 2002* regulation 5(1)(g)(iii) must, on and from commencement day, be taken to be a colour approved for the purposes of regulation 228(g)(iii) of these regulations.
- (2) A light or reflector approved for the purposes of the *Road Traffic (Vehicle Standards) Rules 2002* rule 112(4)(a) must, on and from commencement day, be taken to be a light or reflector approved for the purposes of regulation 327(3)(a).
- (3) A colour for a flashing light approved for the purposes of the *Road Traffic (Vehicle Standards) Rules 2002* rule 112(4)(b) must, on and from commencement day, be taken to be a colour approved for the purposes of regulation 327(3)(b).
- (4) A vehicle approved for the purposes of paragraph (e) of the definition of *exempt vehicle* in the *Road Traffic (Vehicle Standards) Rules 2002* rule 112(1) must, on and from commencement day, be taken to be a vehicle approved for the purposes of paragraph (e) of the definition of *exempt vehicle* in regulation 327(4).
- (5) A vehicle approved for the purposes of paragraph (f) of the definition of *special use vehicle* in the *Road Traffic (Vehicle Standards) Rules 2002* rule 112(1) must, on and from commencement day, be taken to be a vehicle approved for the purposes of paragraph (f) of the definition of *special use vehicle* in regulation 327(4).

As at 24 Oct 2016 Version 00-j0-01 page 307

Notes

This is a compilation of the Road Traffic (Vehicles) Regulations 2014 and includes the amendments made by the other written laws referred to in the following table.

Compilation table

Citation	Gazettal	Commencement
Road Traffic (Vehicles) Regulations 2014	23 Dec 2014 p. 5103-444	27 Apr 2015 (see r. 2 and <i>Gazette</i> 17 Apr 2015 p. 1371)
Road Traffic (Vehicles) Amendment Regulations (No. 3) 2015 ²	27 May 2015 p. 1865-6	27 May 2015 (see note under r. 1)
Road Traffic (Vehicles) Amendment Regulations (No. 5) 2015 ²	27 May 2015 p. 1867-71	27 May 2015 (see note under r. 1)
Road Traffic (Vehicles) Amendment Regulations (No. 4) 2015	12 Jun 2015 p. 2036-40	r. 1 and 2: 12 Jun 2015 (see r. 2(a)); Regulations other than r. 1 and 2: 1 Jul 2015 (see r. 2(b))
Transport Regulations Amendment (Fees and Charges) Regulations 2016 Pt. 4 ³	27 May 2016 p. 1549-54	27 May 2016 (see r. 2(a))
Transport Regulations Amendment (Fees and Charges) Regulations (No. 2) 2016 Pt. 6	14 Jun 2016 p. 1987-2003	1 Jul 2016 (see r. 2(b))
Road Traffic Regulations Amendment Regulations 2016 Pt. 3	24 Jun 2016 p. 2342-3	1 Jul 2016 (see r. 2(b))
Road Traffic (Vehicles) Amendment Regulations (No. 3) 2016	20 Sep 2016 p. 3982-3	r. 1 and 2: 20 Sep 2016 (see r. 2(a)); r. 3 and 4: 21 Sep 2016 (see. r. 2(b)); r. 5: 24 Oct 2016 (see r. 2(c))

The Road Traffic (Vehicles) Amendment Regulations (No. 3) 2015 r. 2 and the Road Traffic (Vehicles) Amendment Regulations (No. 5) 2015 r. 2 reads as follows:

2. Specified day

For the purposes of section 18 of the Act, the specified day in relation to these regulations is 1 July 2015.

As at 24 Oct 2016 page 308 Version 00-j0-01

The *Transport Regulations Amendment (Fees and Charges) Regulations 2016* r. 9 reads as follows:

9. Specified day

For the purposes of section 18 of the Act, the specified day in relation to these regulations is 1 July 2016.

[This is a list of terms defined and the provisions where they are defined. The list is not part of the law.]

Defined term	Provision(s)
50 mm kingpin	367
75 mm kingpin	367
90 mm kingpin	367
access approval	202
accredited	212
adopted standard	
ADR	
affected person	470(1), 479(1)
agricultural combination	3
agricultural implement	3
agricultural machine	3
agricultural special purpose vehicle	52(1)
agricultural vehicle	
AI exemption	
air brake	` '
alcohol interlock	
animal drawn vehicle	
application	
approved air suspension system	
approved material	
articulated bus	
articulated vehicle	418(1)
assessor	, ,
Australian Design Rule (ADR)	3
Australian Standard (AS)	
B-double	
bicycle	
brake light	
braking system	, ,
British Standard	
built-up area	
bus	
car	,
car or bus	3
car-type vehicle	
centre	
CEO exemption	
CEO exemption reviewable decision	
certificate of inspection	
character	

class 1 vehicle	190
class 2 vehicle	203(2)
class 3 vehicle	190
clearance light	432(1)
combination	
commencement day	484
compliance plate	3
compliance time	
complying bus	161
connector	366(5)
consulting officer	481
contract of insurance	103
controlled access bus	
converter dolly	3
damaged vehicle	
dangerous goods	
daytime	
dealer	
decision maker	
declaration	
defect notice	
departmental exemption	
derivative of a car	
direction indicator light	
dog trailer	3
drawbar	
emergency brake	226
emergency vehicle	226
emission control system	
engine identification number	3
escort vehicle	
exempt vehicle	327(4)
farm	52(1)
farmer	52(1)
farming business	52(1)
fifth wheel coupling	3
former provision	502(2), 504(2), 505(2), 506(3)
former regulation 60	
former section 25(1)	
front fog light	
gate to gate	
glazing	260(1)
goods vehicle	
goods vehicle derivative	
gross trailer mass (GTM)	3

page 311

ground clearance	178(1)
heavy trailer	12
heavy vehicle	12
heavy vehicle	436
high-beam	3
holder	138
HVNL	
ID prevention state	
identifier	, ,
imitation plate	
improvement notice	
improvement notice reviewable decision	
independent brake	
inspection station	3
insurer	
jinker	
large indivisible item	190
least favoured chamber	
left	
licence	
licence holder	
lighting equipment	
load capacity	
Load Restraint Guide	
loaded mass	
load-sharing suspension system	
low-beam	
luminous transmittance	
Main Roads WA website	
mass rating for charging (MRC)	
MDL reviewable decision	
metropolitan region	
Ministerial exemption	
moped	
motor carrier	
motor cycle	
motor home	
motor tricycle	
motor vehicle	
motorised wheelchair	
mudguard	
name plate	
national standard	
new owner	51(1)
notifiable	146

number	274(1)
obscuring device	120(1)
obscuring device action	120(1)
omnibus	
on a road	
operator	. ,
order	
ordinary plate	
overseas vehicle	
oversize	
peak hours	
permit	
personal details	
personalised plates	
personally imported vehicle	
pig trailer	
pilot vehicle	
plate	
point of articulation	
pole-type trailer	
Police Service employee	
prime mover	
proposed action	
read	
rear fog light	
rear marking plate	
rear overhang	
reflective plate	
region	
renewal period	30(1)
repair	
repairable write-off	3
retractable axle	164(1)
reviewable decision	478
right	
road	
road tank vehicle	
road train	
school bus	
seasonal heavy vehicle licence	
second edition ADR	
section	
semi-trailer	
service brake	
setset	
ou	

Road Traffic (Vehicles) Regulations 2014

Defined terms

single axle	3
special plate	109
special purpose vehicle	3
special use vehicle	327(4)
specified	
spring brake	334(2)
statutory write-off	
stock	
street rod vehicle	
Table	
Technical Guide	
third edition ADR	
total loss	146
tow	
tow coupling overhang	379(1)
tow truck	
towed vehicle	
towing vehicle	
trade plate	
trailer	
trailer derivative	
transparent material	
transport enforcement vehicle	
turntable	
unloaded mass	
used	
vacuum brakes	
vehicle165(1), 167(1), 179(2), 180(1), 181(1), 236	5(1), 238(1)
vehicle examiner	12, 20(1)
vehicle identification number (VIN)	
vehicle licensing reviewable decision	
vehicle standard regulation	
wrecker	
written-off	
written-off vehicle notice	
Written-Off Vehicle Register (WOVR)	
yellow	